

UNIVERSITY OF CAMBRIDGE INTERNATIONAL EXAMINATIONS General Certificate of Education

Advanced Subsidiary Level and Advanced Level

BIOLOGY				970	00/34
CENTRE NUMBER		CANDIDATE NUMBER			
CANDIDATE NAME					

Advanced Practical Skills 2

October/November 2010

2 hours

Candidates answer on the Question Paper.

Additional Materials: As listed in the Confidential Instructions.

READ THESE INSTRUCTIONS FIRST

Write your Centre number, candidate number and name on all the work you hand in.

Write in dark blue or black ink.

You may use a pencil for any diagrams, graphs or rough working.

Do **not** use red ink, staples, paper clips, highlighters, glue or correction fluid.

DO NOT WRITE IN ANY BARCODES.

Answer all questions.

You may lose marks if you do not show your working or if you do not use appropriate units.

At the end of the examination, fasten all your work securely together.

The number of marks is given in brackets [] at the end of each question or part question.

For Exam	iner's Use
1	
2	
Total	



This document consists of 11 printed pages and 1 blank page.

© UCLES 2010

You are reminded that you have only one hour for each question in the practical examination. You should read carefully through the whole of each question and then plan your use of the time to make sure that you finish all of the work that you would like to do.

For Examiner's Use

You will gain marks for recording your results according to the instructions.

- There are molecules on the surface of yeast cells which cause the cells to stick together. When a yeast suspension is placed in a test-tube some of the cells sink slowly to the bottom.
 - (a) (i) Show clearly **on Fig. 1.1** what you would expect the contents of the test-tube to look like after 10 minutes. You will gain marks for clear labels.

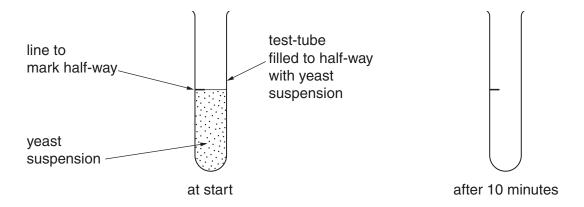


Fig. 1.1

[2]

You are required to investigate the effect of the independent variable, pH, on the sedimentation of a yeast cell suspension over a period of 10 minutes.

i)	State the time intervals you will use and what you will use the graph paper scale to measure.
	[2]

You are provided with

For Examiner's Use

labelled	contents	hazard	volume /cm³
рНЗ	buffer solution	irritant	30
pH4	buffer solution	irritant	30
pH5	buffer solution	irritant	30
рН6	buffer solution	irritant	30
Y	yeast suspension	none	60
С	calcium chloride solution	irritant	15

Proceed as follows:

- 1. Label one test-tube for each pH.
- 2. Use the marker provided to mark a line half-way along the length of each test-tube as shown in Fig. 1.1.

You will need to put 1 cm³ of **C** in each test-tube and then an equal volume of **Y** and each buffer solution so that the mixture will fill the test-tube to the half-way mark as shown in Fig. 1.2.

For Examiner's Use

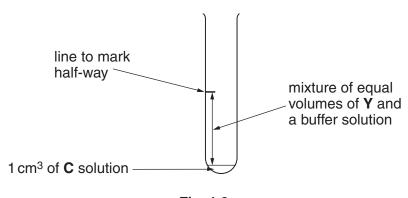


Fig. 1.2

(iii) Use the test-tube labelled **T** and the other apparatus provided and decide on the volume of **Y** and the volume of each buffer solution to use.

Describe all the steps you used to work out the volumes.	
	[1]
State the volume of Y and the volume of each buffer solution to use.	
volume of Y	
volume of each buffer solution	[1]

- 3. Put the volume of buffer solution labelled **pH3**, stated in (iii), into the test-tube labelled **pH3**.
- 4. Put 1 cm³ of **C** to the same test-tube.
- 5. Repeat steps 3 and 4 with each of the other buffer solutions **pH4**, **pH5** and **pH6**.
- 6. Stir the yeast suspension **Y** with a glass rod.
- 7. Put the volume of **Y**, stated in (iii), into each test-tube to make the total volume up to the half-way mark.
- 8. Put a bung or cork into the test-tube and invert the test-tube twice to mix well. Repeat with each test-tube.
- Immediately start timing. At your selected times, record your observations.
 You may need to lift each test-tube to eye level to take each reading. Take care not to disturb the contents of the test-tube.

For

(iv) Prepare the space below and record your observations.

	E
	[5]
	[0]
Use your results to state the effect of pH on the yeast suspension.	
Use your results to state the effect of pH on the yeast suspension.	
Use your results to state the effect of pH on the yeast suspension.	
	[1]
Identify one significant source of error in this experiment.	[1]
Identify one significant source of error in this experiment.	[1]
Identify one significant source of error in this experiment.	[1]
Identify one significant source of error in this experiment.	[1]

(viii)	Suggest how you could make this investigation
	as accurate as possible,
	as reliable as possible.
	[3]

A yeast cell suspension can be used to produce ethanol for use as a fuel. The yeast cells are allowed to sediment out at the end of the process so that they can be reused. It has been found that calcium chloride affects the rate of sedimentation.

Table 1.1 shows the effect of adding calcium chloride to a yeast suspension.

calcium chloride concentration /mmol	sedimentation time /min
0.00	85
0.25	140
0.40	69
0.50	50
0.75	12
1.00	12

Table 1.1

© UCLES 2010 9700/34/O/N/10

For Examiner's Use (b) (i) Plot a graph of the data shown in Table 1.1.

For Examiner's Use

		_	$\overline{}$	$\overline{}$	$\overline{}$		$\overline{}$	_	_	_		_	_	_	_		_	_		_			$\overline{}$	_		\neg	$\overline{}$		\neg	\neg	$\overline{}$			\neg	$\overline{}$	\Box		_
	\perp		\perp	_	\perp	Ш	_	\perp	\perp	\perp	ш	\perp	\perp	\perp	\perp		\perp		\perp	_	\perp	ш	\perp		Ш	_	\perp	Ш	_	_	_	_	\perp	\perp	\perp	ш		
			1 1								ΙI				ı				1 1			H			ш	- 1				- 1		- 1			1	iΙ		
П	\Box		П			П			Т	Т	П	1		Т	П	П	1		П		Т	П	\neg			1	\top	П		7	-1	1	\top	Т	Т	一		
\vdash	+	+	+	+	+	Н	\rightarrow	+	+	+	Н	\rightarrow	+	+	-	\vdash	+	+	\vdash	+	+	Н	+	+	Н	\rightarrow	+	\vdash	\rightarrow	\dashv	+	+	+	+	+	\vdash	\vdash	_
\vdash	\vdash	+	\sqcup	\perp	+	ш	_	+	+	+	Ш	4	+	+	⊢	Н	4	+	\vdash	+	+	Ш	+	+	ш	4	-	Ш	4	4	_	4	+	+	+	Ш	Ш	\perp
			1 1				- 1				ΙI				ı				1 1			H			1 1	- 1				- 1	- 1	- 1			1	iΙ		
			\Box			П	\neg		\top	\top	П	\neg	\top		Т				П			\Box			П	\neg		П	\neg	7	\neg	\top	\top	т	Т	П	\neg	
\vdash	+	-	\vdash	+	+	-	\rightarrow	+	+	+	\vdash	\rightarrow	+	+	-	\rightarrow	\rightarrow	+	\vdash	+	-	\vdash	-	+	\vdash	\rightarrow	+	\vdash	\rightarrow	\rightarrow	\rightarrow	\rightarrow	+	+	+	\vdash	\rightarrow	_
	ш		\perp		\perp		_				ш	_	_		ш			\perp	ш			ш			ш	_				_	_	_		\perp		ш	ш	
			1 1				- 1				ΙI				ı				1 1			H			1 1	- 1				- 1	- 1	- 1			1	iΙ		
\vdash	\vdash	-	\vdash	-	+	Н	\neg	\top	+	+	Н	\neg	$^{+}$	+	-	\vdash	$^{-}$	-	\vdash	$^{+}$	+	Н	$^{+}$		Н	\neg	\top	\Box	\neg	╛	\neg	\neg	+	+	+	П	\neg	-
\vdash	+	+	+	+	+	-	\rightarrow	+	+	+	Н	\rightarrow	+	+	-	\vdash	+	+	\vdash	+	+	Н	+	+	\vdash	+	+	\vdash	\rightarrow	\rightarrow	\rightarrow	+	+	+	+	\vdash	\rightarrow	_
\Box	ш		\perp								ш			\perp	ш		\perp		ш			ш			ш											ш	ш	
	П	\neg	П		Т		\neg		Т	Т	П	П	Т	Т	П		Т		П	\neg	П	П			П	П	\neg	П	П	П	П	Т	Т	Т	П	П	П	
	\Box		\Box	\neg			\neg	\neg	\top		П		$^{-}$	\top		\Box	\neg	-	\Box	\neg		П			-	\neg	\top		\neg	\neg		\neg	\top	\top		П	\neg	
\vdash	+	+	\vdash	+	+	-	\rightarrow	+	+	+	Н	\rightarrow	+	+	-	\vdash	+	+	\vdash	+	+	\vdash	+	+	\vdash	\rightarrow	+	\vdash	\rightarrow	-	\rightarrow	+	+	+	+	\vdash	\rightarrow	_
																									ш											ப		
	П	\neg	П				\neg		Т	Т	П	П	Т	Т	П		Т			\neg		П			П	П	\neg	П	\neg	П	П	Т	Т	Т	П	П	П	
\vdash	+	-	+	\pm	+	-	\rightarrow	\pm	+	+	Н	\rightarrow	+	+	-	\rightarrow	$^{+}$	+	\vdash	\pm	-	\vdash	\rightarrow	+	\vdash	\rightarrow	+	\vdash	\rightarrow	_	\rightarrow	\rightarrow	+	+	+	\vdash	\dashv	_
ш.	\vdash	-	\vdash	-	-	-	\rightarrow	+	-	+	ш	-	-	+	\vdash	\rightarrow	\rightarrow	-	\vdash	-	-	ш	_	-	\vdash	\rightarrow	-	\vdash	\rightarrow	-	-	-	-	+	\vdash	\vdash	\rightarrow	_
																																				ш		
	П	\neg	П	Т	Т		П	Т	Т	Т	П	П	Т	Т	П		П	Т	П	Т	П	П		Т	П	Т	Т	П	П	П	П	Т	Т	Т	П	П	П	
\vdash	\vdash	+	\vdash	$^{+}$	+	Н	\dashv	$^{+}$	+	+	Н	\rightarrow	+	+	т	\vdash	$^{-}$	+	\vdash	\pm	+	Н	$^{-}$	+	Н	$^{+}$	+	т	\dashv	7	\dashv	$^{+}$	+	$^{+}$	1	\vdash	\dashv	-
\vdash	\vdash	+	\vdash	+	+	Н	\dashv	+	+	+	Н	-	+	+	\vdash	\vdash	+	+	\vdash	+	+	\vdash	+	+	\vdash	+	+	\vdash	\rightarrow	-	-	+	+	+	+	Н	\dashv	+
ш	\sqcup	\perp	\perp	\perp				\perp	\perp	\perp	Ш		\perp	\perp	\perp	Ш	\perp		\sqcup			Ш	\perp		Ш	\perp	\perp				_1	\perp	1	\perp	_	Ш		
		T	ΙT				T	7	T		П	П	Т	1		П	П	T	ιТ	T		ΙT		1	ıΤ	П	1	ıΤ		П	П	Т	Τ.			ıΤ	T	17
\vdash	1	+	\vdash	\rightarrow	-	Н	_	\rightarrow	+	+	Н	_	+	+	1	\vdash	$\overline{}$	+	\vdash	$\overline{}$	+	м	\rightarrow	+	Н	+	+	\vdash	+	7	-	$^{+}$	+	+	1	\vdash	\forall	$\overline{}$
\vdash	\vdash	+	\vdash	+	+	Н	-	+	+	+	Н	\rightarrow	+	+	\vdash	Н	+	+	₩	+	+	\vdash	+	+	\vdash	+	+	\vdash	\rightarrow	-	-	+	+	+	+	Н	\dashv	+
\perp	\perp	\perp	\sqcup	_	\perp	Ш	_	\perp	\perp	\perp	ш	_	\perp	\perp	\perp	ш	\perp	\perp	ш	_		ப	_	\perp	ш	_	\perp	\sqcup	_	_	_	\perp	\perp	\perp	_	ш		\perp
IΤ	П	T	\Box	Т		П	\neg	Т	Т	Г	П	T	Т	Г	Г	П	Т	T	П	Т		ΙŢ	Т	Т	П	Т	T	П	T	T	T	Т	T	Г	Г	ıΤ	П	T
\vdash	\vdash	\top	\vdash	$^{+}$	+	\vdash	\dashv	\top	+	+	П	_	$^{+}$	\top	т	\vdash	\neg	+	\vdash	\top	\top	\vdash	$^{+}$	\top	П	$^{+}$	\top	П	\dashv	7	_	$^{+}$	+	$^{+}$	1	\vdash	\forall	-
\vdash	\vdash	+	\vdash	+	+	\vdash	\dashv	+	+	+	Н	\rightarrow	+	+	\vdash	\vdash	+	+	\vdash	+	+	\vdash	+	+	\vdash	+	+	\vdash	\dashv	\rightarrow	-	+	+	+	+	\vdash	\vdash	+
\vdash	\perp	\perp	\sqcup	\perp		Ш		\perp	\perp	\perp	ш		\perp	\perp		ш	\perp	\perp	ш	\perp		\sqcup	\perp	\perp	ш	_	\perp	\sqcup				_	\perp	\perp	1	ш		
I I -	ιГ	-1-	1 T	- 1	1	1	Π	- 1	1	1	ıΤ	Г	- 1	1	Π	ıΓ	- [1	ıΤ	- 17	1 7	ΙT	- [1	ıΤ	Г	- 1 -	ΙŢ	Γ	Ţ	Π	- [- [-	1	1	iΤ	ıŢ	- 1 -
\vdash	\vdash	\top	\vdash	$^{+}$		Н	\neg	\top	+	$^{+}$	Н	_	\top	+	т	Н	\top	+	Н	$^{-}$	\top	Н	$^{+}$	+	Н	\dashv	+	Н	$^{+}$	7	-	\top	+	$^{+}$	т	一		-
\vdash	+	+	\vdash	+	+	Н	-	+	+	+	Н	+	+	+	\vdash	+	+	+	\mapsto	+	+	\vdash	+	+	\vdash	+	+	Н	+	\dashv	+	+	+	+	+	\vdash	\vdash	+
\vdash	\perp	\perp	\sqcup	\perp	\perp	\Box	_	4	4	1	Ш	_	\perp	\perp	\vdash	Ш	4	\perp	ш	\perp	\perp	Ц	\perp	\perp	ш	4	_	\sqcup	_	_		4	\perp	_	_	Ш		\perp
			1 1				- 1				ΙI				ı				1 1			H			1 1	- 1				- 1	- 1	- 1			1	iΙ		
			\Box		\top	П	\neg	\neg			П		$^{+}$	\top			\neg	\top	\Box	\top		П	\neg		П	\neg	\top	\Box	\neg	\neg	\neg	\neg	\top	$^{+}$		П	\neg	
\vdash	+	+	\vdash	+	+	Н	\dashv	+	+	+	Н	-	+	+	-	\vdash	+	+	\vdash	+	+	Н	+	+	\vdash	+	+	\vdash	\rightarrow	-	-	-	+	+	+	\vdash	\rightarrow	_
\vdash	\vdash	_	\sqcup	_	\perp	Ш	_	\perp	_	\perp	ш	_	\perp	\perp	\vdash		_	\perp	\sqcup	_	\perp	ш	_	_	ш	_	_	\sqcup	_	4	4	4	\perp	_	\perp	ш	Щ	_
			1 1								ΙI				ı				1 1			H			ш	- 1				- 1		- 1			1	iΙ		
	П		П		Т	П	\neg	\neg	\top	Т	П	\neg	\top	Т	П	П	\neg		П	\top	Т	П			П	\neg	\top	П	\neg	┑	╗	\neg	\top	Т	Т	П	П	
\vdash	+	+	+	+	+	Н	\neg	+	+	+	Н	\rightarrow	+	+	-	\vdash	$^{+}$	+	\vdash	+	+	Н	+	+	Н	$^{+}$	+	\vdash	\dashv	_	\dashv	$^{+}$	+	+	+	\vdash	\vdash	_
\vdash	\vdash	_	\vdash	+	+	Н	\dashv	+	+	+	Н	\rightarrow	+	+	⊢	\vdash	+	+	\vdash	-	+	Н	+	+	Н	\rightarrow	+	\vdash	\dashv	-	+	+	+	+	+	\vdash	\vdash	_
\perp	\perp		\perp		\perp	Ш	_	\perp	\perp		Ш		\perp	\perp	┖		_		\perp	_	\perp	Ш		\perp	Ш	_	\perp	Ш	_	4	_	_	\perp	\perp	_	ш		
			1 1								ΙI				ı				1 1			H			ш	- 1				- 1		- 1			1	iΙ		
	П		П			П	\neg	\neg		\top	П		\neg	\top	П	П						П	\neg		П	\neg	\top	П	\neg	\neg	\neg	\neg	\top	\top		П	\Box	
\vdash	+	+	+	+	+	Н	\rightarrow	+	+	+	Н	\rightarrow	+	+	-	\vdash	$^+$	+	+	+	+	\vdash	+	+	\vdash	\rightarrow	+	\vdash	\rightarrow	\dashv	\dashv	+	+	+	+	\vdash	\vdash	_
\vdash	\vdash	-	\vdash	+	+	Н	\rightarrow	+	-	+	Н	\rightarrow	+	+	-	\rightarrow	+	+	\vdash	+	+	\vdash	+	+	\vdash	\rightarrow	+	\vdash	\rightarrow	-	\rightarrow	+	+	+	+	\vdash	\vdash	-
\perp	ш		\perp		\perp		_	_			ш	_	_		ш			\perp	ш	_		ш	_		ш	_				_	_	_	_		_	ш	ш	
			1 1								ΙI				ı				1 1			H			ш	- 1				- 1		- 1			1	iΙ		
\vdash	\Box	\neg	П	\neg		П	\neg	\neg	\top	\top	П	\neg	\neg	\top	\vdash	\Box	\neg	\neg	П	\neg	\top	П	\neg		П	\neg	\top	П	\neg	╛	\neg	\neg	\top	\top	\top	П	П	
\vdash	+	+	+	+	+	Н	\rightarrow	+	+	+	Н	\rightarrow	+	+	-	+	+	+	\vdash	+	+	Н	+	+	\vdash	\rightarrow	+	\vdash	\dashv	\dashv	\dashv	+	+	+	+	\vdash	\vdash	_
\vdash	\perp							_	_	+	\Box	_	\perp	\perp	\vdash	\perp	_	_	\Box	\perp	\perp	ш	\perp		ш	\rightarrow	_		_	4	4	_	\perp	+	_	Н	\Box	
		_	\vdash	_	\perp						ΙI				ı				1 1			H			1 1	- 1				- 1	- 1	- 1			1	iΙ		
	П	†	H	\top	+		П																		П	\neg	\top	П	\neg	╛	\neg	\neg	\neg	\top		П	П	
\vdash	-	Ŧ	H	1	F		\dashv	+	+	t		\neg	Т								П								\rightarrow	-	\rightarrow	-				\vdash	-	_
\vdash					Ė			+	+	F	П	7	+	+	⊢	\dashv	+	+	Н	1	H	Н	+	+	\vdash	\rightarrow	\top	\Box	- 1				+	+				
ш	₩												\perp	ŀ	E		#	$^{+}$		+	E		1	1	П	#		П	4	-	4	+	#	I	_	\vdash	\Box	+
	H												+					ļ					#	Ŧ	H	\pm	F	Н	Ⅎ	Ⅎ	7	+	Ŧ	H	F	J	H	\pm
-														ļ									+	Ŧ		1			+	1	+	+	+	F	F	H		+
																								ļ									+					+
\vdash																																						#
																																	‡ ‡					
																																	+					
																																	‡ ‡					

[4]

(ii) State the concentration of calcium chloride required for the yeast to sediment out at 40 minutes.

You may lose marks if you do not show your working or if you do not use appropriate units.

concentration of calcium chloride required m mol [1]

[Total: 22]

2 M1 is a slide of a stained transverse section through a plant organ.

For Examiner's Use

(a) (i) Select a large vascular bundle and draw a large plan diagram of the vascular bundle.

Label the xylem tissue.

[5]

(ii) The epidermis has hair-like structures called trichomes.

For Examiner's Use

Make a high-power drawing of one trichome, made up of at least three cells, **and** one epidermal cell on each side touching the base of the trichome.

Label the trichome.

[5]

Fig. 2.1 is a photomicrograph of a stained transverse section of a different plant organ.

For Examiner's Use

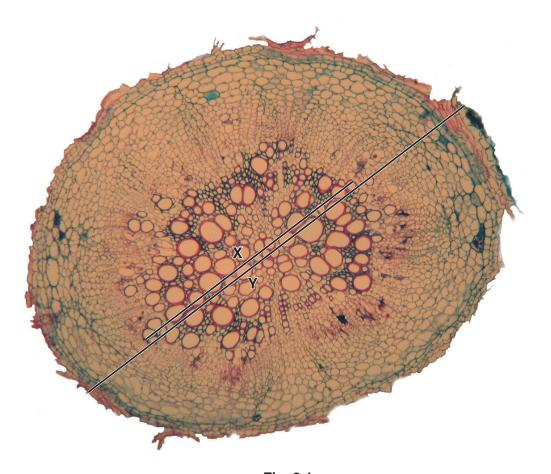


Fig. 2.1

(b) (i) Calculate the ratio of the total diameter of the plant organ labelled Y to the diameter of the vascular tissue labelled X.

You may lose marks if you do not show your working or if you do not use appropriate units.

[3]

(ii) Prepare the space below so that it is suitable for you to describe the observable differences between M1 and Fig. 2.1.

For Examiner's Use

Record your observations in the space you have prepared.

[5]

[Total: 18]

BLANK PAGE

Permission to reproduce items where third-party owned material protected by copyright is included has been sought and cleared where possible. Every reasonable effort has been made by the publisher (UCLES) to trace copyright holders, but if any items requiring clearance have unwittingly been included, the publisher will be pleased to make amends at the earliest possible opportunity.

University of Cambridge International Examinations is part of the Cambridge Assessment Group. Cambridge Assessment is the brand name of University of Cambridge Local Examinations Syndicate (UCLES), which is itself a department of the University of Cambridge.