

UNIVERSITY OF CAMBRIDGE INTERNATIONAL EXAMINATIONS General Certificate of Education Advanced Subsidient Level and Advanced Level

Advanced Subsidiary Level and Advanced Level

BIOLOGY		9700/3
CENTRE NUMBER	CANDIDATE NUMBER	
CANDIDATE NAME		

Advanced Practical Skills 1

October/November 2010

2 hours

Candidates answer on the Question Paper.

Additional Materials: As listed in the Confidential Instructions.

READ THESE INSTRUCTIONS FIRST

Write your Centre number, candidate number and name on all the work you hand in.

Write in dark blue or black ink.

You may use a pencil for any diagrams, graphs or rough working.

Do **not** use red ink, staples, paper clips, highlighters, glue or correction fluid.

DO NOT WRITE IN ANY BARCODES.

Answer all questions.

You may lose marks if you do not show your working or if you do not use appropriate units.

At the end of the examination, fasten all your work securely together.

The number of marks is given in brackets [] at the end of each question or part question.

For Examiner's Use									
1									
2									
Total									

This document consists of 10 printed pages and 2 blank pages.



BLANK PAGE

You are reminded that you have only one hour for each question in the practical examination. You should read carefully through the whole of each question and then plan your use of the time to make sure that you finish all of the work that you would like to do.

For Examiner's Use

You will gain marks for recording your results according to the instructions.

1 You are required to test known samples for the presence of ascorbic acid (vitamin C).

You are provided with

labelled	contents	hazard	volume/cm ³
A	0.1% ascorbic acid	irritant	100
W	distilled water	none	100
iodine	iodine in potassium iodide	irritant	40
S	starch	none	20
X	unknown sample	irritant	20
Y	unknown sample	irritant	20

To find the concentration of ascorbic acid in $\bf A$ and $\bf W$ you are required to find the volume of iodine added to the test samples until the end-point is reached.

The drops of iodine will be added one at a time using a small syringe.

To practise releasing drops from a small syringe:

- 1. Fill the syringe with 2 cm³ distilled water.
- 2. Hold the syringe over an empty test-tube as shown in Fig. 1.1 and push the plunger **gently** to release one drop.
- 3. Repeat this until you can release one drop at a time.

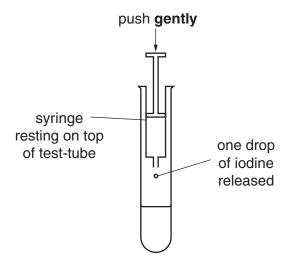


Fig. 1.1

To find the concentration of ascorbic acid in **A** and **W** you will need to add drops of **iodine** until a blue colour appears which lasts for more than 10 seconds. This is the end-point.

For Examiner's Use

You will be required to record the **volume** of **iodine** added.

Proceed as follows:

- 4. Put 1 cm³ of **S** into a test-tube.
- 5. Add 5 cm³ of the test sample (e.g. **A**) into the same test-tube.
- 6. Shake the test-tube gently to mix the contents.
- 7. Fill a small syringe with 2.0 cm³ of **iodine**.
- 8. Wipe off any **iodine** from the outside of the syringe with a paper towel.
- 9. Add one drop of **iodine** to the mixture of **S** and **A** as shown in Fig. 1.1.
- 10. Mix gently and if there is no colour change add another drop.
- 11. When the blue colour first appears, wait 10 seconds to see if the end-point has been reached. If the blue colour disappears then add another drop.
- 12. Repeat steps 9 to 11 until the mixture stays blue for at least 10 seconds.
- 13. Record the **volume** of **iodine** added.
- 14. Repeat steps 4 to 13 with sample W.

volume of iodine added for sample

A W

Proceed as follows to find the concentration of ascorbic acid in samples X and Y.

You will need to dilute the 0.10% ascorbic acid to provide a range of known concentrations.

You will need to make up 20 cm³ of each concentration of ascorbic acid.

Table 1.1 shows how to make up two of the concentrations you should use.

Table 1.1

volume of ascorbic acid/cm ³	volume of distilled water/cm ³	concentration of ascorbic acid/%
20	0	0.10
16	4	0.08

(i) Decide which other concentrations of ascorbic acid to make and complete Table 1.2, including the concentrations from Table 1.1.

For Examiner's Use

Table 1.2

tube number	volume of ascorbic acid/cm ³	volume of distilled water/cm ³	concentration of ascorbic acid/%

[3]

Make up the concentrations of ascorbic acid you have chosen.

Repeat steps 4 to 13 with each of your concentrations of ascorbic acid and the two samples ${\bf X}$ and ${\bf Y}$.

(ii) Prepare the space below to show the concentration of ascorbic acid and record your results, including samples **X** and **Y**.

For Examiner's Use

[6]

(iii) Plot a graph of the results.



[4]

_	_	_		$\overline{}$	_	_	_	_	_	_	_	_	_	_	_	_	_	_					_	_	_	_	_	_								
1								- 1											1	l				- 1		ll	- 1			ш	- 1	1			- 1	- 1
⊢	-	⊢	-	_	_	-	-	\rightarrow	-	\rightarrow	\rightarrow	\rightarrow	-	-	\rightarrow	+	+	+-	-	-	-	-	\rightarrow	-	+	\vdash	-	-	+	\vdash	-	-	\vdash	-	-	-
1								- 1											1	l				- 1		ll	- 1			ш	- 1	1			- 1	- 1
Н	-	-	-	_	-	\rightarrow	\rightarrow	\rightarrow	_	+	\pm	\rightarrow	\rightarrow	_	+	+	+	+	-	-	-	\vdash	\rightarrow	-	+	\vdash	-	+	-	\vdash	-	-	\vdash	\rightarrow	-	_
1								- 1											1	l				- 1		ll	- 1			ш	- 1	1			- 1	- 1
_	-	_	-		_	\neg	\neg	\neg	_	\neg	\neg	\neg	$\overline{}$	_	-	-	-	-	-	_		-	\neg	-	-	-	\neg	-	_	$\overline{}$	-	_	-	-	_	-
1	1 1							- 1	- 1	- 1	- 1				- 1	- 1								- 1	1	1 1	- 1				- 1	1	ΙI		- 1	- 1
г						\neg		\neg	\neg	\neg	\neg	\neg	\neg		\neg	\top	\top	\top	т	П			\neg	\neg		П	\neg	\neg		П	\neg	-	П		7	\neg
_									_	_	_	_	_		_	_		_												ш					_	_
																										ш	- 1				- 1				- 1	
⊢	-	-	_			_	-	-	-	\rightarrow	\rightarrow	\rightarrow	-	-	\rightarrow	-	-	-	-	_		-	\rightarrow	-	-	-	-	-	-	-	-	-	-	-	-	-
1	1 1							- 1	- 1	- 1	- 1				- 1	- 1								- 1	1	1 1	- 1				- 1	1	ΙI		- 1	- 1
-	-	-	-	-	-	\rightarrow	\rightarrow	\rightarrow	-	\rightarrow	\rightarrow	\rightarrow	_	\rightarrow	\rightarrow	+	+	-	-	-		-	\rightarrow	-	-	-	-	-	-	-	-	-	-	-	-	-
1	1 1							- 1	- 1	- 1	- 1				- 1	- 1								- 1	1	1 1	- 1				- 1	1	ΙI		- 1	- 1
-		_				\neg	_	\rightarrow	_	\rightarrow	\rightarrow	\rightarrow	$\overline{}$	_	-	-	+	+	_			$\overline{}$	$\overline{}$	_	+	-	$\overline{}$	_	_	$\overline{}$	_	_	-	-	_	_
1	1 1							- 1	- 1	- 1	- 1				- 1	- 1								- 1	1	1 1	- 1				- 1	1	ΙI		- 1	- 1
$\overline{}$						\neg		\neg	_	\neg	\neg	\neg	\neg		\neg	\neg	\neg	\top	т				\neg	\neg	$\overline{}$		\neg	\neg	-	П	\neg	-	П		т	\neg
_									_	_	_				_				_				\perp		_					ш					_	
г							Т	Т	Т	Т	Т	Т	Т	Т	Т	Т	Т	Т	Т					-	Т		Т	Т			-			\neg	Т	-
_	-	-	-	-		_	_	-	_	\rightarrow	\rightarrow	\rightarrow	_	_	-	_	_	-	-	-		\vdash	\rightarrow	-	-	-	-	_	-	\rightarrow	-	-	-	_	-	-
1	1 1							- 1	- 1	- 1	- 1				- 1	- 1								- 1	1	1 1	- 1				- 1	1	ΙI		- 1	- 1
⊢	-	-	-	_	_	-	-	-	-	\rightarrow	\rightarrow	\rightarrow	\rightarrow	-	\rightarrow	-	-	-	-	-		-	\rightarrow	-	-	-	-	-	-	\rightarrow	-	-	-	\rightarrow	-	-
1	1 1							- 1	- 1	- 1	- 1				- 1	- 1								- 1	1	1 1	- 1				- 1	1	ΙI		- 1	- 1
-	-	-	-		-	\rightarrow	\rightarrow	-	-	-	-	-	-	\rightarrow	-	+	-	-	-	-		-	-	_	+	-	-	_	_	-	_	-	-	-	-	_
1								- 1											1	l				- 1		ll	- 1			ш	- 1	1			- 1	- 1
-								\neg	_	\neg	\neg	\neg	\neg		\neg	-	-	-	-						1		\neg			-	\neg				_	
1	1 1							- 1	- 1	- 1	- 1				- 1	- 1								- 1	1	1 1	- 1				- 1	1	ΙI		- 1	- 1
Г	П	1	П		П	\neg	\neg	\neg	7	\neg	\neg	\neg	\neg	\neg	T	T	_		Г	ı—	П	П		$^{-}$		Г	т	$^{-}$			$^{-}$	П	Г	\neg	T	т
⊢	\vdash	-	\vdash	-	ш	_	-	-	_	_	_	_	_	-	-	-	-	-	-	⊢	\vdash	ш	ш	-	+	ш	-	-	+	ш	-	-	\vdash	-	4	-
1	П	1	П	1	ιJ	- 1	- 1	- [- [- 1	- 1	- 1	- 1	- f	- 1	- 1	- 1 -	1	1	1	l I	ıΙ	T	- 1	1	LΙ	- 1	- 1 -	1	1 F	- 1	1	ιJ	- [- [- 1
ι_	-	-	-	-	\vdash	-	\rightarrow	\rightarrow	-	+	\rightarrow	\rightarrow	-	\rightarrow	+	+	+	+	-	-	\vdash	\vdash	\rightarrow	-	+	\vdash	-	+	+	\vdash	-	-	\vdash	\rightarrow	-	-
1		1			ı J	- 1	- 1	- 1	- 1	- 1	- 1	- 1	- 1	- 1	- 1	- 1	- 1	1	1	1	ı I			- 1	1	ı I	- 1	- 1	1	1 1	- 1	1	ı J	- 1	-1	
-	-	-	-	-	\vdash	-	\rightarrow	-+	-+	\rightarrow	\rightarrow	\rightarrow	\rightarrow	\rightarrow	+	+	+	+	•	-	\vdash	\vdash	\rightarrow	+	+	\rightarrow	-	+	+	\rightarrow	+	+	\vdash	\rightarrow	-+	+
1		ı				- 1	- 1	- 1	J	- 1	- 1	- 1	- 1	- 1			- 1	1	ı	ı					1		- 1		1		-1	1			- 1	-1
\mathbf{r}		$\overline{}$	$\overline{}$		\neg	_	\rightarrow	_		\rightarrow	\rightarrow	\rightarrow	\rightarrow	\neg	$^{+}$	+	+	-	\mathbf{T}	-	\neg	\neg	_	\neg	-	\neg	_	\neg	-	$\overline{}$	\neg	$\overline{}$	\neg	\neg	_	-
ட		_			ш		_1	_1	_1			_1	_1	_1				1_	1_	L_		ш	\perp		1_		_1			ш		1_		_1	_1	
г						\neg	\neg	\neg	7	\neg	\neg	\neg	\neg	\neg	\neg	\top	\top	\top	Т	Г	П						Т	\neg			\top	$\overline{}$	П	\neg	т	
\vdash	\perp	_	-		ш		-	_	_1	_	_			_	_	\perp	\perp	1	-	ـــ	\sqcup	ш	\perp	_	1	ш	_	\perp	_	ш	_	1	\sqcup	_	4	\perp
1	ΙТ	1	ιТ	1	ı T	T	- 1	Г	ſ	П	- 1	- 1	- 1	- 1	- 17	- 17	- 1 -	1	1	1	1 7	ıΤ	T	- 1	1 -	ΙT	П	- 1 -	1 -	ιГ	- 1 -	1 -	ıΤ	Г	ſ	- 1 -
⊢	-	-	-	ш	Н	-	\rightarrow	\rightarrow	-	-	-	-	-	\rightarrow	+	+	+	-	-	⊢	Н	\vdash	\vdash	-	+	\vdash	-	-	+	\vdash	+	-	\vdash	\rightarrow	-	+
1		1			ı J		- 1	- 1	- 1	- 1	- 1	- 1	- 1	- 1	- 1	- 1	- 1	1	Ĺ	1	l l	ı			1	ΙI	- 1	- 1	1	1 1	- 1	1	ı I	- 1	-1	
\vdash	-	-	Н	\vdash	\vdash	-	\rightarrow	-	-	+	\rightarrow	\rightarrow	$^+$	\rightarrow	+	+	+	+	+	-	\vdash	\vdash	\rightarrow	+	+	\vdash	-	+	+	\vdash	+	+	\vdash	$^+$	+	+
1		1			ı J		- 1	- 1	- 1	- 1	- 1	- 1	- 1	- 1	- 1	- 1	- 1	1	Ĺ	1	l l	ı			1	ΙI	- 1	- 1	1	1 1	- 1	1	ı I	- 1	-1	
Γ						_	_	_		\rightarrow	\rightarrow	\neg	\neg	\neg	\neg			\top	Т	$\overline{}$						\Box	\neg	\neg			\neg	T		\neg	7	
ட		_					_1	_1	_1				_1	_1				1_	1_	L_		ш	\perp		1_		_1			ш		1_		_1	_1	
г		П				\neg	\neg	т	т	т	т	т	т	т	т	т	т	т	т	П			\neg	\neg	т	П	т	т	$\overline{}$	П	\neg	т	П	\neg	т	\neg
ш	\perp	_	-			_	_	_	_	_	_	_	_	_	_	_	_	_	_	_	\perp		\perp	_	_	ш	_	_		ш	_	_	ш	_	_	_
1								- 1											1	l				- 1		ll	- 1			ш	- 1	1			- 1	- 1
⊢	-	-	-	_	_	-	-	-	_	\rightarrow	\rightarrow	\rightarrow	_	-	\rightarrow	+	+	-	-	-	-	-	\rightarrow	-	+	\vdash	-	-	-	\vdash	-	-	\vdash	\rightarrow	-	-
1	1 1							- 1	- 1	- 1	- 1				- 1	- 1								- 1	1	1 1	- 1				- 1	1	ΙI		- 1	- 1
\vdash	-	-	-	_	-	\rightarrow	\rightarrow	\rightarrow	\rightarrow	+	+	+	\rightarrow	\rightarrow	+	+	+	+	+	-	-	\vdash	\rightarrow	-	+	\vdash	-	+	+	\vdash	-	+	\vdash	\rightarrow	-	_
1	1 1							- 1	- 1	- 1	- 1				- 1	- 1								- 1	1	1 1	- 1				- 1	1	ΙI		- 1	- 1
Н		_				\neg	_	\neg	\neg	\neg	\neg	\neg	\neg	_	$^{+}$	-	-	+	_			-	\neg	-		$\overline{}$	_	\neg		\vdash	-			\neg	_	_
_										_	_	_	_		_				_						_					ш		_			_	
								т	т	\neg	\neg	\neg		Т	\neg	\neg	\top	Т	П					-	_		_			П	\neg	-	П		т	
⊢	-	_	-			_	_	_	_	_	_	_	_	_	-	_	_	-	_	_		\vdash	\rightarrow	_	_	-	_	_	_	\vdash	_	-	\vdash	_	_	_
1	1 1							- 1	- 1	- 1	- 1				- 1	- 1								- 1	1	1 1	- 1				- 1	1	ΙI		- 1	- 1
\vdash	-	⊢	-	_	-	\rightarrow	-	\rightarrow	\rightarrow	+	\rightarrow	\rightarrow	-	\rightarrow	+	+	+	+	⊢	⊢	-	-	\rightarrow	-	+	\vdash	-	-	+	\vdash	-	+	\vdash	\rightarrow	-	-
1	1 1							- 1	- 1	- 1	- 1				- 1	- 1								- 1	1	1 1	- 1				- 1	1	ΙI		- 1	- 1
Н	-	-	-	-	-	\rightarrow	\rightarrow	\rightarrow	_	+	+	\rightarrow	\rightarrow	\rightarrow	+	+	+	+	-	-	-	\vdash	\rightarrow	-	+	\vdash	\rightarrow	+	-	\vdash	_	-	\vdash	\rightarrow	-	-
1								- 1											1	l				- 1		ll	- 1			ш	- 1	1			- 1	- 1
-	-	_				\neg	\neg	\neg	_	\neg	\neg	\neg	\neg	_	-	\neg	-	-	-				\neg	-	-	-	\neg			$\overline{}$	\neg	-	-	-	_	-
_											_				_										\perp	ш				ш						
г		_		П	П	\neg	T	T	T	T	T	\neg	\neg	Т	T	T	т-		Γ	1	П	П	1	T		ıT	т	т		т	T	Γ	ıT	Т	Т	T
\vdash	-	-	\vdash	-	\vdash	_	-	_	_	_	_	_	_	\rightarrow	-	-	+	-	-	⊢	\vdash	ш	\rightarrow	-	+	\vdash	-	_	+	\vdash	-	-	\vdash	-	4	-
1	1	1	L		ıl		- 1	- 1	- 1	- 1	- 1	- 1	- 1	- 1	- 1	- 1	- 1	1	1	1	ıl	ıl		- 1	1	ıl	- 1	- 1	1	1 1	- 1	1	ı I	- 1	-1	
\vdash	-	-	-	\vdash	\vdash	-	\rightarrow	\rightarrow	-	\rightarrow	\rightarrow	\rightarrow	\rightarrow	\rightarrow	+	+	+	+	+	-	\vdash	\vdash	\rightarrow	+	+	\vdash	-	+	+	\vdash	+	+	\vdash	\rightarrow	+	+
1		1			ı J	- 1	- 1	- 1	- 1	- 1	- 1	- 1	- 1	- 1	- 1	- 1	- 1	1	1	1	l l			- 1	1	ı I	- 1	- 1	1	1	- 1	1	ı J	- 1	-1	
\vdash	т	_	т	-	\vdash	-	-1	- 1	-+	+	\rightarrow	\rightarrow	$^+$	-+	+	+	+	+	1	_	Н	Н	\dashv	_	+	Н	-1	-	-	\vdash	-	1	Н	$^{+}$	+	-
L	L	L	ш	L.	النا													1	L	L	الل	ا∟	ш		L	∟				ш		_	الـــــــــــــــــــــــــــــــــــــ		_1	
Г	П	Г	П		П	\neg	\top	T	T	T	$^{-}$ T	\neg	\neg	\top	-T	-Т		П	Г	Г	П	Г	\neg	\top	Г	ıT	т	Т			Т	П	ıΠ	Т	T	Т
_	-	_	-	-	ш	_	-	_	_	_	_	_	_	-	-	-	_	+	←	-	\vdash	ш	\perp	_	+	ш	4	-	+	ш	_	+	ш	-	4	_
1	П	1	П	1	ιT	I	- 1	- f	ſ	- 1	- 1	- 1	- 1	- 1	- 1	- 1	- 1 -	1	1	1	l 1	ıΤ	T	- 1	1 -	ιT	- [- 1 -	1	ιГ	- 1 -	1	ιT	- [ſ	- 1 -
\vdash	\vdash	-	-	\vdash	\vdash	-	\rightarrow	-	-+	+	\rightarrow	\rightarrow	+	\rightarrow	+	+	+	+	+	-	\vdash	\vdash	\rightarrow	+	+	\vdash	+	+	+	\rightarrow	+	+	\vdash	\rightarrow	+	+
1		1			ı J		- 1	- 1	- 1	- 1	- 1	- 1	- 1	- 1	- 1	- 1	- 1	1	Ĺ	1	1	ı			1	ΙI	- 1	- 1	1	1 1	- 1	1	ı I	- 1	-1	
г					\neg	\neg	\neg	_		\rightarrow	\neg	\neg	\neg	\neg	\neg	\top	\top	\top	т	П		\Box	\neg	\neg	-	\Box	_	\neg	-		\neg	$\overline{}$	\Box	\neg	1	
∟	-	_	\vdash		ш	_	-	-	_	_	_	_		-	-	\perp	_	+	-	_	\vdash	ш	\perp	\rightarrow	1	ш	4	\perp	\perp	ш	\perp	-	\sqcup	-	4	_
1	ΙТ	1 "	П	1	ıΤ	- 1	- 1	- 1	ſ	- 1	- 1	- 1	- 1	- 1	- 1	- 1	- 1 -	1	1 -	1 -	l 1	ıΤ	T	- 1	1 -	ιT	- 0	- 1 -	1	ıΓ	- 1 -	1	ιŢ	- 1	ſ	- 1 -
ι_	\vdash	-	\vdash	\vdash	\vdash	-	\rightarrow	\rightarrow	-	\rightarrow	\rightarrow	\rightarrow	-	\rightarrow	+	+	+	+	-	-	\vdash	\vdash	\vdash	\rightarrow	+	\vdash	+	+	+	\vdash	+	+	\vdash	\rightarrow	4	+
1		1			ı J		- 1	- 1	- 1	- 1	- 1	- 1	- 1	- 1	- 1	- 1	- 1	1	Ĺ	1	1	ı			1	ΙI	- 1	- 1	1	1 1	- 1	1	ı I	- 1	-1	
\vdash	т	_	-	\vdash	\vdash	-	-+	-+	_	+	+	+	+	_	+	+	+	+	1	_	Н	М	\rightarrow	-	1	\vdash	-+	-	+	\vdash	-	1	\vdash	$^{+}$	+	-
L		_			ш		_1							_1				1	1	L_	ш	ш			1		_1							_1	_1	
г							-1	-1	- 1	\neg	\neg	\neg	\neg		\neg	\top	\top	т	Т			П					1				\neg	Т		\neg	1	
\vdash		_	-		\Box	_	_	_	_	_	_	_	_	_	\rightarrow	\perp	_	1	-	_	\perp	ш	\perp	\perp	1	\vdash	_	\perp	\perp	ш	_	1	\perp	_	4	\perp
1							- 1	- 1	T.	- 1	- 1	- 1	- 1	- 1					1		П	П				ΙТ	- 1			ш			ΙЛ		-1	
\vdash	-	-	-	\vdash	\vdash	-	\rightarrow	\rightarrow	-	\rightarrow	-	-	-	\rightarrow	\rightarrow	+	+	+	-	⊢	\vdash	\vdash	\rightarrow	-	+	\vdash	-	-	+	\vdash	+	+	\vdash	\rightarrow	-	+
1		1			ı J		- 1	- 1	- 1	- 1	- 1	- 1	- 1	- 1	- 1	- 1	- 1	1	Ĺ	1	1	ı			1	ΙI	- 1	- 1	1	1 1	- 1	1	ı I	- 1	-1	
\vdash	\vdash	-	-	\vdash	\vdash	-	\rightarrow	-+	-+	+	\rightarrow	\rightarrow	+	\rightarrow	+	+	+	+	+	-	\vdash	\vdash	\rightarrow	+	+	\vdash	+	+	+	\rightarrow	+	+	\vdash	\rightarrow	+	+
1		1			ı J		- 1	- 1	- 1	- 1	- 1	- 1	- 1	- 1	- 1	- 1	- 1	1	Ĺ	1	1	ı			1	ΙI	- 1	- 1	1	1 1	- 1	1	ı I	- 1	-1	
\vdash				-	\vdash	-	-	-	_	$\overline{}$	$\overline{}$	$\overline{}$	-	_	-	-	_	_	-	_	т	\vdash	_	_	1	-	-	_	_	_	_	_		_	-	_
L	L	L	L	ш	ப	!													L	ட	ا∟	⊔	ш			ட		_		ш		Т.	ட		_	_1
		П	П			_	\neg	_	_	\neg	\neg	\neg	\neg	\neg	\neg	\pm	\top	T	-	-				\neg	$\overline{}$	\Box	\neg	\neg	-		\neg	-		\neg	_	\neg
_	\perp	_	\perp		\Box	_		_1	_1		_				_			1	_	_	\perp	ш	\perp		1_	\perp			_	ш		_	\perp		_1	
1	П	1 -	ΙП		ıΤ	Т	Т	Т	T	T	- T	- T	- T	Т	- T	П	- (1	1	ι –	ΙП	ΙТ	Т		1	ΙТ	Т		1	ΙТ	Г	1	ιТ	- Т	Т	П
⊢	-	-	-	-	\vdash	_	-	-	_	-	-	-	-	\rightarrow	\rightarrow	+	-	1	-	-	\vdash	ш	\rightarrow	-	+	\vdash	-	+	+	ш	-	-	\vdash	-	4	\perp
1		1			ı J	- 1	- 1	- 1	- 1	- 1	- 1	- 1	- 1	- 1	- 1	- 1	- 1	1	1	1	ı I			- 1	1	ı I	- 1	- 1	1	1 1	- 1	1	ı J	- 1	-1	
\vdash	-	-	-	\vdash	\vdash	-	\rightarrow	\rightarrow	-	+	\rightarrow	\rightarrow	\rightarrow	\rightarrow	+	+	+	+	-	-	Н	\vdash	\rightarrow	-	+	\vdash	-	+	+	\vdash	+	+	\vdash	+	+	+
1	1	1			ı J	- 1	- 1	- 1	- 1	- 1	- 1	- 1	- 1	- 1	- 1	- 1	- 1	1	1	1	ı I			- 1	1	ı I	- 1	- 1	1	1 1	- 1	1	ı J	- 1	-1	
_	_	_	_	-	\vdash	-	-+	-+	-+	+	\rightarrow	-	-	$^{+}$	+	+	+	+	•	_	Н	Н	-	_	+	\vdash	-+	+	+	\vdash	_	1	\vdash	$^{+}$	-+	+
1	1	1	L		ıl		- 1	- 1	- 1	- 1	- 1	- 1	- 1	- 1	- 1	- 1	- 1	1	1	1	ıl	ıl	1	- 1	1	ıl	- 1	- 1	1	1 1	- 1	1	ı I	- 1	-1	
		1			П	_	-	-	- †	\rightarrow	\rightarrow	\neg	\neg		\neg	+	+	1	1	т	П	П	\neg		1	т	-1	\neg			-	1	М	_	1	
Н		_	ᆫ	ш	النا													1	_	L	니	╙	ш		_	الله				ш.		_	ட		_1	
L	_		Г			\neg	\neg	\neg	\neg	T	T	\neg	\neg	\neg	T	$^{-}$ T	\top	Т	Г	Г	П	П		T	Г	П	т	т			т	П	П	\top	т	Т
F	Н					- 1	- 1	_1	_1	-	_	_	_	_1	\rightarrow	+	-	+	-	-	\vdash	ш	\perp	-	1	\vdash	_	_	_	ш	_	-	\vdash	-	-1	_
E		╙	\vdash																																	
E	F	H	Н			╗	т	Т	Т		\neg				- 1	- 1	- 1							- 1		ll	- 1			ш	- 1	1			- 1	- 1
E							\Box	\downarrow	Ţ	4	I	4	4	4	4	4	+	╀	┺		Ш	Ш	Ц	_	╙	Ш	4	_	\perp	Ш	_	╙	Ш	_	4	_
		H		=	_	4	7	+	+	+	7	+	+	+	+	+	+	+	⊢	H	Н	Н	\dashv	+	+	Н	+	+	+	Н	+	+	Н	+	+	+

(vi)	i) Suggest how you would make three improvements to this investigation.											
		Examiner's Use										
	[3]											
	[Total: 21]											

2 L1 is a slide of a stained transverse section through a leaf-like structure.

You are not expected to have studied this material.

For Examiner's Use

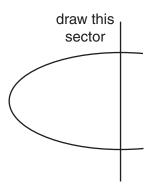


Fig. 2.1

(a) (i) Draw a large plan diagram of the sector shown in Fig. 2.1 to include the **outline** of two vascular bundles. No details of the internal tissues of the vascular bundles are required.

Label, with a **C**, the tissue containing chloroplasts.

(ii) Locate a large vascular bundle on L1. Using high-power, draw a large plan diagram to show one large vascular bundle in detail.

For Examiner's Use

Label the phloem.

[5]

Fig. 2.2 is a photomicrograph of a transverse section of a leaf from a different plant species.

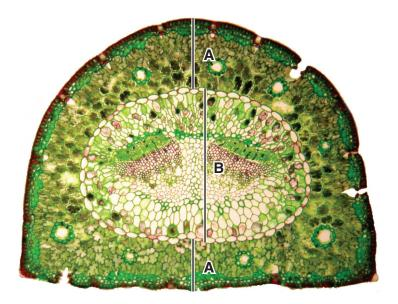


Fig. 2.2

(b) Calculate the ratio of the thickness of the layer labelled **B** compared to the total thickness of the layer labelled **A** as shown in Fig. 2.2.

You may lose marks if you do not show your working or if you do not use appropriate units.

[3]

(c)	Prepare the space below so that it is suitable for you to record the observable differences between the specimens on slide L1 and in Fig. 2.2.	For Examiner's Use
(6)		
(d)	[3] Describe how the observable features of the leaf section shown in Fig. 2.2 support the conclusion that this is a leaf from a plant growing in a dry habitat.	
	[3]	
	[Total: 19]	

BLANK PAGE

Permission to reproduce items where third-party owned material protected by copyright is included has been sought and cleared where possible. Every reasonable effort has been made by the publisher (UCLES) to trace copyright holders, but if any items requiring clearance have unwittingly been included, the publisher will be pleased to make amends at the earliest possible opportunity.

University of Cambridge International Examinations is part of the Cambridge Assessment Group. Cambridge Assessment is the brand name of University of Cambridge Local Examinations Syndicate (UCLES), which is itself a department of the University of Cambridge.