

Cambridge International Examinations

Cambridge International Advanced Subsidiary and Advanced Level

CANDIDATE				
NAME				
CENTRE NUMBER			CANDIDATE NUMBER	
PHYSICS				9702/34
Paper 3 Advan	iced Praction	cal Skills 2		May/June 2016
				2 hours
Candidates and	swer on the	e Question Paper.		
Additional Mate	erials:	As listed in the Confidential	I Instructions.	

READ THESE INSTRUCTIONS FIRST

Write your Centre number, candidate number and name on all the work you hand in.

Write in dark blue or black pen.

You may use an HB pencil for any diagrams or graphs.

Do not use staples, paper clips, glue or correction fluid.

DO **NOT** WRITE IN ANY BARCODES.

Answer both questions.

You will be allowed to work with the apparatus for a maximum of one hour for each question.

You are expected to record all your observations as soon as these observations are made, and to plan the presentation of the records so that it is not necessary to make a fair copy of them.

You are reminded of the need for good English and clear presentation in your answers.

Electronic calculators may be used.

You may lose marks if you do not show your working or if you do not use appropriate units.

Additional answer paper and graph paper should be used only if it becomes necessary to do so.

At the end of the examination, fasten all your work securely together.

The number of marks is given in brackets [] at the end of each question or part question.

For Examiner's Use		
1		
2		
Total		

This document consists of **11** printed pages and **1** blank page.



BLANK PAGE

You may not need to use all of the materials provided.

- 1 In this experiment, you will investigate the behaviour of an electrical circuit.
 - (a) The positive terminals of C and the d.c. supply are already connected. Complete the circuit shown in Fig. 1.1, making sure that the positive terminals are connected as indicated on the diagram.

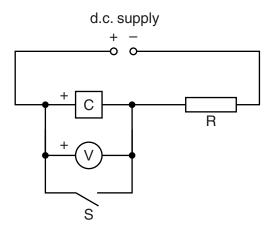


Fig. 1.1

(b) (i) Switch S should be open.

When the d.c. supply is switched on, the voltmeter reading will rise and become constant.

Switch on the d.c. supply and record the voltmeter reading $V_{\rm S}$ after approximately 60 s.

$$V_{S} = \dots V$$

(ii) Calculate the value of $0.9V_{\rm S}$.

- (c) (i) Close switch S. The voltmeter reading will fall to zero.
 - (ii) Open S and measure the time t for the voltmeter reading to rise to a value $V_{\rm C}$ of approximately 4.0 V.


Record t and $V_{\rm C}$.



(d)	(i)	Write down your value of $0.9V_{\rm S}$ from (b)(ii) .	
		$0.9V_{S} = \dots V$	
	(ii)	Repeat (c) for different values of $V_{\rm C}$ in the range 0 to 0.9 $V_{\rm S}$ until you have six sets of values of t and $V_{\rm C}$.	
		[8]	
(e)	(i)	Plot a graph of $V_{\rm C}$ on the <i>y</i> -axis against <i>t</i> on the <i>x</i> -axis. [2]	
	(ii)	Draw a smooth curve through your points. [1]	
(f)	(1)	Calculate the value of $0.5V_{\rm S}$.	
	/!! \	$0.5V_{\rm S} = \dots V$	
	(ii)	Draw the tangent to your curve at $V_{\rm C} = 0.5 V_{\rm S}$. [1]	
	(iii)	Determine the gradient and <i>y</i> -intercept of this tangent.	
		gradient =	
		<i>y-</i> intercept =	

© UCLES 2016

[2]



(a)	The	tangent	has	the	equatio	٦r
(9)	1116	langeni	Has	uic	Equalic	וו

$$V_{\rm C} = at + b$$

where a and b are constants.

Use your answers in **(f)(iii)** to determine the values of a and b. Give appropriate units.

a =		
_		
b=		
<i>U</i> =		
	[2]	

(h) Calculate the value of *T* using the relationship

$$T = \frac{V_{\rm S}}{2a}.$$

T =[2]	
[Total: 20]	



You may not need to use all of the materials provided.

2 In this experiment, you will investigate the relationship between the dimensions of a spring and its spring constant.

You are provided with two lengths of copper wire with the same diameter.

(a) Measure and record the diameter d of the wire.



(b) (i) Wind one of the lengths of wire around the rod labelled A so that it makes a spring, as shown in Fig. 2.1.

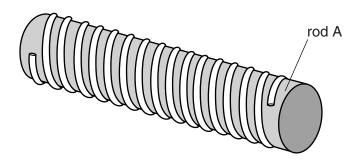


Fig. 2.1

(ii) Slide the spring off the rod and then twist the ends to give a loop at each end, as shown in Fig. 2.2.

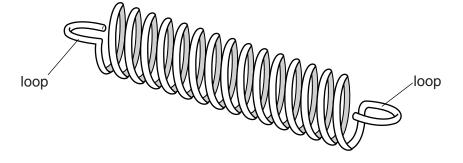


Fig. 2.2

(iii) Count and record the number *n* of coils in your spring, and measure and record the outside diameter *x* of your spring, as shown in Fig. 2.3.

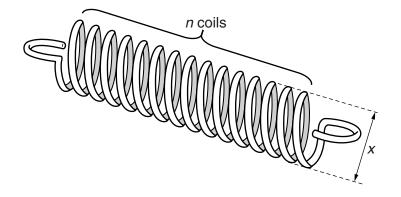


Fig. 2.3

n =		
<i>x</i> =		
	[2]	

(c) Estimate the percentage uncertainty in your value of x.

percentage uncertainty =[1]	

(d) Calculate the value of D using the expression

$$D = x - d$$
.

D =

(e) (i) Set up the apparatus as shown in Fig. 2.4, with the boss approximately 25 cm above the bench.

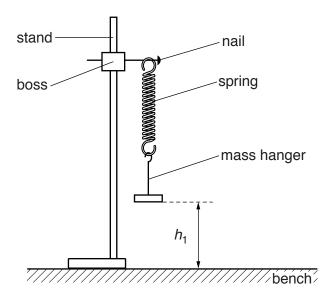


Fig. 2.4

(ii) Measure and record the height h_1 of the bottom of the mass hanger above the bench.



(iii) Add the 50 g mass to the mass hanger and measure the height h_2 of the bottom of the mass hanger above the bench, as shown in Fig. 2.5.

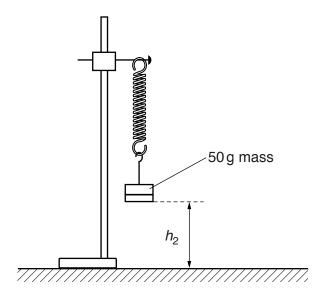


Fig. 2.5

 $h_2 = \dots$

((iv) Calculate the	spring	constant	k usina	the ex	coression
٨		, Calculate the	Spring	CONSTAIN	n asirig	1110 07	Api Cooloi

$$k = \frac{mg}{(h_1 - h_2)}$$

where $m = 0.050 \,\mathrm{kg}$ and $g = 9.81 \,\mathrm{N} \,\mathrm{kg}^{-1}$.

Give your answer to an appropriate number of significant figures.

<i>k</i> =[2]	

(f) Repeat (b), (d) and (e) using the rod labelled B and the other length of wire.

<i>X</i> =	

(g)	It is suggested that the relationship between k , D and n is	
	$k = \frac{c}{D^3 n}$	
,	where <i>c</i> is a constant.	
1	(i) Using your data, calculate two values of c .	
	first value of $c = \dots$	
	second value of $c = \dots$	
	[1]	
((ii) Explain whether your results support the suggested relationship.	

(i)	Describe four sources of uncertainty or limitations of the procedure for this experiment.
	1
	2
	3
	4
ii)	[4] Describe four improvements that could be made to this experiment. You may suggest the use of other apparatus or different procedures.
ii)	Describe four improvements that could be made to this experiment. You may suggest the use of other apparatus or different procedures. 1
ii)	Describe four improvements that could be made to this experiment. You may suggest the use of other apparatus or different procedures.
ii)	Describe four improvements that could be made to this experiment. You may suggest the use of other apparatus or different procedures. 1
ii)	Describe four improvements that could be made to this experiment. You may suggest the use of other apparatus or different procedures. 1
(ii)	Describe four improvements that could be made to this experiment. You may suggest the use of other apparatus or different procedures. 1
(ii)	Describe four improvements that could be made to this experiment. You may suggest the use of other apparatus or different procedures. 1
(ii)	Describe four improvements that could be made to this experiment. You may suggest the use of other apparatus or different procedures. 1

Permission to reproduce items where third-party owned material protected by copyright is included has been sought and cleared where possible. Every reasonable effort has been made by the publisher (UCLES) to trace copyright holders, but if any items requiring clearance have unwittingly been included, the publisher will be pleased to make amends at the earliest possible opportunity.

To avoid the issue of disclosure of answer-related information to candidates, all copyright acknowledgements are reproduced online in the Cambridge International Examinations Copyright Acknowledgements Booklet. This is produced for each series of examinations and is freely available to download at www.cie.org.uk after the live examination series.

Cambridge International Examinations is part of the Cambridge Assessment Group. Cambridge Assessment is the brand name of University of Cambridge Local Examinations Syndicate (UCLES), which is itself a department of the University of Cambridge.