



## UNIVERSITY OF CAMBRIDGE INTERNATIONAL EXAMINATIONS International General Certificate of Secondary Education

BIOLOGY Paper 2 Core		0610/22 May/June 2010
CENTRE NUMBER	CANDIDATE NUMBER	
CANDIDATE NAME		

Candidates answer on the Question Paper.

No Additional Materials are required.

## **READ THESE INSTRUCTIONS FIRST**

Write your Centre number, candidate number and name on all the work you hand in.

Write in dark blue or black pen.

You may use a pencil for any diagrams or graphs.

Do not use staples, paper clips, highlighters, glue or correction fluid.

DO NOT WRITE IN ANY BARCODES.

Answer all questions.

At the end of the examination, fasten all your work securely together.

The number of marks is given in brackets [ ] at the end of each question or part question.

For Exam	iner's Use
1	
2	
3	
4	
5	
6	
7	
8	
9	
Total	

This document consists of **15** printed pages and **1** blank page.



1 Fig.1.1 shows the shells of five molluscs.

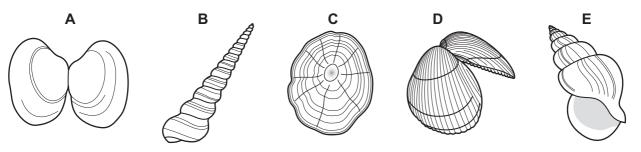


Fig.1.1

Use the key to identify each of the molluscs which normally live inside the shells. Write the name of each mollusc in the correct box of Table 1.1.

As you work through the key, tick  $(\checkmark)$  the boxes in Table 1.1 to show how you identified each mollusc.

## Key

	name of mollusc
1 (a) Shell made of two parts (b) Shell made of one part only	go to 2 go to 3
2 (a) Both shell halves have ridges running down the shell (b) Both shell halves are smooth	Cardium Venerupis
3 (a) Shell tightly coiled (b) Shell conical with no coil	go to 4 Patella
4 (a) Bottom coil less than a quarter of the length of the shell (b) Bottom coil more than half of the length of the shell	Turritella Buccinum

Table 1.1

	1 (a)	1 (b)	2 (a)	2 (b)	3 (a)	3 (b)	4 (a)	4 (b)	name of mollusc
Α									
В									
С									
D									
E									

[4]

[Total: 4]

© UCLES 2010 0610/22/M/J/10

2

(a)	Hur	mans need a supply of mineral salts, such as calcium and iron, in their diet.
	(i)	State a role of calcium ions in the human body.
		[1]
	(ii)	State a role of iron ions in the human body.
		[1]
(b)	Fer	tilisers are used by farmers to increase the growth of crop plants.
	The	e fertilisers contain a mixture of mineral salts.
	(i)	State a use of magnesium ions in a plant.
		[1]
	(ii)	State a use of nitrate ions in a plant.
		[1]
(c)		actory that produces fertilisers is located next to a small river. At the end of each ek its machinery is washed out and the contaminated water is released into the er.
	Sug	ggest what effects this action could have on the plants and animals living in the river.
		[4]
		[Total: 8]

3 A species of plant has white-flowered plants and blue-flowered plants.

If a homozygous white-flowered plant was crossed with a blue-flowered plant, all the seeds produced plants with only blue flowers.

(a) State which flower colour is controlled by the dominant allele and explain your reason for this answer.

[1]

(b) Use the symbols, B and b, to represent the two alleles for flower colours.

(i) State the genotype of each parent plant.

blue-flowered plant

white-flowered plant

[2]

(ii) State the genotype of the offspring.

For Examiner's Use

(iii) Draw a genetic diagram to predict the likely results of a cross between one of the blue-flowered offspring and a white-flowered plant.

......

[1]

Question 3 continues on Page 6

(c) Fig. 3.1 shows a cob of a maize plant.

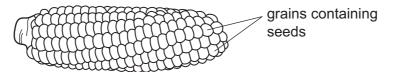


Fig. 3.1

Fig. 3.2 shows the length of the cobs formed by a number of different maize plants.

All the plants were grown from seeds from one original cob.

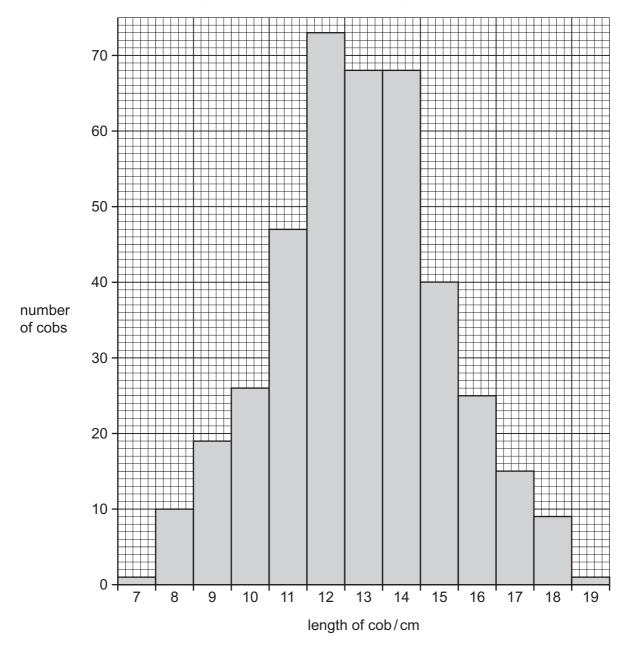


Fig. 3.2

© UCLES 2010 0610/22/M/J/10

(i)	Explain the evidence visible in Fig. 3.2, that shows that this is continuous variation.	For Examiner's Use
	[1]	
(ii)	Suggest three environmental factors that might affect the length of the maize cobs.	
	1.	
	2.	
	3[3]	
(iii)	Explain how the type of variation shown by the maize cobs differs from that shown by the blue and white flowers.	
	[1]	
	[Total 13]	

0610/22/M/J/10

[Turn over

In the Arctic, snowy owls are predators of lemmings. The lemmings eat arctic plants. (a) Draw the food chain for this arctic ecosystem. [1] (b) Fig. 4.1 shows changes in the populations of snowy owls and lemmings over a three year period. 10 5 lemmings 9 8 snowy owls 7 6 3 hundreds number of lemmings 5 of owls per km<sup>2</sup> per km<sup>2</sup> 4 2 3 2 1 – year 2 **–** → year 3 -Fig. 4.1 (i) During the first 10 months of year 1 the lemming population increases slowly at first and then more rapidly. Suggest why the rate of increase becomes greater. (ii) Using information in Fig. 4.1, suggest why the lemming population falls during year 2.

For Examiner's Use

© UCLES 2010 0610/22/M/J/10

	(iii)	Using information in Fig. 4.1, describe and explain how changes in the lemming population affect the snowy owl population.
		[3]
	(iv)	If all the snowy owls were removed from the arctic ecosystem, suggest and explain what effect this would have on the lemming population in the following years.
		[3]
(c)	Len	nmings and snowy owls get their energy from the food they eat.
	(i)	What is the original source of all the energy in this ecosystem?
		[1]
	(ii)	Name the process that first traps this energy.
		[1]
		[Total 12]

[Turn over

**5 (a)** Fig. 5.1 shows the concentration of alcohol in the blood of a person over a number of hours. During this time the person had several alcoholic drinks while eating a meal.

For Examiner's Use

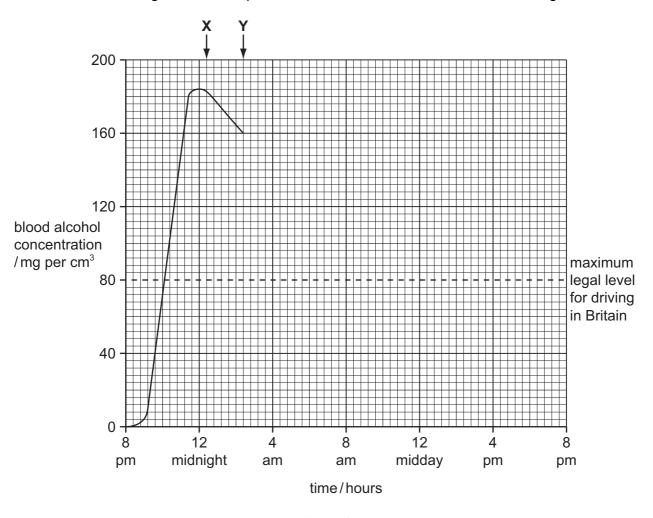


Fig. 5.1

In Britain it is illegal for a person to drive a vehicle with more than 80 mg of alcohol per cm<sup>3</sup> of blood.

(i)	What is the highest concentration of alcohol in the person's blood?	
	mg of alcohol per cm <sup>3</sup> of blood.	[1]
(ii)	The alcohol in the blood is steadily broken down.	

Name the organ of the body that breaks down alcohol.

[1]

- (iii) The alcohol continues to be broken down at the same rate as between **X** and **Y**. Complete the graph, by extending the line, until there is no alcohol in the person's blood.
- (iv) Use the graph to predict when the person would be able to legally drive a vehicle again.

[1]

© UCLES 2010 0610/22/M/J/10

(b) (i)	Alcohol is a depressant drug.  Explain how this could affect the ability of a person to drive a vehicle.
	[2]
(ii)	State a long-term effect alcohol can have on two named organs.
	organ 1
	effect
	organ 2
	effect [2]
(iii)	Describe two social problems that can happen if a person becomes addicted to alcohol.
	1.
	2.
	[2]
	[Total: 10]

[Turn over

For Examiner's Use

[1]

		· -
6	(a)	Define asexual reproduction.
		ro1
		[2]
	(b)	Fig. 6.1 shows a strawberry plant that can reproduce both asexually and sexually.
		strawberry strawberry pip containing a seed
		Fig. 6.1
		(i) Name the type of cell division that happens only during sexual reproduction.
		[1]
		(ii) A farmer decided to increase the number of strawberry plants by asexual rather than sexual reproduction.
		Suggest a biological reason why the farmer may have decided this.

© UCLES 2010 0610/22/M/J/10

(c)	The strawberry flower has five large, white petals. Explain the importance of these petals in the process of reproduction.	For Examiner's Use
	[3]	
(d)	Seeds are often found inside brightly coloured, fleshy fruits.  Describe the advantage of fruits being coloured and fleshy.	
	[2]	
	[Total: 9]	

[Turn over

a) (i) Name the terr environment.	n that is used to describe the maintenance of a constant internal
	[1]
(ii) State two adv	antages to a mammal of maintaining a constant body temperature.
1	
,	
2	[2]
<b>b)</b> Fig. 7.1 shows cheriod of exercise.	anges in a person's body temperature before, during and after a
	40
	39
	38
body temperature	37
/°C	36 -
	35 -
	34
	33 time exercise begins ends
	Fig. 7.1
(i) Using informa	tion from Fig. 7.1, state the normal body temperature of this person.
	°C. [1]
(ii) Explain what i	s meant by the term <i>vasodilation</i> .
	[1]

© UCLES 2010 0610/22/M/J/10

	<b>(</b> i	iv)	Explain how vasodilation affects body temperature.
			[/1]
			[4] [7] [Total: 10]
			[Total. To]
8	(a)	(i)	Name the organ that makes bile.
			[1]
	(	(ii)	State where bile is stored until it is released into the small intestine.
			[1]
	<b>(</b> i	iii)	Name the organ that produces lipase and is joined to the small intestine.
			[1]
	(b)	Des	scribe the roles of bile and of lipase in the digestion of fats.
	ı		
	ļ		
	!		
	i		
	•		[3]
			[Total: 6]

Question 9 is on the next page.

[Turn over

9	(a)	The	air which is inhaled is different from that which is exhaled.				
		Complete the following sentences about these differences.					
		(i)	Inhaled air has more than exhaled air.	[1]			
		(ii)	Exhaled air has more and than inhaled air.	[2]			
		(iii)	Inhaled air usually has a temperature than exhaled air	[1]			
	(b)	One of the gases present in inhaled and exhaled air is carbon dioxide.					
		Describe how you could test exhaled air for carbon dioxide and describe the result if carbon dioxide is present.					
		test					
		resi	ult	[2]			
	(c)	Gases enter and leave the blood by diffusion. Define diffusion.					
				[2]			
			[Tota	l: 8]			

For Examiner's Use

Permission to reproduce items where third-party owned material protected by copyright is included has been sought and cleared where possible. Every reasonable effort has been made by the publisher (UCLES) to trace copyright holders, but if any items requiring clearance have unwittingly been included, the publisher will be pleased to make amends at the earliest possible opportunity.

University of Cambridge International Examinations is part of the Cambridge Assessment Group. Cambridge Assessment is the brand name of University of Cambridge Local Examinations Syndicate (UCLES), which is itself a department of the University of Cambridge.