

UNIVERSITY OF CAMBRIDGE INTERNATIONAL EXAMINATIONS International General Certificate of Secondary Education

	CANDIDATE NAME		
	CENTRE NUMBER	CANDIDATE NUMBER	
* 2 8 5 6 9 0	BIOLOGY Paper 2 Core		0610/23 May/June 2013 1 hour 15 minutes
0 2 0 5 2		wer on the Question Paper. aterials are required.	

READ THESE INSTRUCTIONS FIRST

Write your Centre number, candidate number and name on all the work you hand in.

Write in dark blue or black pen.

You may use a pencil for any diagrams or graphs.

Do not use staples, paper clips, highlighters, glue or correction fluid.

DO NOT WRITE IN ANY BARCODES.

Answer all questions.

Electronic calculators may be used.

You may lose marks if you do not show your working or if you do not use appropriate units.

At the end of the examination, fasten all your work securely together. The number of marks is given in brackets [] at the end of each question or part question.

This document consists of 19 printed pages and 1 blank page.



- 1 Flowering plants are classified into two groups, the monocotyledons and the eudicotyledons (dicotyledons).
 - (a) Complete Table 1.1 to show differences between these two groups.

Table 1.1

	monocotyledons	eudicotyledons
number of cotyledons in seed		
pattern of veins in leaf		
number of flower parts e.g. petals		

[4]

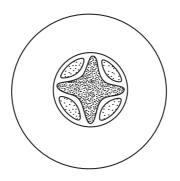
For

Examiner's Use

(b) State two environmental stimuli that flowering plants can detect.

1	
2	 [2]

(c) Fig. 1.1 shows a cross section of part of a eudicotyledonous (dicotyledonous) plant as seen through a microscope.





(i) Name the part of a plant through which the section has been cut.

(ii) On Fig. 1.1, draw a line to label the phloem tissue and a line to label the xylem

Label the phloem and xylem tissues.

tissue.

[2]

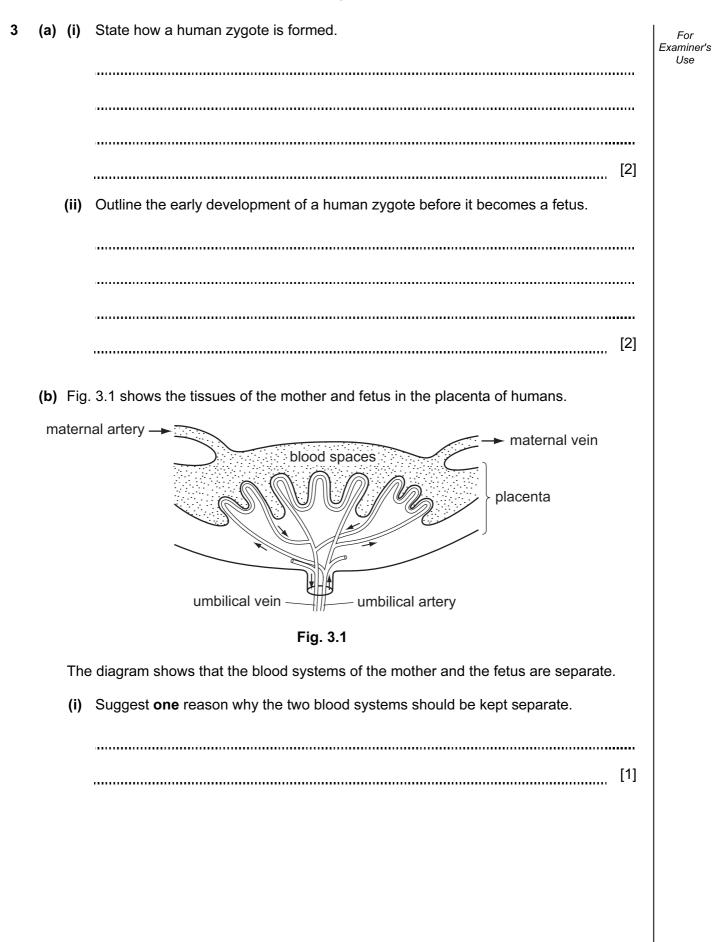
(iii)	Describe two functions of xylem tissue.	For Examiner's
	1	Examiner's Use
	2	
	[2]	
	[Total: 11]	

2 State **and** explain **two** ways in which the use of agricultural machinery and fertilisers have helped to increase food production.

For Examiner's Use

agricultural machinery

1	
-	
2	
fertil	lisers
1	
2	
	[6]
	[Total: 6]



5

	(ii)	i) The placenta is often described as "a small intestine, a lung and a kidney".			
	Explain how the placenta functions like each of these organs.				
	small intestine				
		lung			
		kidney			
		[6]			
(c)	Des her	scribe two ways in which a pregnant mother could help the healthy development of fetus.			
	1				
	2				
		[2]			
		[Total: 13]			

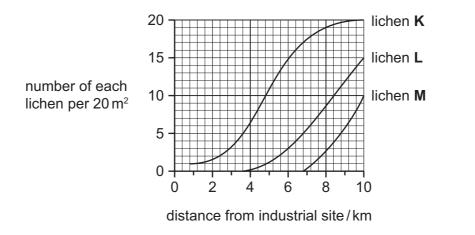
Question 4 begins on page 8.

4 (a) Sulfur dioxide is a pollutant gas produced when some types of fossil fuel are burnt.
Describe three undesirable effects of sulfur dioxide pollution.

1 ______ 2 _____ 3 ______ [3]

(b) Sulfur dioxide in the air can affect a type of organism called a lichen.

Fig. 4.1 shows the numbers of three types of lichen, K, L and M, growing near to an industrial site that releases sulfur dioxide.





(i) State which type of lichen grows closest to the industrial site.

(ii) State which types of lichen you would expect to find growing 5 km from the industrial site.

[1]

8

For Examiner's Use

(iii)	Explain which type of lichen is most affected by the sulfur dioxide.	For Examiner's Use
	[2]	
(iv)	Calculate how many lichen plants you would expect to find in a 20m^2 area at 10km from the industrial site.	
	Show your working.	
	lichen plants [2]	
	[Total: 9]	

- (a) An investigation was carried out by a student on the effect of temperature on the 5 digestion of fat by an enzyme. Examiner's
 - (i) Name an enzyme that digests fats.

[1]

For

Use

(ii) One product of fat digestion is fatty acids.

Name the other product.

[1]

Six test-tubes containing the same volume of olive oil and the enzyme solution were set up.

One drop of an indicator was added to each test-tube.

The six test-tubes were labelled and placed in separate water baths at different temperatures.

The indicator was blue at the start and changed to yellow when the pH fell to pH 5 or below.

The time for the contents of each test-tube to turn yellow was recorded.

(iii) Suggest why the pH of the mixture would fall as digestion takes place.

[1]

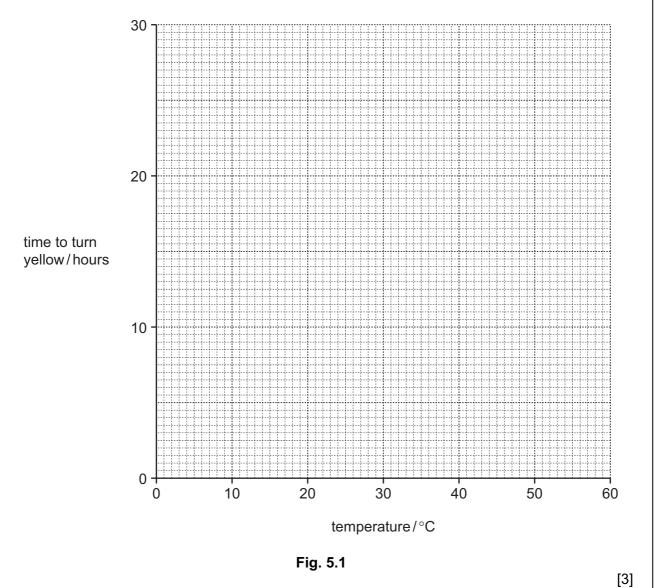
Question 5 continues on page 12.

(b) Table 5.1 shows the results of this investigation.

temperature / °C	time to turn yellow / hours
5	23
15	14
25	8
35	5
45	15
55	29

Table 5.1

(i) Plot the results on Fig. 5.1.



For Examiner's Use

	(ii)	State the temperature at which the reaction was fastest (optimum temperature).	For Examiner's
		[1]	Use
(c)	And	other student repeated the investigation.	
	Thi	s student added bile to each test-tube, as well as the enzyme.	
	(i)	Explain the function of bile in the digestion of fat.	
		[3]	
	(ii)	Predict the results of the second investigation.	
		Include in your answer a reference to rate of reaction and optimum temperature.	
		[2]	
		[Total: 12]	

6	Complete the sentences about respiration by writing the most appropriate word(s) in each space.	For Examiner's Use
	Respiration in living cells is a series of chemical reactions that release energy. These	
	chemical reactions are speeded up by	
	If a yeast cell does not have enough oxygen it may carry out	
	respiration. In this process and carbon dioxide are	

14

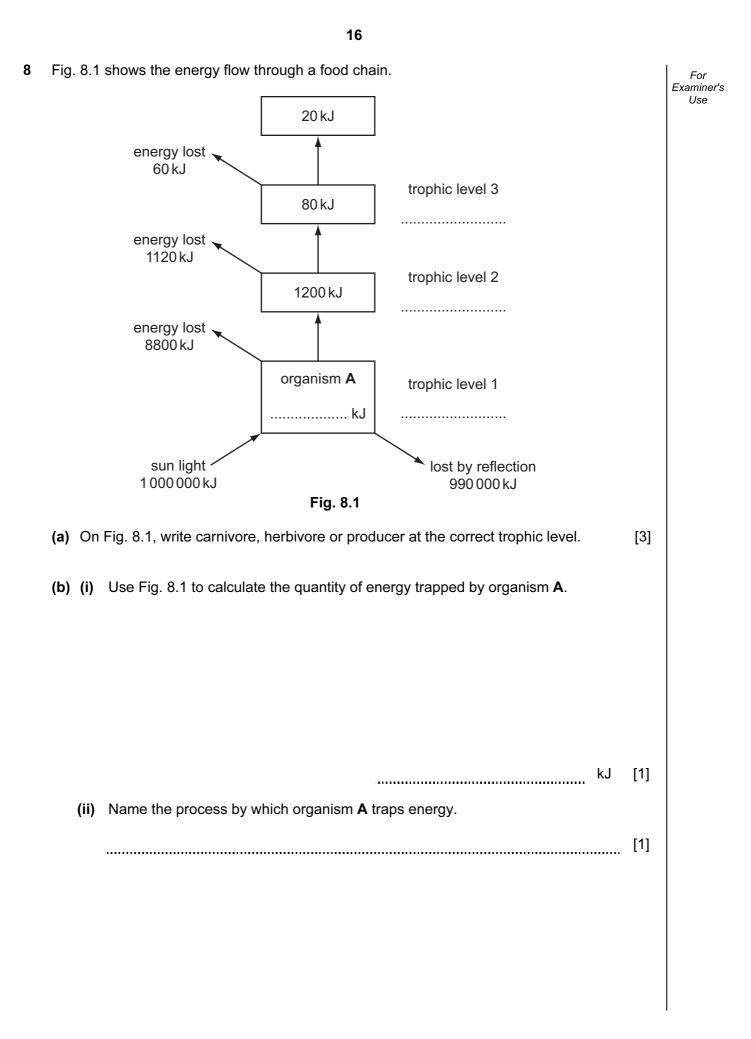
In humans, when muscle cells do not have enough oxygen during exercise,

is broken down into	[6	5]

formed. This type of respiration in yeast is used by humans in

[Total: 6]

7	(a)	Ani	mals such as birds and mammals can help in the dispersal of fruits and seeds.	For Examiner's
		(i)	Seeds develop from ovules.	Use
			Name the structure from which fruits develop.	
			[1]	
		(ii)	State three features of fruits that would help their dispersal by animals.	
			1	
			2	
			3	
			[3]	
		(iii)	Name one other mechanism of fruit or seed dispersal.	
			[1]	
	(b)	De	scribe one way in which insects can help in the life cycle of a flowering plant.	
			[2]	
			[Total: 7]	



State two ways by which energy is lost at each trophic level.	For Examiner's
1	Use
2	
[2]	
[Total: 7]	
	1 2 [2]

9 Fig. 9.1 shows changes in the relative concentrations of four substances in the blood plasma. These changes happen when the blood flows through the renal artery, the capillaries in the kidney and the renal vein.

For Examiner's Use

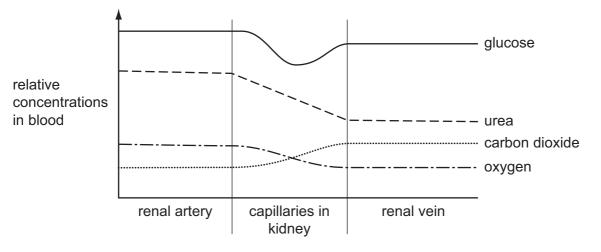



Fig. 9.1

(a) Explain the difference in the concentration of urea in the renal vein and in the renal artery.



(b) Explain the differences in the concentration of oxygen **and** carbon dioxide shown in Fig. 9.1.

[3]

(c)	Describe and explain the changes in glucose concentration shown in Fig. 9.1.	For Examiner's Use
	[3]	
	[Total: 9]	

BLANK PAGE

Permission to reproduce items where third-party owned material protected by copyright is included has been sought and cleared where possible. Every reasonable effort has been made by the publisher (UCLES) to trace copyright holders, but if any items requiring clearance have unwittingly been included, the publisher will be pleased to make amends at the earliest possible opportunity.

University of Cambridge International Examinations is part of the Cambridge Assessment Group. Cambridge Assessment is the brand name of University of Cambridge Local Examinations Syndicate (UCLES), which is itself a department of the University of Cambridge.