



Cambridge International Examinations

Cambridge International General Certificate of Secondary Education

CANDIDATE NAME					
CENTRE NUMBER			CANDIDATE NUMBER		

CHEMISTRY 0620/62

Paper 6 Alternative to Practical

May/June 2015

1 hour

Candidates answer on the Question Paper.

No Additional Materials are required.

MODIFIED LANGUAGE

READ THESE INSTRUCTIONS FIRST

Write your Centre number, candidate number and name on all the work you hand in.

Write in dark blue or black pen.

You may use an HB pencil for any diagrams or graphs.

Do not use staples, paper clips, glue or correction fluid.

DO **NOT** WRITE IN ANY BARCODES.

Answer all questions.

Electronic calculators may be used.

You may lose marks if you do not show your working or if you do not use appropriate units.

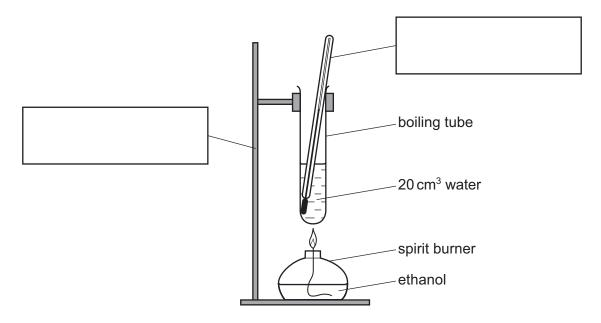
At the end of the examination, fasten all your work securely together.

The number of marks is given in brackets [] at the end of each question or part question.

The syllabus is approved for use in England, Wales and Northern Ireland as a Cambridge International Level 1/Level 2 Certificate.



1 A student did an experiment to measure the energy produced by burning ethanol. The apparatus used is shown.



The ethanol was burned for one minute. The temperature of the water was then measured and recorded.

(a)	Complete the boxes to name the pieces of apparatus.	[2]
(b)	Give three other measurements the student should have taken.	
	1	
	2	
	3	 [3]
		•
(c)	The experiment was repeated using 40 cm³ of water. What effect would this have on the results?	
		[1]
(d)	Another student did this experiment using a copper can instead of a boiling tube. Give one advantage of this change to the apparatus.	
		[1]

[Total: 7]

2 A student prepared some crystals of chromium(III) nitrate, Cr(NO₃)₃.6H₂O. The following extract was taken from his practical notes.

Making chromium(III) nitrate crystals

- Step 1 I poured 50 cm³ of acid into a beaker. Solid chromium(III) oxide was then added a little at a time and the mixture stirred.
- Step 2 When no more chromium(III) oxide reacted I separated the mixture and collected the solution in an evaporating dish.
- Step 3 I boiled the solution strongly for ten minutes.

(a)	Nar	me the acid used in this preparation. [1]
(b)	Wha	at would be used in Step 1 to add the chromium(III) oxide to the acid,
	(ii)	stir the mixture?
(c)	Nar	me the separation method used in Step 2.
(d)	(i)	Suggest what was left in the evaporating dish at the end of Step 3.
	(ii)	How should the student have changed the method in Step 3 to obtain pure, dry crystals of chromium(III) nitrate?
		[3]

[Total: 8]

- aqueous potassium hydroxide,
- octane,
- pure water.

Outline tests you would do to identify and distinguish the liquid in each bottle.

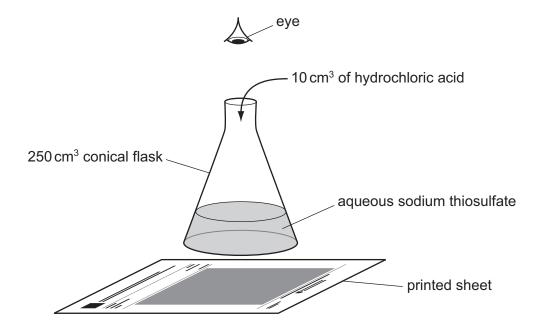
liquid	test	result
aqueous potassium hydroxide		
octane		
pure water		

[6]

[Total: 6]

4 A student investigated the rate of reaction between hydrochloric acid and aqueous sodium thiosulfate. When these chemicals react they form a precipitate which makes the solution go cloudy. The formation of this precipitate can be used to show how fast the reaction proceeds.

Five experiments were done using the apparatus shown below.



(a) Experiment 1

Using a measuring cylinder, 50 cm³ of aqueous sodium thiosulfate was poured into a conical flask. The conical flask was placed on a printed sheet of paper.

10 cm³ of the hydrochloric acid was added to the solution in the conical flask and the stop clock started.

The time taken for the printed words to disappear from view was measured.

(b) Experiment 2

Using a measuring cylinder, $40 \, \text{cm}^3$ of aqueous sodium thiosulfate was poured into a conical flask, followed by $10 \, \text{cm}^3$ of distilled water. The conical flask was placed on the printed sheet. $10 \, \text{cm}^3$ of the hydrochloric acid was added to the solution in the conical flask and the stop clock started.

The time taken for the printed words to disappear from view was measured.

(c) Experiment 3

Experiment 2 was repeated using 35 cm³ of aqueous sodium thiosulfate and 15 cm³ of distilled water.

(d) Experiment 4

Experiment 2 was repeated using 30 cm³ of aqueous sodium thiosulfate and 20 cm³ of distilled water.

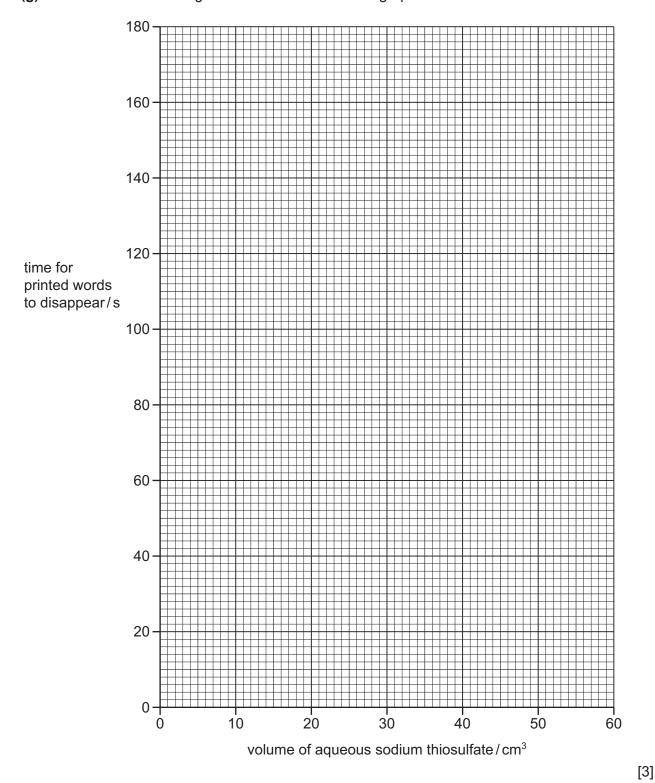
(e) Experiment 5

Experiment 2 was repeated using 20 cm³ of aqueous sodium thiosulfate and 30 cm³ of distilled water.

(f) Use the stop clock diagrams to record the times in the table. Complete the table.

Experiment number	ment per volume of aqueous sodium thiosulfate / cm³ volume of distilled water / cm³ stop clock diagram		time for printed words to disappear/s	
1			seconds 0 15 15 15 minutes	
2			45 15 15 15	
3			45 15 5 15	
4			45 15 15 15	
5			45 15 15	

(g) Plot the results on the grid and draw a smooth line graph.



h) (i) From your graph, deduce the time for the printed words to disappear if Experiment 2 was repeated using 25 cm³ of aqueous sodium thiosulfate and 25 cm³ of distilled water. Show clearly on the grid how you worked out your answer.

.....[3

(ii) Sketch **on the grid** the curve you would expect if the experiments were repeated at a lower temperature. Label this curve 'lower temperature'. [1]

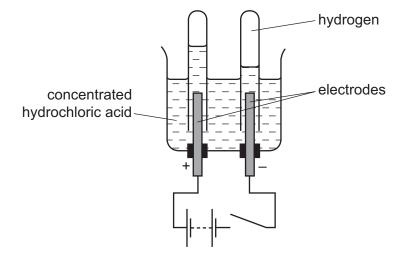
(i)	(i)	In which experiment was the rate of reaction greatest?	[1]
	(ii)	Explain why the rate of reaction was greatest in this experiment.	
(j)	A s	tudent did a sixth experiment using 60 cm³ of aqueous sodium thiosulfate.	
	Wh	ny would this not be an appropriate volume to use in this series of experiments?	
			[2]
(k)	Sug	ggest and explain the effect of	
	(i)	using a burette to measure the volume of the hydrochloric acid,	
			[2]
	(ii)	using a 100 cm ³ conical flask.	
			[2]
		[Total	al: 19]

5 A mixture of two salts, **J** and **K**, was analysed. **J** was ammonium iodide which is water soluble and **K** is insoluble.

The tests on the mixture, and some of the observations are in the following table. Complete the observations in the table.

	tests	observations
(a)	Appearance of the mixture.	white solid
_	tilled water was added to the mixture. e mixture was shaken and filtered.	
test	s on the filtrate	
	e solution was divided into two all portions in two test-tubes.	
(b)	To the first portion of the solution, aqueous sodium hydroxide was added. The mixture was heated gently and the gas evolved was tested with pH indicator paper.	[2]
(c)	To the second portion of the solution, dilute nitric acid and aqueous silver nitrate solution were added.	[2]
test	s on the residue	
(d)	Dilute hydrochloric acid was added to the residue in a test-tube. The gas given off was tested.	rapid effervescence limewater turned milky
	Dilute sulfuric acid was added to the solution formed.	white precipitate formed
	(e) What is the pH value of the gas o	given off in test (b) ?
(f) Identify the gas given off in test (d).		
		[2]

6 Concentrated hydrochloric acid was electrolysed.



Hydrogen gas formed at the cathode (negative electrode).

(a)	Nar	me a suitable metal to use for the electrodes.	
			[1
(b)	Wh	y does hydrogen form at the negative electrode?	
			[1
(c)	(i)	Identify the gas given off at the anode (positive electrode).	
			[1
	(ii)	Give a test for this gas.	
		test	
		result	
			[2
(d)	_	ggest why the volume of gas formed at the positive electrode is less than the volume of lrogen.	
			[1

[Total: 6]

Tonic water is a solution containing citric acid. The concentration of the acid can be determined

7 Tonic Water

by reaction with aqueous potassium hydroxide solution. Plan an investigation to show which of two different brands of colourless tonic water, Tastyton and Slimton, contains the highest concentration of citric acid. You can use common laboratory apparatus and chemicals.
[6]
[Total: 6]

BLANK PAGE

Permission to reproduce items where third-party owned material protected by copyright is included has been sought and cleared where possible. Every reasonable effort has been made by the publisher (UCLES) to trace copyright holders, but if any items requiring clearance have unwittingly been included, the publisher will be pleased to make amends at the earliest possible opportunity.

To avoid the issue of disclosure of answer-related information to candidates, all copyright acknowledgements are reproduced online in the Cambridge International Examinations Copyright Acknowledgements Booklet. This is produced for each series of examinations and is freely available to download at www.cie.org.uk after the live examination series.

Cambridge International Examinations is part of the Cambridge Assessment Group. Cambridge Assessment is the brand name of University of Cambridge Local Examinations Syndicate (UCLES), which is itself a department of the University of Cambridge.