



## UNIVERSITY OF CAMBRIDGE INTERNATIONAL EXAMINATIONS International General Certificate of Secondary Education

CANDIDATE NAME						
CENTRE NUMBER				CANDIDATE NUMBER		

968754692

MATHEMATICS

Paper 4 (Extended) May/June 2013

2 hours 30 minutes

0580/43

Candidates answer on the Question Paper.

Additional Materials: Electronic calculator Geometrical instruments

Tracing paper (optional)

## **READ THESE INSTRUCTIONS FIRST**

Write your Centre number, candidate number and name on all the work you hand in.

Write in dark blue or black pen.

You may use a pencil for any diagrams or graphs.

Do not use staples, paper clips, highlighters, glue or correction fluid.

DO NOT WRITE IN ANY BARCODES.

Answer all questions.

If working is needed for any question it must be shown below that question.

Electronic calculators should be used.

If the degree of accuracy is not specified in the question, and if the answer is not exact, give the answer to three significant figures. Give answers in degrees to one decimal place.

For  $\pi$ , use either your calculator value or 3.142.

At the end of the examination, fasten all your work securely together.

The number of marks is given in brackets [ ] at the end of each question or part question.

The total of the marks for this paper is 130.

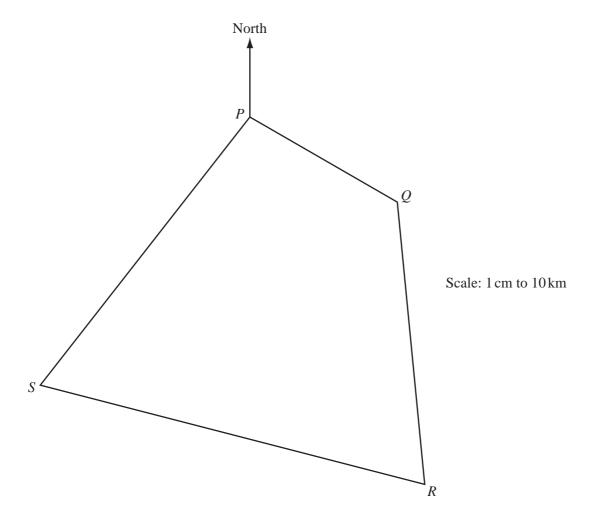
For
Examiner
IIco

(a)	They share it in the ratio 5:1. Ali receives \$2345.		
	Calculate the total amount.		
		Answer(a) \$	[2]
<b>(b)</b>	Ali uses 11% of his \$2345 to buy a televisio	n.	
	Calculate the cost of the television.		
		Answer(b) \$	[2]
(c)	A different television costs \$330.		
	(i) Ben buys one in a sale when this cost is	s reduced by 15%.	
	How much does Ben pay?		
		<i>Answer(c)</i> (i) \$	[2]
	(ii) \$330 is 12% less than the cost last year		
	Calculate the cost last year.		
		<i>Answer(c)</i> (ii) \$	[3]

	Answer(e) % [3	3]				
	Calculate Ali's percentage loss.					
(e)	Ali also buys a computer for \$325. He later sells this computer for \$250.					
	Answer(d) \$ [3	3]				
	Calculate the total amount in the account at the end of 5 years.					
	Calculate the total amount in the account at the end of 3 years.					
( <b>d</b> )	Ali invests \$1500 of his share in a bank account.  The account pays compound interest at a rate of 2.3% per year.					

## 2 (a) In this question show all your construction arcs and use only a ruler and compasses to draw the boundaries of your region.

This scale drawing shows the positions of four towns, P, Q, R and S, on a map where 1 cm represents 10 km.



A nature reserve lies in the quadrilateral *PQRS*. The boundaries of the nature reserve are:

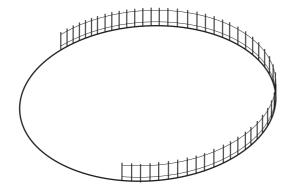
- equidistant from Q and from R
- equidistant from *PS* and from *PQ*
- $60 \,\mathrm{km}$  from R
- along QR.
- (i) Shade the region which represents the nature reserve. [7]
- (ii) Measure the bearing of S from P.

*Answer*(*a*)(ii) ...... [1]

- **(b)** A circular lake in the nature reserve has a radius of 45 m.
  - (i) Calculate the area of the lake.



(ii)



NOT TO SCALE

A fence is placed along part of the circumference of the lake. This arc subtends an angle of  $210^{\circ}$  at the centre of the circle.

Calculate the length of the fence.

Answer(b)(ii) ...... m [2]

3

(a)	Luk	wants to buy x goats and y sheep.	
	(i)	He wants to buy at least 5 goats.	
		Write down an inequality in x to represent this condition.	
		Answer(a)(i)	1]
	(ii)	He wants to buy at least 11 sheep.	
		Write down an inequality in y to represent this condition.	
		Answer(a)(ii) [	1]
(	(iii)	He wants to buy at least 20 animals.	
		Write down an inequality in $x$ and $y$ to represent this condition.	
		Answer(a)(iii) [	1]
(b)		ats cost \$4 and sheep cost \$8. maximum Luk can spend is \$160.	
	Wri	te down an inequality in x and y and show that it simplifies to $x + 2y \le 40$ .	
	Ans	wer(b)	

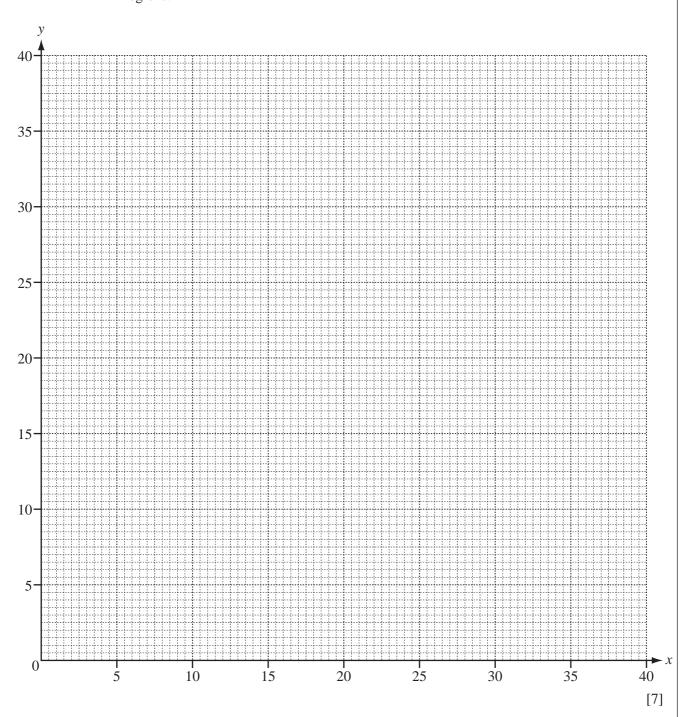
[1]

For

Examiner's Use

(c) (i) On the grid below, draw four lines to show the four inequalities and shade the **unwanted** regions.

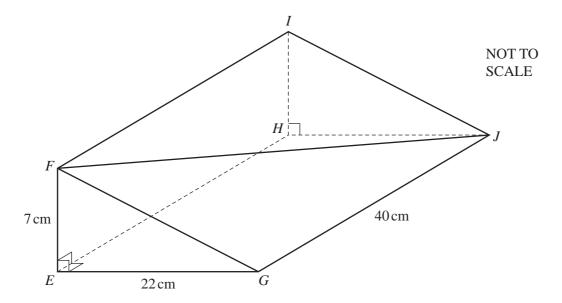
For Examiner's Use



(ii) Work out the maximum number of animals that Luk can buy.

4

For Examiner's Use



*EFGHIJ* is a solid metal prism of length 40 cm. The cross section *EFG* is a right-angled triangle. EF = 7 cm and EG = 22 cm.

(a) Calculate the volume of the prism.

			2	
Answer(	a	)	cm <sup>3</sup>	2

**(b)** Calculate the length *FJ*.

$$Answer(b) FJ = \dots cm [4]$$

For

(c)	Cal	culate the angle between $FJ$ and the base $EGJH$ of the prism.	For Examiner's
			Use
		Answer(c)[3]	
(d)	The	prism is melted and made into spheres.	
		h sphere has a radius 1.5 cm.	
	Woı	rk out the greatest number of spheres that can be made.	
		e volume, V, of a sphere with radius r is $V = \frac{4}{3}\pi r^3$ .]	
	[	3	
		<i>Answer(d)</i> [3]	
(e)	(i)	A right-angled triangle is the cross section of another prism.  This triangle has height 4.5 cm and base 11.0 cm.	
		Both measurements are correct to 1 decimal place.	
		Calculate the upper bound for the area of this triangle.	
		Calculate the upper bound for the area of this triangle.	
		$Answer(e)(i) \dots cm^{2} [2]$	
	(••\		
	(ii)	Write your answer to <b>part</b> (e)(i) correct to 4 significant figures.	
		$Answer(e)(ii) \dots cm^2 [1]$	

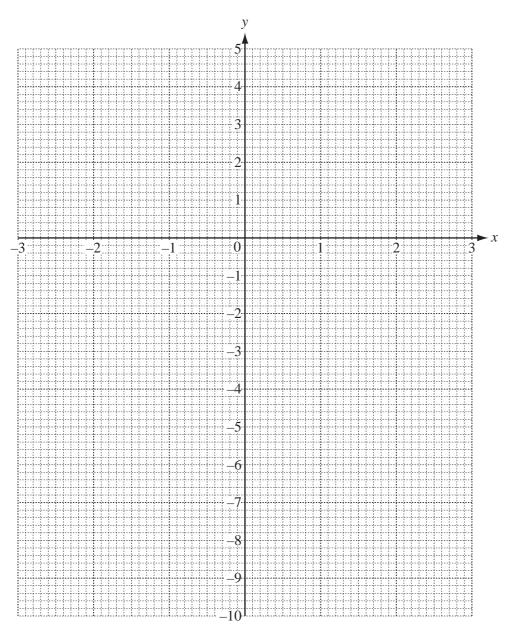
5 (a) Complete this table of values for the function  $f(x) = \frac{1}{x} - x^2$ ,  $x \ne 0$ .

For
Examiner's
Use

х	-3	-2	-1	-0.5	-0.2	0.2	0.5	1	2	3
f(x)	-9.33	-4.5	-2	-2.25		4.96			-3.5	-8.67

[3]

**(b)** Draw the graph of  $f(x) = \frac{1}{x} - x^2$  for  $-3 \le x \le -0.2$  and  $0.2 \le x \le 3$ .

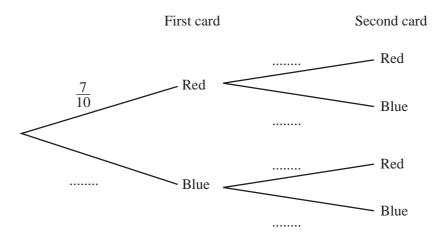


[5]

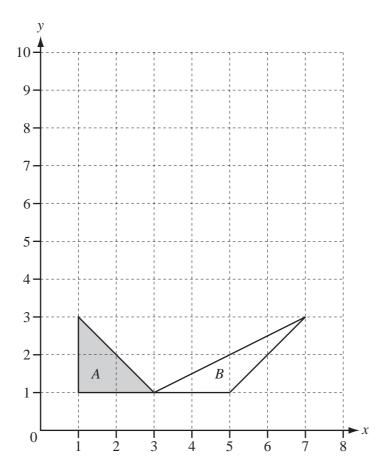
(c)	Use your graph to solve $f(x) = -3$ .
	Answer(c) $x = \dots$ or $x = \dots$ [3]
( <b>d</b> )	By drawing a suitable line on your graph, solve the equation $f(x) = 2x - 2$ .
	Answer(d) $x = \dots$ or $x = \dots$ [3]
(e)	By drawing a suitable tangent, work out an estimate of the gradient of the curve at the point where $x = -2$ .
	You must show your working.
	Answer(e)

[3]

- 6 In a box there are 7 red cards and 3 blue cards.A card is drawn at random from the box and is not replaced.A second card is then drawn at random from the box.
  - (a) Complete this tree diagram.



**(b)** Work out the probability that the two cards are of different colours. Give your answer as a fraction.



- (a) (i) Draw the image of shape A after a stretch, factor 3, x-axis invariant. [2]
  - (ii) Write down the matrix representing a stretch, factor 3, x-axis invariant.

$$Answer(a)$$
(ii)  $\left( \right)$  [2]

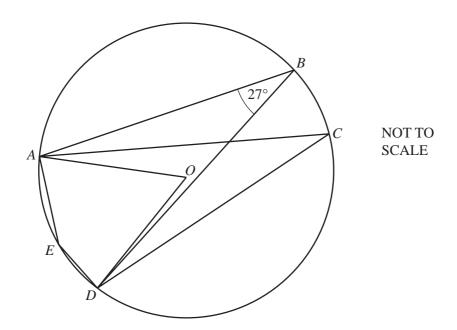
(b) (i) Describe fully the **single** transformation which maps shape A onto shape B.

(ii) Write down the matrix representing the transformation which maps shape A onto shape B.

Answer(b)(ii)  $\left( \right)$  [2]

8 (a)

For Examiner's Use



A, B, C, D and E are points on the circle centre O. Angle  $ABD = 27^{\circ}$ .

Find

(i) angle ACD,

$$Answer(a)(i) Angle ACD = \dots [1]$$

(ii) angle AOD,

$$Answer(a)$$
(ii) Angle  $AOD = \dots$  [1]

(iii) angle AED.

**(b)** 

$$Answer(a)(iii)$$
 Angle  $AED = ....$  [1]

NOT TO 67° **SCALE** 100° 45 cm 32 cm

The diagram shows quadrilateral KLMN.

KL = 45 cm, LN = 32 cm, angle  $KLN = 100^{\circ}$  and angle  $NLM = 67^{\circ}$ .

(i)	Calculate	the	length	KN
(1)	Calculate	uic	ichgui	IXIV.

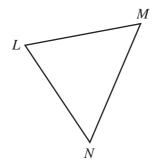
$$Answer(b)(i) KN = .... cm [4]$$

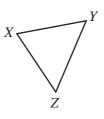
(ii) The area of triangle LMN is  $324 \, \text{cm}^2$ .

Calculate the length *LM*.

$$Answer(b)(ii) LM = \dots cm [3]$$

(iii) Another triangle *XYZ* is mathematically similar to triangle *LMN*.





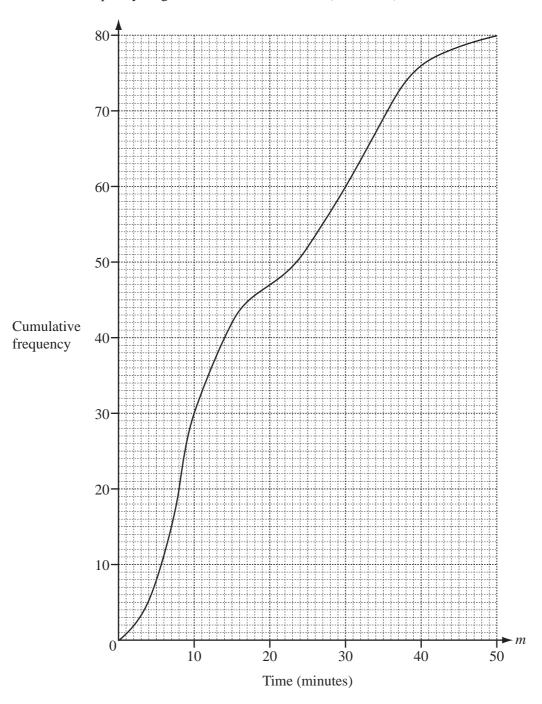
NOT TO SCALE

 $XZ = 16 \,\mathrm{cm}$  and the area of triangle *LMN* is  $324 \,\mathrm{cm}^2$ .

Calculate the area of triangle XYZ.

Answer(b)(iii) ...... cm<sup>2</sup> [2]

9 Sam asked 80 people how many minutes their journey to work took on one day. The cumulative frequency diagram shows the times taken (*m* minutes).



- (a) Find
  - (i) the median,

*Answer(a)*(i) ..... min [1]

(ii) the lower quartile,

Answer(a)(ii) ..... min [1]

(iii) the inter-quartile range.

Answer(a)(iii) ..... min [1]

**(b)** One of the 80 people is chosen at random.

Find the probability that their journey to work took more than 35 minutes. Give your answer as a fraction.

(c) Use the cumulative frequency diagram to complete this frequency table.

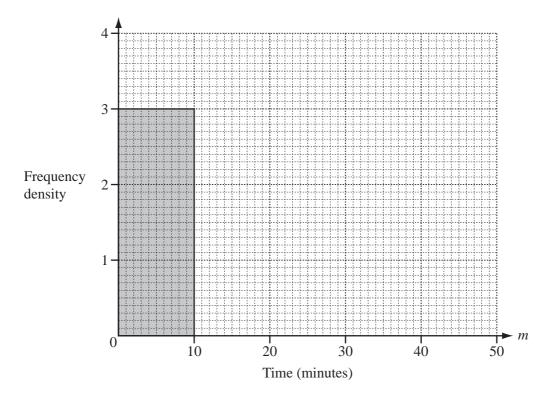
Time ( <i>m</i> minutes)	$0 < m \le 10$	$10 < m \le 15$	$15 < m \le 30$	$30 < m \le 40$	$40 < m \le 50$
Frequency	30	12	18		

[2]

(d) Using mid-interval values, calculate an estimate of the mean journey time for the 80 people.

*Answer(d)* ..... min [3]

(e) Use the table in **part** (c) to complete the histogram to show the times taken by the 80 people. One column has already been completed for you.



[5]

10	(a)	(i)	Solve	2(3x -	-7) = 13.
10	(a)	(1)	DOLVC	2(3x)	- <i>1)</i> - 13.

(ii) Solve by factorising  $x^2 - 7x + 6 = 0$ .

*Answer*(*a*)(ii) 
$$x = \dots$$
 or  $x = \dots$  [3]

(iii) Solve  $\frac{3x-2}{5} + \frac{x+2}{10} = 4$ .

(b) 
$$1^2 = 1$$
  
 $1^2 + 2^2 = 5$   
 $1^2 + 2^2 + 3^2 = 14$   
 $1^2 + 2^2 + 3^2 + 4^2 = 30$ 

$$1^2 + 2^2 + 3^2 + 4^2 + \dots + n^2 = an^3 + bn^2 + \frac{n}{6}$$

Work out the values of a and b.

$$Answer(b) a = \dots$$

## **BLANK PAGE**

Permission to reproduce items where third-party owned material protected by copyright is included has been sought and cleared where possible. Every reasonable effort has been made by the publisher (UCLES) to trace copyright holders, but if any items requiring clearance have unwittingly been included the publisher will be pleased to make amends at the earliest possible opportunity.

University of Cambridge International Examinations is part of the Cambridge Assessment Group. Cambridge Assessment is the brand name of University of Cambridge Local Examinations Syndicate (UCLES), which is itself a department of the University of Cambridge.