



UNIVERSITY OF CAMBRIDGE INTERNATIONAL EXAMINATIONS International General Certificate of Secondary Education

CANDIDATE NAME		
CENTRE NUMBER	CANDIDATE NUMBER	

0 9 6 8 5 1 3 8 9 5

CAMBRIDGE INTERNATIONAL MATHEMATICS

0607/11

Paper 1 (Core)

May/June 2013

45 minutes

Candidates answer on the Question Paper

Additional Materials:

Geometrical Instruments

READ THESE INSTRUCTIONS FIRST

Write your Centre number, candidate number and name on all the work you hand in.

Write in dark blue or black pen.

Do not use staples, paper clips, highlighters, glue or correction fluid.

You may use a pencil for any diagrams or graphs.

DO **NOT** WRITE IN ANY BARCODES.

Answer all the questions.

CALCULATORS MUST NOT BE USED IN THIS PAPER.

All answers should be given in their simplest form.

You must show all the relevant working to gain full marks and you will be given marks for correct methods even if your answer is incorrect.

The number of marks is given in brackets [] at the end of each question or part question.

The total number of marks for this paper is 40.

Formula List

Area, A, of triangle, base b, height h. $A = \frac{1}{2}bh$

Area, A, of circle, radius r. $A = \pi r^2$

Circumference, C, of circle, radius r. $C = 2\pi r$

Curved surface area, A, of cylinder of radius r, height h. $A = 2\pi rh$

Curved surface area, A, of cone of radius r, sloping edge l. $A = \pi rl$

Curved surface area, A, of sphere of radius r. $A = 4\pi r^2$

Volume, V, of prism, cross-sectional area A, length l. V = Al

Volume, V, of pyramid, base area A, height h. $V = \frac{1}{3}Ah$

Volume, V, of cylinder of radius r, height h. $V = \pi r^2 h$

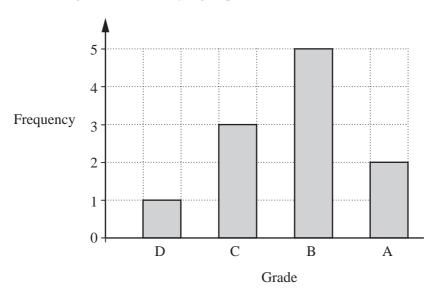
Volume, V, of cone of radius r, height h. $V = \frac{1}{3}\pi r^2 h$

Volume, V, of sphere of radius r. $V = \frac{4}{3}\pi r^3$

1			10	30	60	61	63	65	69		For Examiner's Use
	Using	g only numbers fron	n the li	st abov	e, write	e down					
	(a)	a multiple of 7,									
	(b)	a prime number,				Ansv	ver (a)			 [1]	
	(c)	the lowest common	n mult	iple of 2	20 and		ver (b)	••••••		 [1]	
						Ansv	ver (c)			 [1]	
2	Write	$\frac{1}{4}$ as									
	(a)	a decimal,									
						Ansv	ver (a)			 [1]	
	(b)	a percentage.									
						Ansv	ver (b)			 [1]	

3 The bar chart shows the grades obtained by a group of students in an examination.

For Examiner's Use



(a) How many students achieved an A grade?

Answer (a) [1]

(b) Write down the modal grade.

Answer (b) [1]

(c) How many students were there altogether?

Answer (c) [1]

(d) How many more students achieved a B grade than a D grade?

Answer (d) [1]

For Examiner's Use

4	Ahmed earns \$2500 in Ma In June, he earns 2% more	ıy. c.			
	Work out how much he ea	erns in June.			
			Answer \$		[2]
-					
5					
			-		
		iiiiii	iiii	ii	
	This shape is drawn on a on	e-centimetre square	grid.		
	(a) Find the perimeter of	this shape.			
			Answer (a)	cm	[1]
	(b) Work out the area of	this shape.			
			Answer (b)	cm ²	[1]

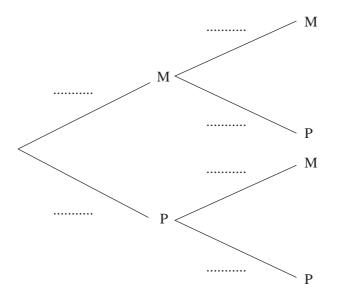
A box of chocolates contains 4 milk chocolates (M) and 6 plain chocolates (P). One chocolate is chosen at random and is not replaced. A second chocolate is chosen at random.	For Examiner's Use
--	--------------------------

Find the probability that the first chocolate chosen is a milk chocolate. (a)

Answer ((a)	[1	-

Complete the tree diagram. **(b)**

6

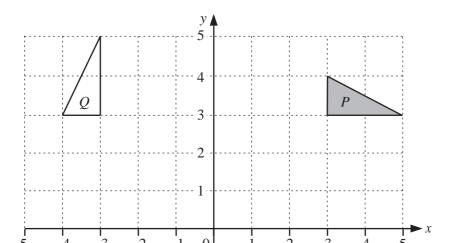


[3]

Find the probability that **both** of the chocolates chosen are milk chocolates. (c)

Answer (c)	[2]	1

7

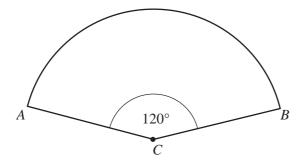


For Examiner's Use

Describe fully the **single** transformation which maps triangle P onto triangle Q.

[3]

8



NOT TO SCALE

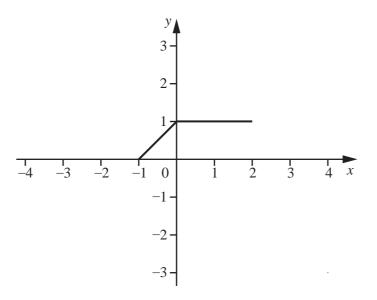
ABC is a sector of a circle with **circumference** 300 cm. Angle ACB is 120° .

Find the length of the arc AB.

Answer cm [2]

9 The diagram shows the graph of the function y = f(x) for $-1 \le x \le 2$.





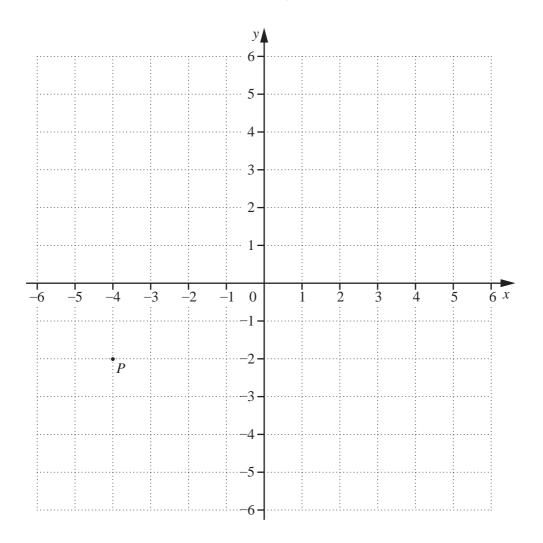
- (a) On the diagram, draw the graph of y = f(x + 3). [1]
- **(b)** On the diagram, draw the graph of y = f(x) 2. [1]
- (c) Describe the **single** transformation that maps y = f(x) onto y = f(x) 2.

Answer (c) [2]

10

For Examiner's Use

[1]



The diagram shows the point P(-4, -2).

(a)
$$\overrightarrow{PQ} = \begin{pmatrix} 8 \\ 2 \end{pmatrix}$$

On the grid, plot and label the point Q.

(b) R is the midpoint of the line PQ.

Write down the co-ordinates of R.

(c) The line PQ is parallel to the line $y = \frac{1}{4}x + 1$.

Write down the equation of the line PQ in the form y = mx + c

$$Answer(c) y =$$
 [2]

For Examiner's Use

11	(a)	Simplify.		
		(i) $5+3d-1+4d$		
			Answer (a)(i)	[2]
		(ii) $t^3 \times t$		
			Answer (a) (ii)	[1]
	(b)	Expand the brackets.		
		8(4-3n)		
			Answer (b)	[1]
	(c)	Factorise the following expression.		
			$9x^2 - 15xy$	
			Answer (c)	[2]

12	Solve the	following	equation
14	Solve me	Tollowing	equation.

For
Examiner's
Use

$$7q - 5 = 6 - 3q$$

$$Answer q = [2]$$

BLANK PAGE

Permission to reproduce items where third-party owned material protected by copyright is included has been sought and cleared where possible. Every reasonable effort has been made by the publisher (UCLES) to trace copyright holders, but if any items requiring clearance have unwittingly been included, the publisher will be pleased to make amends at the earliest possible opportunity.

University of Cambridge International Examinations is part of the Cambridge Assessment Group. Cambridge Assessment is the brand name of University of Cambridge Local Examinations Syndicate (UCLES), which is itself a department of the University of Cambridge.