

Cambridge International Examinations

Cambridge International General Certificate of Secondary Education

CANDIDATE NAME					
CENTRE NUMBER		CANI NUM	DIDATE BER		

8 4 5 3 9 7 5 0 6

CAMBRIDGE INTERNATIONAL MATHEMATICS

0607/51

Paper 5 (Core) October/November 2016

1 hour

Candidates answer on the Question Paper.

Additional Materials: Graphics Calculator

READ THESE INSTRUCTIONS FIRST

Write your Centre number, candidate number and name on all the work you hand in.

Write in dark blue or black pen.

Do not use staples, paper clips, glue or correction fluid.

You may use an HB pencil for any diagrams or graphs.

DO NOT WRITE IN ANY BARCODES.

Answer **all** the questions.

You must show all relevant working to gain full marks for correct methods, including sketches.

In this paper you will also be assessed on your ability to provide full reasons and to communicate your mathematics clearly and precisely.

At the end of the examination, fasten all your work securely together.

The total number of marks for this paper is 24.



Answer all the questions.

INVESTIGATION

SQUARES ON GRIDS


This investigation looks at the number of squares drawn on square grids.

All squares are drawn using gridlines.

1 Here	is	a 2	by	2	grid.
--------	----	-----	----	---	-------

Explain why there are 5 squares on a 2 by 2 g	grid.	
		•••••

2 Here is a 3 by 3 grid.



Complete these statements about the numbers of different sized squares on a 3 by 3 grid.

The number of 1 by 1 squares on a 3 by 3 grid is	•••••
The number of 2 by 2 squares on a 3 by 3 grid is	4
The number of 3 by 3 squares on a 3 by 3 grid is	
So the total number of squares on a 3 by 3 grid is	

You may use the grids below to help you.	, , , , , , , , , , , , , , , , , , ,
The number of 1 by 1 squares on a 4 by 4 grid is	
The number of 2 by 2 squares on a 4 by 4 grid is	
The number of 3 by 3 squares on a 4 by 4 grid is	
The number of 4 by 4 squares on a 4 by 4 grid is	
So the total number of squares on a 4 by 4 grid is	30

Complete these statements about the numbers of different sized squares on a 4 by 4 grid.

3

4 (a) Use your results from questions 1, 2 and 3 to help you complete this table.

		Number of												
Size of grid	1 by 1 squares	2 by 2 squares	3 by 3 squares	4 by 4 squares	5 by 5 squares	6 by 6 squares	number of squares							
1 by 1	1						1							
2 by 2							5							
3 by 3		4												
4 by 4							30							
5 by 5														
6 by 6														

(b)	What is the mathematical name for the numbers in the 1 by 1 squares column?
(c)	Work out the total number of squares on an 8 by 8 grid.

(d) Here is part of a table for an *n* by *n* grid. It only has columns for 1 by 1 squares up to 6 by 6 squares.

Complete the table using expressions in terms of n.

	Number of										
Size of grid	1 by 1 squares	2 by 2 squares	3 by 3 squares	4 by 4 squares	5 by 5 squares	6 by 6 squares					
n by n					$(n-4)^2$						

(e)	Write an expression, in terms of n , for the number of 12 by 12 squares on an n by n grid.													

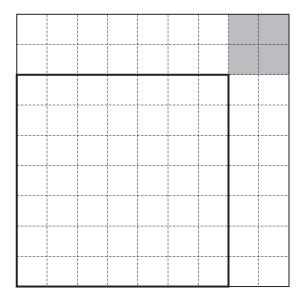
(f) (i) Find the number of 5 by 5 squa	res on a 20 by 20 grid.
(ii) The number of 5 by 5 squares of Find the value of <i>n</i> .	on an n by n grid is 36.
Here is a formula for the total number of some d (a) The total number of squares on a 1 b Show that $d = 0$.	$T = \frac{n^3}{3} + \frac{n^2}{2} + \frac{n}{6} + d$
(b) Show that the formula gives the corr	ect total number of squares on a 4 by 4 grid.
(c) Find the total number of squares on a	a 10 by 10 grid.

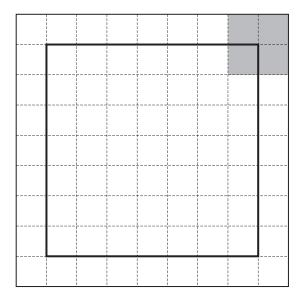
5

6 (a) There are nine 7 by 7 squares on a 9 by 9 grid.

The diagrams show a 7 by 7 square drawn in two positions on a 9 by 9 grid.

In each diagram the same 2 by 2 square is shaded.





Consider the possible positions of the 7 by 7 square.

Explain how 9 by 9 grid.	the shaded 2	2 by 2 square	can be use	d to calculat	te the number	er of 7 by	7 squares	on a
•••••				•••••				• • • • • • • •

(b) A square which is bigger than 9 by 9 is drawn on a square grid. It is only possible to draw 25 of these squares on the square grid.

Find two possible sizes for the square and the grid it is drawn on. You may use the grid below to help you.

						Sq	uare s	size .	•••••	. by		01	ıa.	 by		grid.
						Sqı	uare s	size .		. by		01	ıa.	 by		grid.
 	 	 	 	 	 						 		 	 		==:
 	 		 	i ! ! !	 						 		 	 		
 			 	i 										 		
 	 		 	i 	 									 		
 i 	 		 	i 	 						 		 	 		
 	! ! ! ! !		 <u> </u>	! ! ! !	 				 		 		 	 		
 	 		 ! ! ! ! ! !	! ! ! ! !	 						 		 	 		
 ; ; ; ; ;	 		 	i 	 				i ! !		 		i i i i	 		
! ! !	! ! !			! ! !	! ! !						! ! !		! ! !			

BLANK PAGE

Permission to reproduce items where third-party owned material protected by copyright is included has been sought and cleared where possible. Every reasonable effort has been made by the publisher (UCLES) to trace copyright holders, but if any items requiring clearance have unwittingly been included, the publisher will be pleased to make amends at the earliest possible opportunity.

To avoid the issue of disclosure of answer-related information to candidates, all copyright acknowledgements are reproduced online in the Cambridge International Examinations Copyright Acknowledgements Booklet. This is produced for each series of examinations and is freely available to download at www.cie.org.uk after the live examination series.

Cambridge International Examinations is part of the Cambridge Assessment Group. Cambridge Assessment is the brand name of University of Cambridge Local Examinations Syndicate (UCLES), which is itself a department of the University of Cambridge.