

# Syllabus Cambridge International AS & A Level Computer Science 9618

For examination in June and November 2021, 2022 and 2023.





# Why choose Cambridge International?

Cambridge Assessment International Education prepares school students for life, helping them develop an informed curiosity and a lasting passion for learning. We are part of the University of Cambridge.

Our Cambridge Pathway gives students a clear path for educational success from age 5 to 19. Schools can shape the curriculum around how they want students to learn – with a wide range of subjects and flexible ways to offer them. It helps students discover new abilities and a wider world, and gives them the skills they need for life, so they can achieve at school, university and work.

Our programmes and qualifications set the global standard for international education. They are created by subject experts, rooted in academic rigour and reflect the latest educational research. They provide a strong platform for students to progress from one stage to the next, and are well supported by teaching and learning resources.

We review all our syllabuses regularly, so they reflect the latest research evidence and professional teaching practice – and take account of the different national contexts in which they are taught.

We consult with teachers to help us design each syllabus around the needs of their learners. Consulting with leading universities has helped us make sure our syllabuses encourage students to master the key concepts in the subject and develop the skills necessary for success in higher education.

Our mission is to provide educational benefit through provision of international programmes and qualifications for school education and to be the world leader in this field. Together with schools, we develop Cambridge learners who are confident, responsible, reflective, innovative and engaged – equipped for success in the modern world.

Every year, nearly a million Cambridge students from 10 000 schools in 160 countries prepare for their future with the Cambridge Pathway.

'We think the Cambridge curriculum is superb preparation for university.'

Christoph Guttentag, Dean of Undergraduate Admissions, Duke University, USA

### **Quality management**

Cambridge International is committed to providing exceptional quality. In line with this commitment, our quality management system for the provision of international qualifications and education programmes for students aged 5 to 19 is independently certified as meeting the internationally recognised standard, ISO 9001:2015. Learn more at www.cambridgeinternational.org/ISO9001

Copyright © UCLES September 2018

Cambridge Assessment International Education is part of the Cambridge Assessment Group. Cambridge Assessment is the brand name of the University of Cambridge Local Examinations Syndicate (UCLES), which itself is a department of the University of Cambridge.

UCLES retains the copyright on all its publications. Registered centres are permitted to copy material from this booklet for their own internal use. However, we cannot give permission to centres to photocopy any material that is acknowledged to a third party even for internal use within a centre.

# Contents

1	Why choose this syllabus?	2
2	Syllabus overview	
	Aims Content overview	6 6
	Assessment overview	8
	Assessment objectives	10
3	Subject content	11
	AS Content	11
	A Level Content	27
	Teacher Guidance	33
4	Details of the assessment	34
	Submission of Paper 4 Practical	34
	Command words	35
5	What else you need to know	36
	Before you start	36
	Making entries	37
	After the exam	38
	How students, teachers and higher education can use the grades	39
	Grade descriptions	39
	Changes to this syllabus for 2021, 2022 and 2023	40

# Changes to this syllabus

For information about changes to this syllabus for 2021, 2022 and 2023, go to page 40.

Ð

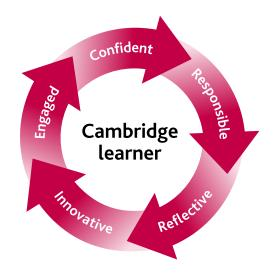
# 1 Why choose this syllabus?

# Key benefits

The best motivation for a student is a real passion for the subject they're learning. By offering students a variety of Cambridge International AS & A Levels, you can give them the greatest chance of finding the path of education they most want to follow. With over 50 subjects to choose from, students can select the ones they love and that they're best at, which helps motivate them throughout their studies.

Following a Cambridge International AS & A Level programme helps students develop abilities which universities value highly, including:

- a deep understanding of their subjects
- higher order thinking skills such as analysis, critical thinking, problem solving
- presenting ordered and coherent arguments
- independent learning and research.



**Cambridge International AS & A Level Computer Science** encourages learners to meet the needs of Higher Education courses in computer science as well as twenty-first century digital employers. It encourages learners to think creatively, through applying practical programming solutions, demonstrating that they are effective users of technology.

Our approach in Cambridge International AS & A Level Computer Science encourages learners to be:

confident, using a range of technology and programming paradigms

responsible, using technology ethically

reflective, as programmers, improving their own programming solution

innovative, creating efficient solutions to problems

engaged, in technology, how it is built and how software solutions are developed.

'Cambridge students develop a deep understanding of subjects and independent thinking skills.' Tony Hines, Principal, Rockledge High School, USA

# Key concepts

Key concepts are essential ideas that help students develop a deep understanding of their subject and make links between different aspects. Key concepts may open up new ways of thinking about, understanding or interpreting the important things to be learned.

Good teaching and learning will incorporate and reinforce a subject's key concepts to help students gain:

- a greater depth as well as breadth of subject knowledge
- confidence, especially in applying knowledge and skills in new situations
- the vocabulary to discuss their subject conceptually and show how different aspects link together
- a level of mastery of their subject to help them enter higher education.

The key concepts identified below, carefully introduced and developed, will help to underpin the course you will teach. You may identify additional key concepts which will also enrich teaching and learning.

The key concepts for Cambridge International AS & A Level Computer Science are:

• Computational thinking

Computational thinking is a set of fundamental skills that help produce a solution to a problem. Skills such as abstraction, decomposition and algorithmic thinking are used to study a problem and design a solution that can be implemented. This may involve using a range of technologies and programming languages.

• Programming paradigms

A programming paradigm is a way of thinking about or approaching problems. There are many different programming styles that can be used, which are suited to unique functions, tools and specific situations. An understanding of programming paradigms is essential to ensure they are used appropriately, when designing and building programs.

Communication

Communication is a core requirement of computer systems. It includes the ability to transfer data from one device or component to another and an understanding of the rules and methods that are used in this data transfer. Communication could range from the internal transfer of data within a computer system, to the transfer of a video across the internet.

### Computer architecture and hardware

Computer architecture is the design of the internal operation of a computer system. It includes the rules that dictate how components and data are organised, how data are communicated between components, to allow hardware to function. There is a range of architectures, with different components and rules, that are appropriate for different scenarios.

All computers comprise of a combination of hardware components, ranging from internal components, such as the Central Processing Unit (CPU) and main memory, to peripherals. To produce effective and efficient programs to run on hardware, it is important to understand how the components work independently and together to produce a system that can be used. Hardware needs software to be able to perform a task. Software allows hardware to become functional. This enables the user to communicate with the hardware to perform tasks.

Data representation and structures

Computers use binary and understanding how a binary number can be interpreted in many different ways is important. Programming requires an understanding of how data can be organised for efficient access and/or transfer.

# **Recognition and progression**

Our expertise in curriculum, teaching and learning, and assessment is the basis for the recognition of our programmes and qualifications around the world. Every year thousands of students with Cambridge International AS & A Levels gain places at leading universities worldwide. They are valued by top universities around the world including those in the UK, US (including Ivy League universities), Europe, Australia, Canada and New Zealand.

UK NARIC, the national agency in the UK for the recognition and comparison of international qualifications and skills, has carried out an independent benchmarking study of Cambridge International AS & A Level and found it to be comparable to the standard of AS & A Level in the UK. This means students can be confident that their Cambridge International AS & A Level qualifications are accepted as equivalent, grade for grade, to UK AS & A Levels by leading universities worldwide.

Cambridge International AS Level Computer Science makes up the first half of the Cambridge International A Level course in Computer Science and provides a foundation for the study of Computer Science at Cambridge International A Level. Depending on local university entrance requirements, students may be able to use it to progress directly to university courses in Computer Science or some other subjects. It is also suitable as part of a course of general education.

Cambridge International A Level Computer Science provides a foundation for the study of Computer Science or related courses in higher education. Equally it is suitable as part of a course of general education.

For more information about the relationship between the Cambridge International AS Level and Cambridge International A Level see the 'Assessment overview' section of the Syllabus overview.

We recommend learners check the Cambridge recognitions database and the university websites to find the most up-to-date entry requirements for courses they wish to study.

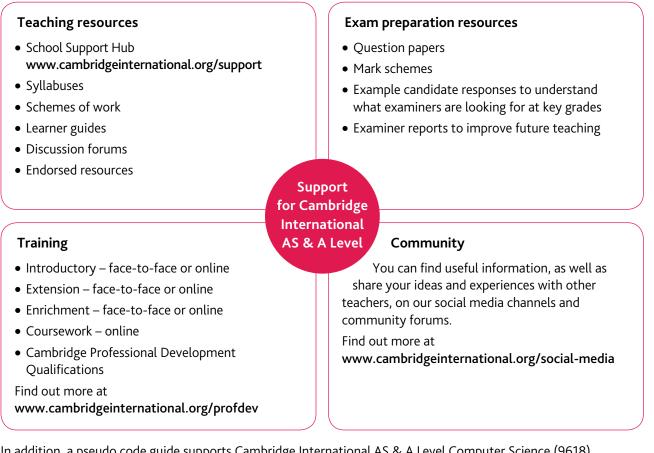
Learn more at www.cambridgeinternational.org/recognition

'The depth of knowledge displayed by the best A Level students makes them prime targets for America's Ivy League universities'

Yale University, USA

# Supporting teachers

We provide a wide range of practical resources, detailed guidance, and innovative training and professional development so that you can give your learners the best possible preparation for Cambridge International AS & A Level.



In addition, a pseudo code guide supports Cambridge International AS & A Level Computer Science (9618) to ensure that teachers and learners are familiar with the style used in examinations. This can be found at www.cambridgeinternational.org/support

'Cambridge International AS & A Levels prepare students well for university because they've learnt to go into a subject in considerable depth. There's that ability to really understand the depth and richness and the detail of a subject. It's a wonderful preparation for what they are going to face at university.'

US Higher Education Advisory Council

# 2 Syllabus overview

## Aims

The aims of this course are to enable students to develop:

- computational thinking skills
- an understanding of the main principles of solving problems using computers
- an understanding of the component parts of computer systems and how they interrelate, including software, data, hardware, communication and people
- an understanding of the different methods of communication and the functionality of networks and the internet
- the skills necessary to apply this understanding to develop computer based solutions to problems

# **Content overview**

	AS Level Content		
1	Information representation	1.1	Data Representation
		1.2	Multimedia – Graphics, Sound
		1.3	Compression
2	Communication	2.1	Networks including the internet
3	Hardware	3.1	Computers and their components
		3.2	Logic Gates and Logic Circuits
4	Processor Fundamentals	4.1	Central Processing Unit (CPU) Architecture
		4.2	Assembly Language
		4.3	Bit manipulation
5	System Software	5.1	Operating System
		5.2	Language Translators
6	Security, privacy and data integrity	6.1	Data Security
		6.2	Data Integrity
7	Ethics and Ownership	7.1	Ethics and Ownership
8	Databases	8.1	Database Concepts
		8.2	Database Management System (DBMS)
		8.3	Data Definition Language (DDL) and Data Manipula Language (DML)
9	Algorithm Design and Problem-Solving	9.1	Computational Thinking Skills
	- •		·

9.2 Algorithms

6

<ol> <li>Data Types and structures</li> <li>Programming</li> <li>Software Development</li> </ol>	<ul> <li>10.1 Data Types and Records</li> <li>10.2 Arrays</li> <li>10.3 Files</li> <li>10.4 Introduction to Abstract Data Types (ADT)</li> <li>11.1 Programming Basics</li> <li>11.2 Constructs</li> <li>11.3 Structured Programming</li> <li>12.1 Program Development Lifecycle</li> </ul>
	12.2 Program Development Energycle
	12.3 Program Testing and maintenance
A Level Content	
13 Data Representation	<ul><li>13.1 User-defined data types</li><li>13.2 File organisation and access</li><li>13.3 Floating-point numbers, representation and manipulation</li></ul>
14 Communication and internet technologies	14.1 Protocols 14.2 Circuit switching, packet switching
15 Hardware and Virtual Machines	<ul><li>15.1 Processers, Parallel Processing and Virtual Machines</li><li>15.2 Boolean Algebra and Logic Circuits</li></ul>
16 System Software	16.1 Purposes of an Operating System (OS)
	16.2 Translation Software
17 Security	17.1 Encryption, Encryption Protocols and Digital certificates
18 Artificial Intelligence (AI)	18.1 Artificial Intelligence
19 Computational thinking and problem solving	19.1 Algorithms
	19.2 Recursion
20 Further Programming	20.1 Programming Paradigms 20.2 File Processing and Exception Handling

### Support for Cambridge International AS & A Level Computer Science

Our School Support Hub **www.cambridgeinternational.org/support** provides Cambridge schools with a secure site for downloading specimen and past question papers, mark schemes, grade thresholds and other curriculum resources specific to this syllabus. The School Support Hub community offers teachers the opportunity to connect with each other and to ask questions related to the syllabus.

### Assessment overview

At AS Level candidates take papers 1 and 2. At A Level candidates take all four papers. Calculators must not be used in any paper.

### **Paper 1 Theory Fundamentals**

1 hour 30 minutes

75 marks Paper 1 will assess sections 1 to 8 of the syllabus content. Written paper. Externally assessed. Candidates answer all questions. 50% of the AS Level 25% of the A Level

### Paper 2 Fundamental Problem-solving and Programming Skills

2 hours

75 marks

Paper 2 will assess sections 9 to 12 of the syllabus content.

Candidates will need to write answers in pseudocode.

### Written paper.

Externally assessed. Candidates answer all questions.

50% of the AS Level 25% of the A Level

### Paper 3 Advanced Theory

1 hour 30 minutes 75 marks Paper 3 will assess sections 13 to 20 of the syllabus content. Written paper. Externally assessed. Candidates answer all questions.

25% of the A Level

### Paper 4 Practical

2 hours 30 minutes

75 marks

Paper 4 will assess sections 19 to 20 of the syllabus content.

Candidates will submit complete program code and evidence of testing.

Candidates will be required to use either Java, VB.NET or Python programming languages.

Externally assessed. Candidates answer all questions on a computer without internet or email facility.

25% of the A Level

There are three routes for Cambridge International AS & A Level Computer Science:

	Route	Paper 1	Paper 2	Paper 3	Paper 4
1	<b>AS Level only</b> (Candidates take all AS components in the same exam series)	✓	$\checkmark$		
2	<b>A Level</b> (staged over two years) Year 1 AS Level*	✓	✓		
	Year 2 Complete the A Level			$\checkmark$	$\checkmark$
3	<b>A Level</b> (Candidates take all components in the same exam series)	√	1	✓	$\checkmark$

\* Candidates carry forward their AS Level result subject to the rules and time limits described in the *Cambridge Handbook*.

Candidates following an AS Level route will be eligible for grades a–e. Candidates following an A Level route are eligible for grades A\*–E.

# Assessment objectives

The assessment objectives (AOs) are:

**AO1:** Demonstrate knowledge and understanding of the principles and concepts of computer science, including abstraction, logic, algorithms and data representation.

**AO2:** Apply knowledge and understanding of the principles and concepts of computer science, including to analyse problems in computational terms.

**AO3**: Design, program and evaluate computer systems to solve problems, making reasoned judgements about these.

### Weighting for assessment objectives

The approximate weightings allocated to each of the assessment objectives (AOs) are summarised below.

### Assessment objectives as a percentage of each qualification

Assessment objective	Weighting in AS Level %	Weighting in A Level %
AO1	60	30
AO2	40	20
AO3	_	50
Total	100	100

### Assessment objectives as a percentage of each component

Assessment objective	Weighting in components %			
	Paper 1	Paper 2	Paper 3	Paper 4
AO1	60	_	60	_
AO2	40	40	40	_
AO3	-	60	_	100
Total	100	100	100	100

# **3** Subject content

# **AS Content**

Computational thinking is developed using a structured approach that includes the use of programming and problem solving skills to provide solutions to real life problems. It requires the manipulation and storage of different types of data and the communication of solutions over networks.

Computational thinking is supported by developing an understanding of how computer architecture, hardware, systems software, security measures and communication systems, provide the infrastructure required in an efficient and ethical way. The syllabus supports opportunities for students to apply their skills in practical contexts that are required in the digital industry.

### 1 Information representation

### 1.1 Data Representation

### Candidates should be able to:

Show understanding of binary magnitudes and the difference between binary prefixes and decimal prefixes

Show understanding of the basis of different number systems

Perform binary addition and subtraction

Describe practical applications where Binary Coded Decimal (BCD) and Hexadecimal are used

Show understanding of and be able to represent character data in its internal binary form, depending on the character set used

### Notes and guidance

Understand the difference between and use:

- kibi and kilo
- mebi and mega
- gibi and giga
- tebi and tera

Use the binary, denary, hexadecimal number bases and Binary Coded Decimal (BCD) and one's and two's complement representation for binary numbers

Convert an integer value from one number base / representation to another

Using positive and negative binary integers Show understanding of how overflow can occur

Familiar with ASCII (American Standard Code for Information Interchange), extended ASCII and Unicode. Students will not be expected to memorise any particular character codes

Notes and guidance
Use and understand the terms: pixel, file header, image resolution, screen resolution, colour depth, bit depth
Use the terms: <i>image resolution, colour depth</i>
Use the terms: <i>drawing object</i> , <i>property</i> , <i>drawing list</i>
Notes and guidance
Use the terms: <i>sampling</i> , <i>sampling rate, sampling</i> resolution, analogue and digital data
Impact on file size and accuracy
Notes and guidance

### 2 Communication

### 2.1 Networks including the internet Candidates should be able to: Notes and guidance Show understanding of the purpose and benefits of networking devices Show understanding of the characteristics of a LAN (local area network) and a WAN (wide area network) Explain the client-server and peer-to-peer models of Roles of the different computers within the network networked computers and subnetwork models Benefits and drawbacks of each model Justify the use of a model for a given situation Show understanding of thin-client and thick-client and the differences between them Show understanding of the bus, star, mesh and hybrid Understand how packets are transmitted between topologies two hosts for a given topology Justify the use of a topology for a given situation Including the use of public and private clouds. Show understanding of cloud computing Benefits and drawbacks of cloud computing Show understanding of the differences between and Describe the characteristics of copper cable, fibreimplications of the use of wireless and wired networks optic cable, radio waves (including WiFi), microwaves, satellites Describe the hardware that is used to support a LAN Including switch, server, Network Interface Card (NIC), Wireless Network Interface Card (WNIC), Wireless Access Points (WAP), cables, bridge, repeater Describe the role and function of a router in a network Show understanding of Ethernet and how collisions Including Carrier Sense Multiple Access / Collision are detected and avoided Detection (CSMA/CD) Show understanding of bit streaming Methods of bit streaming, i.e. real-time and on-demand Importance of bit rates / broadband speed on bit

streaming

Show understanding of the differences between the World Wide Web (WWW) and the internet

Describe the hardware that is used to support the internet

Including modems, PSTN (Public Switched Telephone Network), dedicated lines, cell phone network

2.1 Networks including the internet continued	
Explain the use of IP addresses in the transmission of data over the internet	<ul> <li>Including:</li> <li>format of an IP address including IPv4 and IPv6</li> <li>use of subnetting in a network</li> <li>how an IP address is associated with a device on a</li> </ul>
	<ul> <li>difference between a public IP address and a private IP address and the implications for security</li> <li>difference between a static IP address and a dynamic IP address</li> </ul>
Explain how a Uniform Resource Locator (URL) is used to locate a resource on the World Wide Web (WWW) and the role of the Domain Name Service (DNS)	

3 Hardware

3.1 Computers and their components	
Candidates should be able to:	Notes and guidance
Show understanding of the need for input, output, primary memory and secondary (including removable) storage	
Show understanding of embedded systems	Including: benefits and drawbacks of embedded systems
Describe the principal operations of hardware devices	Including: Laser printer, 3D printer, microphone, speakers, magnetic hard disk, solid state (flash) memory, optical disc reader/writer, touchscreen, virtual headset
Show understanding of the use of buffers	
Explain the differences between Random Access Memory (RAM) and Read Only Memory (ROM)	Including their use in a range of devices and systems
Explain the differences between Static RAM (SRAM) and Dynamic RAM (DRAM)	Include their use in a range of devices and systems and the reasons for using one instead of the other depending on the device and its use
Explain the difference between Programmable ROM (PROM), Erasable Programmable ROM (EPROM) and Electrically Erasable Programmable ROM (EEPROM)	
Show an understanding of monitoring and control	Including:
systems	difference between monitoring and control
	• use of sensors (including temperature, pressure,

•

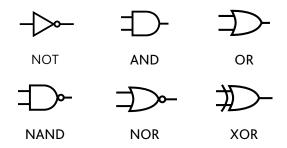
infra-red, sound) and actuators

importance of feedback

### 3.2 Logic Gates and Logic Circuits

Candidates should be able to:

Use the following logic gate symbols:



Understand and define the functions of :

NOT, AND, OR, NAND, NOR and XOR (EOR) gates Construct the truth table for each of the logic gates above

Construct a logic circuit

Construct a truth table

Construct a logic expression

### Notes and guidance

All gates except the NOT gate will have two inputs only.

### From:

- a problem statement
- a logic expression

### • a truth table

From:

- a problem statement
- a logic circuit
- a logic expression

From:

- a problem statement
- a logic circuit
- a truth table

### 4 Processor Fundamentals

### 4.1 Central Processing Unit (CPU) Architecture

### Candidates should be able to:

Show understanding of the basic Von Neumann model for a computer system and the stored program concept

Show understanding of the purpose and role of registers, including the difference between general purpose and special purpose registers

Show understanding of the purpose and roles of the Arithmetic and Logic Unit (ALU), Control Unit (CU) and system clock, Immediate Access Store (IAS)

Show understanding of how data are transferred between various components of the computer system using the address bus, data bus and control bus

Show understanding of how factors contribute to the performance of the computer system

Understand how different ports provide connection to peripheral devices

Describe the stages of the Fetch-Execute (F-E) cycle

Show understanding of the purpose of interrupts

Notes and guidance

Special purpose registers including:

- Program Counter (PC)
- Memory Data Register (MDR)
- Memory Address Register (MAR)
- The Accumulator (ACC)
- Index Register (IX)
- Current Instruction Register (CIR)
- Status Register

Including:

- processor type and number of cores
- the bus width
- clock speed
- cache memory

Including connection to:

- Universal Serial Bus (USB)
- High Definition Multimedia Interface (HDMI)
- Video Graphics Array (VGA)

Describe and use 'register transfer' notation to describe the F–E cycle

Including:

- possible causes of interrupts
- applications of interrupts
- use of an Interrupt service (ISR) handling routine
- when interrupts are detected during the fetchexecute cycle
- how interrupts are handled

### 4.2 Assembly Language

Candidates should be able to:

Show understanding of the relationship between assembly language and machine code

Describe the different stages of the assembly process for a two-pass assembler

Trace a given simple assembly language program

Show understanding that a set of instructions are grouped

### Notes and guidance

Apply the two-pass assembler process to a given simple assembly language program

Including the following groups:

- Data movement
- Input and output of data
- Arithmetic operations
- Unconditional and conditional instructions
- Compare instructions

Including Immediate, direct, indirect, indexed, relative

Modes of addressing

### The following table is an example of an instruction set:

Instruction Opcode Operand		Explanation		
LDM	#n	Immediate addressing. Load the number n to ACC		
LDD	<address></address>	Direct addressing. Load the contents of the location at the given address to ACC		
LDI	<address></address>	Indirect addressing. The address to be used is at the given address. Load th contents of this second address to ACC		
LDX	<address></address>	Indexed addressing. Form the address from <address> + the contents of the index register. Copy the contents of this calculated address to ACC</address>		
LDR	#n	Immediate addressing. Load the number n to IX		
MOV	<register></register>	Move the contents of the accumulator to the given register (IX)		
STO	<address></address>	Store the contents of ACC at the given address		
ADD	<address></address>	Add the contents of the given address to the ACC		
ADD	#n	Add the denary number n to the ACC		
SUB	<address></address>	Subtract the contents of the given address from the ACC		
SUB	#n	Subtract the denary number n from the ACC		
INC	<register></register>	Add 1 to the contents of the register (ACC or IX)		
DEC	<register></register>	Subtract 1 from the contents of the register (ACC or IX)		
JMP	<address></address>	Jump to the given address		
CMP	<address></address>	Compare the contents of ACC with the contents of <address></address>		
CMP	#n	Compare the contents of ACC with number n		
CMI	<address></address>	Indirect addressing. The address to be used is at the given address. Compare to contents of ACC with the contents of this second address		
JPE	<address></address>	Following a compare instruction, jump to <address> if the compare was True</address>		
JPN	<address></address>	Following a compare instruction, jump to <address> if the compare was False</address>		
IN		Key in a character and store its ASCII value in ACC		
OUT		Output to the screen the character whose ASCII value is stored in ACC		
END		Return control to the operating system		

# ACC denotes Accumulator

IX denotes Index Register

# denotes immediate addressing

B denotes a binary number, e.g. B01001010

& denotes a hexadecimal number, e.g. &4A

18

### 4.3 Bit manipulation

Candidates should be able to: Show understanding of and perform binary shifts

Show understanding of how bit manipulation can be used to monitor / control a device

### Notes and guidance

logical, arithmetic and cyclic Left shift, right shift Carry out bit manipulation operations Test and set a bit (using bit masking)

	Instructio		
Label	Opcode	Operand	Explanation
	AND	#n	Bitwise AND operation of the contents of ACC with the operand
	AND	<address></address>	Bitwise AND operation of the contents of ACC with the contents of <address></address>
	XOR	#n	Bitwise XOR operation of the contents of ACC with the operand
	XOR	<address></address>	Bitwise XOR operation of the contents of ACC with the contents of <address></address>
	OR	#n	Bitwise OR operation of the contents of ACC with the operand
	OR	<address></address>	Bitwise OR operation of the contents of ACC with the contents of <address></address>
			<address> can be an absolute address or a symbolic address</address>
	LSL	#n	Bits in ACC are shifted logically n places to the left. Zeros are introduced on the right hand end
	LSR	#n	Bits in ACC are shifted logically n places to the right. Zeros are introduced on the left hand end
<label>:</label>	<opcode></opcode>	<operand></operand>	Labels an instruction
<label>:</label>		<data></data>	Gives a symbolic address <label> to the memory location with contents <data></data></label>

### 5 System Software

### 5.1 Operating System

### Candidates should be able to:

Explain why a computer system requires an Operating System (OS)

Explain the key management tasks carried out by the Operating System

Show understanding of the need for typical utility software provided with an Operating System

Show understanding of program libraries

### Notes and guidance

Including memory management, file management, security management, hardware management (input / output / peripherals), process management

Including disk formatter, virus checker, defragmentation software, disk contents analysis/disk repair software, file compression, back-up software Including:

- software under development is often constructed using existing code from program libraries
- the benefits to the developer of software constructed using library files, including Dynamic Link Library (DLL) files

### 5.2 Language Translators

Candidates should be able to:

Show understanding of the need for:

- assembler software for the translation of an assembly language program
- a compiler for the translation of a high-level language program
- an interpreter for translation and execution of a high-level language program

Explain the benefits and drawbacks of using either a compiler or interpreter and justify the use of each

Show awareness that high-level language programs may be partially compiled and partially interpreted, such as Java

Describe features found in a typical Integrated Development Environment (IDE)

Including:

- for coding, including context-sensitive prompts
- for initial error detection, including dynamic syntax checks
- for presentation, including prettyprint, expand and collapse code blocks
- for debugging, including single stepping, breakpoints, variable expression, report window

### 6 Security, privacy and data integrity

6.1 Data Security	
Candidates should be able to:	Notes and guidance
Explain the difference between the terms security, privacy and integrity of data	
Show appreciation of the need for both the security of data and the security of the computer system	
Describe security measures designed to protect computer systems, ranging from the stand-alone PC to a network of computers	Including user accounts, passwords, authentication techniques such as digital signatures, firewall, anti- virus software, anti-spyware, encryption
Show understanding of the threats to computer and data security posed by networks and the internet	Including malware (virus, spyware), hackers, phishing, pharming
Describe methods that can be used to restrict the risks posed by threats	

Describe security methods designed to protect the security of data

Including encryption, access rights

Notes and guidance

6.2 Data Integrity	
Candidates should be able to:	Notes and guidance
Describe how data validation and data verification help protect the integrity of data	
Describe and use methods of data validation	Including range check, format check, length check, presence check, existence check, limit check, check digit
Describe and use methods of data verification during	During data entry including visual check, double entry
data entry and data transfer	During data transfer including parity check (byte and block), checksum
7 Ethics and Ownership	
7.1 Ethics and Ownership	
Candidates should be able to:	Notes and guidance
Show understanding of the need for and purpose of ethics as a computing professional	Understand the importance of joining a professional ethical body including BCS (British Computer Society), IEEE (Institute of Electrical and Electronic Engineers)
Show understanding of the need to act ethically and the impact of acting ethically or unethically for a given situation	
Show understanding of the need for copyright	
legislation	
legislation Show understanding of the different types of software licencing and justify the use of a licence for a given situation	Licences to include free Software Foundation, the Open Source Initiative, shareware and commercial software

# Understand the applications of AI

### 8 Databases

### 8.1 Database Concepts

### Candidates should be able to:

Show understanding of the limitations of using a filebased approach for the storage and retrieval of data

Describe the features of a relational database that address the limitations of a file-based approach

Show understanding of and use the terminology associated with a relational database model

Use an entity-relationship (E-R) diagram to document a database design

Show understanding of the normalisation process

Explain why a given set of database tables are, or are not, in  $3\mathrm{NF}$ 

Produce a normalised database design for a description of a database, a given set of data, or a given set of tables

Notes and guidance

Including entity, table, record, field, tuple, attribute, primary key, candidate key, secondary key, foreign key, relationship (one-to-many, one-to-one, many-tomany), referential integrity, indexing

First Normal Form(1NF), Second Normal Form (2NF) and Third Normal Form (3NF)

### 8.2 Database Management System (DBMS)

### Candidates should be able to:

Show understanding of the features provided by a Database Management System (DBMS) that address the issues of a file based approach

### Notes and guidance

### Including:

- data management, including maintaining a data dictionary
- data modelling
- logical schema
- data integrity
- data security, including backup procedures and the use of access rights to individuals / groups of users

Including the use and purpose of:

- developer interface
- query processor

Notes and guidance

### 8.3 Data Definition Language (DDL) and Data Manipulation Language (DML)

### Candidates should be able to:

within a DBMS are used in practice

Show understanding that DBMS carries out all creation / modification of the database structure using its Data Definition Language (DDL)

Show understanding that the DBMS carries out all queries and maintenance of data using its DML

Show understanding of how software tools found

Show understanding that the industry standard for both DDL and DML is Structured Query Language (SQL)

Understand given SQL (DDL) commands and be able to write simple SQL (DDL) commands using a sub-set of commands Understand a given SQL script

Create a database (CREATE DATABASE) Create a table definition (CREATE TABLE), including the creation of attributes with appropriate data types:

- CHARACTER
- VARCHAR(n)
- BOOLEAN
- INTEGER
- REAL
- DATE
- TIME

change a table definition (ALTER TABLE)

add a primary key to a table (PRIMARY KEY (field)) add a foreign key to a table (FOREIGN KEY (field) REFERENCES Table (Field))

Queries including SELECT, FROM, WHERE, ORDER BY, GROUP BY, INNER JOIN, SUM, COUNT, AVG

Data maintenance including. INSERT INTO, DELETE FROM, UPDATE

Write an SQL script to query or modify data (DML) which are stored in (at most two) database tables

### 9 Algorithm Design and Problem Solving

### Refer to Pseudocode Guide www.cambridgeinternational.org/support

9.1 Computational Thinking Skills	
Candidates should be able to:	Notes and guidance
Show an understanding of abstraction	Need for and benefits of using abstraction
	Describe the purpose of abstraction,
	Produce an abstract model of a system by only including essential details
Describe and use decomposition	Break down problems into sub-problems leading to the concept of a program module (procedure / function)

### 9.2 Algorithms

### Candidates should be able to:

Show understanding that an algorithm is a solution to a problem expressed as a sequence of defined steps

Use suitable identifier names for the representation of data used by a problem and represent these using an identifier table

Write pseudocode that contains input, process and output

Write pseudocode using the four basic constructs of assignment, sequence, selection and repetition

Document a simple algorithm using pseudocode

Write pseudocode from:

- a structured English description
- a flowchart

Describe and use the process of stepwise refinement to express an algorithm to a level of detail from which the task may be programmed

Use logic statements to define parts of an algorithm solution

Notes and guidance

10 Data Types and structures

10.1 Data Types and Records	
Candidates should be able to:	Notes and guidance
Select and use appropriate data types for a problem solution	including integer, real, char, string, Boolean, date (pseudocode will use the following data types: INTEGER, REAL, CHAR, STRING, BOOLEAN, DATE, ARRAY, FILE)
Show understanding of the purpose of a record structure to hold a set of data of different data types under one identifier	Write pseudocode to define a record structure. Write pseudocode to read data from a record structure and save data to a record structure
10.2 Arrays	
Candidates should be able to:	Notes and guidance
Use the technical terms associated with arrays	Including index, upper and lower bound
Select a suitable data structure (1D or 2D array) to use for a given task	
Write pseudocode for 1D and 2D arrays	
Write pseudocode to process array data	Sort using a bubble sort
	Search using a linear search
10.3 Files	
Candidates should be able to:	Notes and guidance
Show understanding of why files are needed	
Write pseudocode to handle text files that consist of one or more lines	
10.4 Introduction to Abstract Data Types (ADT)	
Candidates should be able to:	Notes and guidance
Show understanding that an ADT is a collection of data and a set of operations on those data	
Show understanding that a stack, queue and linked list are examples of ADTs	Describe the key features of a stack, queue and linked list and justify their use for a given situation
Use a stack, queue and linked list to store data	Candidates will not be required to write pseudocode for these structures, but they should be able to add, edit and delete data from these structures
Describe how a queue, stack and linked list can be implemented using arrays	

### 11 Programming

# **11.1 Programming Basics** Candidates should be able to: Notes and guidance Implement and write pseudocode from a given design presented as either a program flowchart or structured English Notes and guidance Write pseudocode statements for: • • the declaration of variables and constants • the assignment of values to variables and constants • expressions involving any of the arithmetic or logical operators input from the keyboard and output to the console

Use built-in functions and library routines

Any functions not given in the pseudocode guide will be provided String manipulation functions will always be given

### 11.2 Constructs

### Candidates should be able to:

Use pseudocode to write:

- an 'IF' structure including the 'ELSE' clause and nested IF statements
- a 'CASE' structure
- a 'count-controlled' loop:
- a 'post-condition' loop
- a 'pre-condition' loop

Justify why one loop structure may be better suited to solve a problem than the others

### 11.3 Structured Programming

### Candidates should be able to:

### Define and use a procedure

Explain where in the construction of an algorithm it would be appropriate to use a procedure

Use parameters

Define and use a function

Explain where in the construction of an algorithm it is appropriate to use a function

Use the terminology associated with procedures and functions

Write efficient pseudocode

### Notes and guidance

### Notes and guidance

A procedure may have none, one or more parameters A parameter can be passed by reference or by value

A function is used in an expression, e.g. the return value replaces the call

including Procedure / function header, procedure / function interface, parameter, argument, return value

12	Software	Deve	lopment
----	----------	------	---------

12.1 Program Development Life cycle	
Candidates should be able to:	Notes and guidance
Show understanding of the purpose of a development life cycle	
Show understanding of the need for different development life cycles depending on the program being developed	Including, waterfall, iterative, rapid application development (RAD)
Describe the principles, benefits and drawbacks of each type of life cycle	
Show understanding of the analysis, design, coding, testing and maintenance stages in the program development life cycle	

### 12.2 Program Design

### Candidates should be able to:

Use a structure chart to decompose a problem into sub-tasks and express the parameters passed between the various modules/procedures/functions which are part of the algorithm design

Show understanding of the purpose of state-transition diagrams to document an algorithm

### 12.3 Program Testing and maintenance

### Candidates should be able to:

Show understanding of ways of exposing and avoiding faults in programs

Locate and identify the different types of errors

### Correct identified errors

Show understanding of the methods of testing available and select appropriate data for a given method

Show understanding of the need for a test strategy and test plan and their likely contents

Choose appropriate test data for a test plan

Show understanding of the need for continuing maintenance of a system and the differences between each type of maintenance

Analyse an existing program and make amendments to enhance functionality

### Notes and guidance

Describe the purpose of a structure chart Construct a structure chart for a given problem Derive equivalent pseudocode from a structure chart

### Notes and guidance

- syntax errors
- logic errors
- run-time errors

Including dry run, walkthrough, white-box, black-box, integration, alpha, beta, acceptance, stub

Including normal, abnormal and extreme/boundary Including perfective, adaptive, corrective

# A Level Content

Computational thinking is further developed at A Level to extend methods for searching, sorting, structuring and storage of data. This includes understanding of Artificial Intelligence (AI). Programming paradigms are considered together with an extension of programming skills to include recursion and exception handling.

Computational thinking is supported by developing an in-depth understanding of how computer architecture, hardware, systems software, security measures and communication systems can have different structures and protocols. These can be combined to provide an appropriate infrastructure for solutions of problems. The syllabus encourages opportunities for students to apply their skills in a practical context that are required in the digital industry.

13 Data Representation	
13.1 User-defined data types	
Candidates should be able to:	Notes and guidance
Show understanding of why user-defined types are necessary	
Define and use non-composite types	Including enumerated, pointer
Define and use composite data types	Including set, record and class / object
Choose and design an appropriate user-defined data type for a given problem	
13.2 File organisation and access	
Candidates should be able to:	Notes and guidance
Show understanding of the methods of file organisation and select an appropriate method of file organisation and file access for a given problem	Including serial, sequential (using a key field), random (using a record key)
Show understanding of methods of file access	Including
	Sequential access for serial and sequential files
	Direct access for sequential and random files
Show understanding of hashing algorithms	Describe and use different hashing algorithms to read from and write data to a random / sequential file
13.3 Floating-point numbers, representation and mani	pulation
Candidates should be able to:	Notes and guidance
Describe the format of binary floating-point real	Use two's complement form
numbers	Inderstand of the effects of changing the allocation

Convert binary floating-point real numbers into denary and vice versa

Normalise floating-point numbers

Show understanding of the consequences of a binary representation only being an approximation to the real number it represents (in certain cases)

Show understanding that binary representations can give rise to rounding errors

Understand the reasons for normalisation Understand how underflow and overflow can occur

Understand of the effects of changing the allocation of bits to mantissa and exponent in a floating-point

representation

14.1 Protocols	
Candidates should be able to:	Notes and guidance
Show understanding of why a protocol is essential for communication between computers	
Show understanding of how protocol implementation can be viewed as a stack, where each layer has its own functionality	
Show understanding of the TCP/IP protocol suite	Four Layers (Application, Transport, Internet and Network)
	Purpose and function of each layer
	Application when a message is sent from one host to another on the internet
Show understanding of protocols (HTTP, FTP, POP3, IMAP, SMTP, BitTorrent) and their purposes	BitTorrent protocol provides peer-to-peer file sharing
14.2 Circuit switching, packet switching	
Candidates should be able to:	Notes and guidance
Show understanding of circuit switching	Benefits, drawbacks and where it is applicable
Show understanding of packet switching	Benefits, drawbacks and where it is applicable
	Show understanding of the function of a router in packet switching
	Explain how packet switching is used to pass message across a network, including the internet

### 14 Communication and internet technologies

### 15 Hardware and Virtual Machines

15.1 Processors, Parallel Processing and Virtual Machines		
Candidates should be able to:	Notes and guidance	
Show understanding of Reduced Instruction Set	Differences between RISC and CISC	
Computers (RISC) and Complex Instruction Set Computers (CISC) processors	Understand interrupt handling on CISC and RISC processors	
Show understanding of the importance / use of pipelining and registers in RISC processors		
Show understanding of the four basic computer architectures	SISD, SIMD, MISD, MIMD	
Show understanding of the characteristics of massively parallel computers		
Show understanding of the concept of a virtual	Give examples of the role of virtual machines	
machine	Understand the benefits and limitations of virtual machines	

15.2 Boolean Algebra and Logic Circuits	
Candidates should be able to:	Notes and guidance
Produce truth tables for logic circuits including half adders and full adders	May include logic gates with more than two inputs.
Show understanding of a flip-flop (SR, JK)	Draw a logic circuit and derive a truth table for a flip- flop
	Understand of the role of flip-flops as data storage elements
Show understanding of Boolean algebra	Understand De Morgan's laws.
	Perform Boolean algebra using De Morgan's laws.
	Simplify a logic circuit/expression using Boolean algebra
Show understanding of Karnaugh maps (K-map)	Understand of the benefits of using Karnaugh maps
	Solve logic problems using Karnaugh maps

### 16 System Software

16.1 Purposes of an Operating System (OS)	
Candidates should be able to:	Notes and guidance
Show understanding of how an OS can maximise the use of resources	
Describe the ways in which the user interface hides the complexities of the hardware from the user	
Show understanding of process management	The concept of multi-tasking and a process
	The process states: running, ready and blocked
	The need for scheduling and the function and benefits of different scheduling routines (including round robin, shortest job first, first come first served, shortest remaining time)
	How the kernel of the OS acts as an interrupt handler and how interrupt handling is used to manage low- level scheduling
Show understanding of virtual memory, paging and segmentation for memory management	The concepts of paging, virtual memory and segmentation
	The difference between paging and segmentation
	How pages can be replaced
	How disk thrashing can occur

### 16.2 Translation Software

### Candidates should be able to:

Show understanding of how an interpreter can execute programs without producing a translated version

Show understanding of the various stages in the compilation of a program

Show understanding of how the grammar of a language can be expressed using syntax diagrams or Backus-Naur Form (BNF) notation

Show understanding of how Reverse Polish Notation (RPN) can be used to carry out the evaluation of expressions

### Notes and guidance

Including lexical analysis, syntax analysis, code generation and optimisation

### 17 Security

### 17.1 Encryption, Encryption Protocols and Digital certificates

Candidates should be able to:	Notes and guidance
Show understanding of how encryption works	Including the use of public key, private key, plain text, cipher text, encryption, symmetric key cryptography and asymmetric key cryptography
	How the keys can be used to send a private message from the public to an individual/organisation
	How the keys can be used to send a verified message to the public
	How data is encrypted and decrypted, using symmetric and asymmetric cryptography
	Purpose, benefits and drawbacks of quantum cryptography
Show awareness of the Secure Socket Layer (SSL)/	Purpose of SSL/TLS
Transport Layer Security (TLS)	Use of SSL/TLS in client-server communication
	Situations where the use of SSL/TLS would be appropriate
Show understanding of digital certification	How a digital certificate is acquired
	How a digital certificate is used to produce digital signatures

18.1 Artificial Intelligence (AI)	
Candidates should be able to:	Notes and guidance
Show understanding of how graphs can be used to aid	Purpose and structure of a graph
Artificial Intelligence (AI)	Use A* and Dijkstra's algorithms to perform searches on a graph
	Candidates will not be required to write algorithms to set up, access, or perform searches on graphs
Show understanding of how artificial neural networks have helped with machine learning	
Show understanding of Deep Learning, Machine Learning and Reinforcement Learning and the reasons for using these methods.	Understand machine learning categories, including supervised learning, unsupervised learning
Show understanding of back propagation of errors and regression methods in machine learning	
19 Computational thinking and problem-solving	
19.1 Algorithms	
Candidates should be able to:	Notes and guidance
Show understanding of linear and binary searching	Write an algorithm to implement a linear search
methods	Write an algorithm to implement a binary search
	The conditions necessary for the use of a binary search
	How the performance of a binary search varies according to the number of data items
Show understanding of insertion sort and bubble sort	Write an algorithm to implement an insertion sort
methods	Write an algorithm to implement a bubble sort
	Performance of a sorting routine may depend on the initial order of the data and the number of data items
Show understanding of and use Abstract Data Types (ADT)	Write algorithms to find an item in each of the following: linked list, binary tree
	Write algorithms to insert an item into each of the following: stack, queue, linked list, binary tree
	Write algorithms to delete an item from each of the following: stack, queue, linked list
	Show understanding that a graph is an example of an ADT. Describe the key features of a graph and justify its use for a given situation
	Candidates will not be required to write code for this structure.
Show how it is possible for ADTs to be implemented from another ADT	Describe the following ADTs and demonstrate how they can be implemented from appropriate built- in types or other ADTs: stack, queue, linked list, dictionary, binary tree
Show understanding that different algorithms which perform the same task can be compared by using criteria (e.g. time taken to complete the task and memory used)	Including use of Big O notation to specify time and space complexity

memory used)

18 Artificial Intelligence (AI)

**19.2 Recursion** 

Candidates should be able to: Show understanding of recursion

### Notes and guidance

Essential features of recursion. How recursion is expressed in a programming language. Write and trace recursive algorithms When the use of recursion is beneficial Use of stacks and unwinding

Show awareness of what a compiler has to do to translate recursive programming code

### 20 Further Programming

### 20.1 Programming Paradigms

### Candidates should be able to:

Understanding what is meant by a programming paradigm

Show understanding of the characteristics of a number of programming paradigms:

- low-level
- Imperative (Procedural)

• Object Oriented

• Declarative

### Notes and guidance

Low-level Programming:

 understanding of and ability to write low-level code that uses various addressing modes: immediate, direct, indirect, indexed and relative

Imperative (Procedural) programming:

- Assumed knowledge and understanding of Structural Programming (see details in AS content section 11.3)
- understanding of and ability to write imperative (procedural) programming code that uses variabes, constructs, procedures and functions. See details in AS Content

Object-Oriented Programming (OOP):

- understanding of the terminology associated with OOP (including objects, properties, methods, classes, inheritance, polymorphism, containment (aggregation), encapsulation, getters, setters, instances)
- understanding of how to solve a problem by designing appropriate classes
- understanding of and ability to write code that demonstrates the use of OOP

Declarative programming:

- understanding of and ability to solve a problem by writing appropriate facts and rules based on supplied information
- understanding of and ability to write code that can satisfy a goal using facts and rules

20.2 File Processing and Exception Handling						
Candidates should be able to:	Notes and guidance					
Write code to perform file-processing operations	Open (in read, write, append mode) and close a file					
	Read a record from a file and write a record to a file					
	Perform file-processing operations on serial, sequential, random files					
Show understanding of an exception and the importance of exception handling	Know when it is appropriate to use exception handling Write program code to use exception handling					

# **Teacher Guidance**

### Equipment and facilities

Computer science is a practical subject and the Cambridge AS and A Level syllabus places emphasis on the use of procedural high-level programming languages. Centres must ensure that their equipment and facilities are adequate for candidates to be able to satisfy the requirements of the syllabus. The hardware facilities needed will depend on the number of candidates, but should be sufficient for all candidates to have enough time to practise their programming skills.

### Hardware

Candidates need to have access to a system with direct-access file capability on backing store and hardcopy facilities.

### Software

Candidates should have experience of using a high-level programming language, chosen by the centre, from the following list:

- Java (Console mode)
- Visual Basic
- Python (Console mode).

### Books

The British Computer Society (BCS) book list for schools and colleges are suitable for use as reference. Teachers will need to consult several books to cover the whole syllabus adequately. There is a suggested book list on our website.

### Practical skills

Computing is a practical subject and a range of practical exercises should supplement the study of most parts of the syllabus.

It is important that centres encourage candidates, as early as possible in the course, to develop a systematic approach to practical problem-solving using appropriate resources.

# 4 Details of the assessment

The **AS Level** will be assessed through two external written papers. Both papers are compulsory.

- Paper 1 Theory Fundamentals
- Paper 2 Fundamental Problem-solving and Programming Skills

Paper 1 Theory Fundamentals will assess content described in this syllabus, sections 1 to 8. Candidates will answer a number of questions, requiring some short and some longer answers. The questions will test knowledge and understanding of the principles behind computer science as well as the application of these to solve problems.

Paper 2 Fundamental Problem-solving and Programming Skills will assess content described in this syllabus, sections 9 to 12. Candidates will answer a number of questions, requiring some short and some longer answers. The questions will test programming knowledge and skills. Candidates will not be required to write programming code. Candidates will be provided with an Insert to use in the exam with pseudocode built-in functions and operators. For more information on the pseudocode please see **www.cambridgeinternational.org/support** 

The **A Level** will be examined through two external papers:

- Paper 3 Advanced Theory (written paper)
- Paper 4 Practical

Paper 3 is a written paper and paper 4 is a practical programming paper carried out on a computer. Both papers are compulsory.

Paper 3 Advanced Theory will assess content described in this syllabus, sections 13 to 20. Candidates will answer a number of questions, requiring some short and some longer answers.

Paper 4 Practical will assess practical application of content described in the syllabus 13 to 20. The programming tasks will be based around a small number of scenarios, candidates will be assessed on their ability to write programs or program elements to solve tasks. Centres must ensure that all candidates have access to computers that belong to the centre and these must **not** have internet access or access to email.

# Submission of Paper 4 Practical

The evidence document supplied by Cambridge International should be saved with the centre number, candidate's name and candidate's number. At each stage in the assessment of Paper 4, candidates will be asked to copy program listings or take screenshots of results to paste into the evidence document. Candidates must save their work at regular intervals and centres are recommended to enable the auto save function. If there is no evidence of work in the evidence document, the work will not receive any marks.

Details of how to administer Paper 4 Practical can be found in the *Cambridge Handbook* which is available on our website: **www.cambridgeinternational.org/examsofficers** 

# **Command words**

The table below includes command words used in the assessment for this syllabus. The use of the command word will relate to the subject context.

Command word	What it means
Analyse	examine in detail to show meaning, identify elements and the relationship between them
Assess	make an informed judgement
Calculate	work out from given facts, figures or information
Comment	give an informed opinion
Compare	identify/comment on similarities and/or differences
Complete	add information to an incomplete diagram or table
Consider	review and respond to given information
Contrast	identify/comment on differences
Define	give precise meaning
Demonstrate	show how or give an example
Describe	state the points of a topic / give characteristics and main features
Develop	take forward to a more advanced stage or build upon given information
Discuss	write about issue(s) or topic(s) in depth in a structured way
Draw	draw a line to match a term with a description
Evaluate	judge or calculate the quality, importance, amount, or value of something
Examine	investigate closely, in detail
Explain	set out purposes or reasons / make the relationships between things evident / provide why and/or how and support with relevant evidence
Give	produce an answer from a given source or recall/memory
Identify	name/select/recognise
Justify	support a case with evidence/argument
Outline	set out main points
Predict	suggest what may happen based on available information
Sketch	make a simple freehand drawing showing the key features, taking care over proportions
State	express in clear terms
Suggest	apply knowledge and understanding to situations where there are a range of valid responses in order to make proposals
Summarise	select and present the main points, without detail
Write	write an answer in a specific way

# 5 What else you need to know

This section is an overview of other information you need to know about this syllabus. It will help to share the administrative information with your exams officer so they know when you will need their support. Find more information about our administrative processes at **www.cambridgeinternational.org/examsofficers** 

# Before you start

### **Previous study**

Learners starting this course may have previously studied Computer Science.

### Guided learning hours

We design Cambridge International AS & A Level syllabuses based on learners having about 180 guided learning hours for each Cambridge International AS Level and about 360 guided learning hours for a Cambridge International A Level. The number of hours a learner needs to achieve the qualification may vary according to local practice and their previous experience of the subject.

### Availability and timetables

You can enter candidates in the June and November exam series. If your school is in India, you can enter your candidates in the March exam series. You can view the timetable for your administrative zone at www.cambridgeinternational.org/timetables

Private candidates can enter for this syllabus provided that the accommodating centre can make appropriate arrangements to conduct the practical paper.For more information, see the *Cambridge Guide to Making Entries*.

### Combining with other syllabuses

Candidates can take this syllabus alongside other Cambridge International syllabuses in a single exam series. The only exceptions are:

- Cambridge International AS & A Level Computer Science 9608
- Cambridge International AS & A Level Information and Communication Technology 9626
- syllabuses with the same title at the same level.

### Group awards: Cambridge AICE

Cambridge AICE (Advanced International Certificate of Education) is a group award for Cambridge International AS & A Level. It allows schools to offer a broad and balanced curriculum by recognising the achievements of learners who pass examinations in a range of different subjects.

Learn more about Cambridge AICE at www.cambridgeinternational.org/aice

# **Making entries**

Exams officers are responsible for submitting entries to Cambridge International. We encourage them to work closely with you to make sure they enter the right number of candidates for the right combination of syllabus components. Entry option codes and instructions for submitting entries are in the *Cambridge Guide to Making Entries*. Your exams officer has a copy of this guide.

### Exam administration

To keep our exams secure, we produce question papers for different areas of the world, known as administrative zones. We allocate all Cambridge schools to one administrative zone determined by their location. Each zone has a specific timetable. Some of our syllabuses offer candidates different assessment options. An entry option code is used to identify the components the candidate will take relevant to the administrative zone and the available assessment options.

### Support for exams officers

We know how important exams officers are to the successful running of exams. We provide them with the support they need to make your entries on time. Your exams officer will find this support, and guidance for all other phases of the Cambridge Exams Cycle, at www.cambridgeinternational.org/examsofficers

### Retakes

Candidates can retake Cambridge International AS Level and Cambridge International A Level as many times as they want to. Cambridge International AS & A Levels are linear qualifications so candidates cannot re-sit individual components. Information on retake entries is in the *Cambridge Handbook* at www.cambridgeinternational.org/examsofficers

Candidates can carry forward the result of their Cambridge International AS Level assessment from one series to complete the Cambridge International A Level in a following series, subject to the rules and time limits described in the *Cambridge Handbook*.

### Equality and inclusion

We have taken great care to avoid bias of any kind in the preparation of this syllabus and related assessment materials. In compliance with the UK Equality Act (2010) we have designed this qualification to avoid any direct and indirect discrimination.

The standard assessment arrangements may present unnecessary barriers for candidates with disabilities or learning difficulties. We can put arrangements in place for these candidates to enable them to access the assessments and receive recognition of their attainment. We do not agree access arrangements if they give candidates an unfair advantage over others or if they compromise the standards being assessed.

Candidates who cannot access the assessment of any component may be able to receive an award based on the parts of the assessment they have completed.

Information on access arrangements is in the *Cambridge Handbook* at www.cambridgeinternational.org/examsofficers

### Language

This syllabus and the related assessment materials are available in English only.

# After the exam

### Grading and reporting

Grades A\*, A, B, C, D or E indicate the standard a candidate achieved at Cambridge International A Level, with A\* being the highest grade.

Grades a, b, c, d or e indicate the standard a candidate achieved at Cambridge International AS Level, with 'a' being the highest grade.

'Ungraded' means that the candidate's performance did not meet the standard required for the lowest grade (E or e). 'Ungraded' is reported on the statement of results but not on the certificate. In specific circumstances your candidates may see one of the following letters on their statement of results:

- Q (pending)
- X (no result)
- Y (to be issued).

These letters do not appear on the certificate.

If a candidate takes a Cambridge International A Level and fails to achieve grade E or higher, a Cambridge International AS Level grade will be awarded if both of the following apply:

- the components taken for the Cambridge International A Level by the candidate in that series included all the components making up a Cambridge International AS Level
- the candidate's performance on the AS Level components was sufficient to merit the award of a Cambridge International AS Level grade.

On the statement of results and certificates, Cambridge International AS & A Levels are shown as General Certificates of Education, GCE Advanced Subsidiary Level (GCE AS Level) and GCE Advanced Level (GCE A Level).

'Cambridge International A Levels are the 'gold standard' qualification. They are based on rigorous, academic syllabuses that are accessible to students from a wide range of abilities yet have the capacity to stretch our most able.'

Mark Vella, Director of Studies, Auckland Grammar School, New Zealand

# How students, teachers and higher education can use the grades

### Cambridge International A Level

Assessment at Cambridge International A Level has two purposes:

- to measure learning and achievement The assessment:
  - confirms achievement and performance in relation to the knowledge, understanding and skills specified in the syllabus, to the levels described in the grade descriptions.
- to show likely future success The outcomes:
  - help predict which students are well prepared for a particular course or career and/or which students are more likely to be successful
  - help students choose the most suitable course or career.

### Cambridge International AS Level

Assessment at Cambridge International AS Level has two purposes:

- to measure learning and achievement The assessment:
  - confirms achievement and performance in relation to the knowledge, understanding and skills specified in the syllabus.
- to show likely future success The outcomes:
  - help predict which students are well prepared for a particular course or career and/or which students are more likely to be successful
  - help students choose the most suitable course or career
  - help decide whether students part way through a Cambridge International A Level course are making enough progress to continue
  - guide teaching and learning in the next stages of the Cambridge International A Level course.

# Grade descriptions

Grade descriptions are provided to give an indication of the standards of achievement candidates awarded particular grades are likely to show. Weakness in one aspect of the examination may be balanced by a better performance in some other aspect.

Grade descriptions for Cambridge International A Level Computer Science will be published after the first assessment of the A Level in 2021. Find more information at **www.cambridgeinternational.org/alevel** 

# Changes to this syllabus for 2021, 2022 and 2023

The syllabus has been updated. This is version 1, published September 2018.

### You are strongly advised to read the whole syllabus before planning your teaching programme.

Carry forward from 2020	• The first examination for this syllabus (9618) will be in June 2021, for both AS & AL					
	• There is no carry forward from the existing syllabus (9608).					
Changes to syllabus content	The key concepts have been updated					
	<ul> <li>The subject content section has been updated and re -organised</li> </ul>					
	• New content has been added to A Level content. Artificial Intelligence has been added to Syllabus Content Section 18.					
	A list of command words has been added to the syllabus.					
Changes to assessment	The syllabus aims have been updated.					
(including changes to specimen papers)	The Assessment Objectives (AOs) have been updated					
	• The AOs have increased from two to three.					
	• The specimen papers are provided to illustrate the style of questions that will be asked in the exam. The paper titles have changed.					
	<ul> <li>The practical programing paper 4 will require students to demonstrate their ability to provide programing solutions using one high level programing language.</li> </ul>					
	Pre-release will no longer be available for any paper					
Other changes	<ul> <li>Programming languages will only be from: Java (Console mode), Python or Visual Basic (Console Mode)</li> </ul>					
	<ul> <li>There will no longer be any Technical updates</li> </ul>					

### Availability by examination series

This is Cambridge International AS & A Level Computer Science (9618). The first examination for this syllabus will be 2021. This syllabus replaces AS & A Level Computer Science (9608).

The table below shows the last examination for the existing syllabus (9608) and the first examination series for the new AS & A Level Computer Science (9618).

	Code	Paper	June 19	Nov 19	June 20	Nov 20	June 21	Nov 21	June 22	Nov 22	June 23	Nov 23
	9608	AS	$\checkmark$	$\checkmark$	✓	$\checkmark$	✓	✓				
		AL	√	✓	✓	✓	✓	$\checkmark$				
New	9618	AS					✓	$\checkmark$	$\checkmark$	$\checkmark$	$\checkmark$	$\checkmark$
							√	√	√	$\checkmark$	✓	$\checkmark$

Please note that candidates can resit Cambridge International AS and A Level Computer Science (9608) in 2021 only. This syllabus will not be available for examination after 2021.

### Making entries

When making your examination entries, you must use the code of the syllabus you have taught. If you have taught the new AS & A Level Computer Science (9618) syllabus, you must enter candidates for that examination.

### Combining syllabuses

Please note: candidates may not take Cambridge International AS Level Computer Science (9608) and complete the A Level with components from the new syllabus Cambridge International AS and A Level Computer Science 9618.

# 'While studying Cambridge IGCSE and Cambridge International A Levels, students broaden their horizons through a global perspective and develop a lasting passion for learning.'

Zhai Xiaoning, Deputy Principal, The High School Affiliated to Renmin University of China

Cambridge Assessment International Education The Triangle Building, Shaftesbury Road, Cambridge CB2 8EA Tel: +44 (0)1223 553554 Fax: +44 (0)1223 553558 Email: info@cambridgeinternational.org www.cambridgeinternational.org