Cambridge International AS & A Level	Cambridge International Advanced Subsidiary and Advanced Level

	CANDIDATE NAME		
	CENTRE NUMBER	CANDIDATE NUMBER	Ξ
*			
0	PHYSICS		9702/33
H	Paper 3 Advance	ced Practical Skills	February/March 2019
о —			2 hours
4 л	Candidates ans	wer on the Question Paper.	
* 6 8 1 6 6 4 5 4 4 5	Additional Mater	rials: As listed in the Confidential Instructions.	

## **READ THESE INSTRUCTIONS FIRST**

Write your centre number, candidate number and name on all the work you hand in.

Write in dark blue or black pen.

You may use an HB pencil for any diagrams or graphs.

Do not use staples, paper clips, glue or correction fluid. DO NOT WRITE IN ANY BARCODES.

Answer **both** questions.

You will be allowed to work with the apparatus for a maximum of one hour for each question. You are expected to record all your observations as soon as these observations are made, and to plan the presentation of the records so that it is not necessary to make a fair copy of them. You are reminded of the need for good English and clear presentation in your answers.

Electronic calculators may be used.

You may lose marks if you do not show your working or if you do not use appropriate units.

Additional answer paper and graph paper should be used only if it becomes necessary to do so.

At the end of the examination, fasten all your work securely together. The number of marks is given in brackets [] at the end of each question or part question.

For Exam	iner's Use
1	
2	
Total	

This document consists of **10** printed pages and **2** blank pages.

# **BLANK PAGE**

2

### You may not need to use all of the materials provided.

- 1 In this experiment, you will investigate a pendulum with a mass fixed at each end.
  - (a) Assemble the apparatus with the nail passing through the third hole from C, as shown in Fig. 1.1.
    - Ensure that the nail is held securely in the clamp.

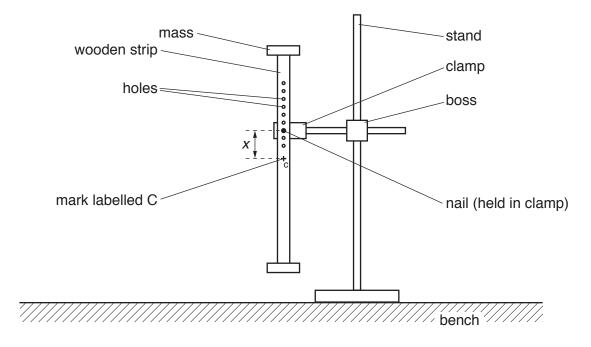


Fig. 1.1

• The distance between the nail and C is *x*, as shown in Fig. 1.1. Measure and record *x*.

- (b) Push the bottom of the strip horizontally through a distance of approximately 5 cm. Release the strip so that it oscillates.
  - Determine the period *T* of these oscillations.

*T* = ......s [2]

(c) Change *x* by positioning the nail in a different hole and repeat (b). Repeat until you have six sets of values of *x* and *T*.

Record your results in a table. Include values of  $\frac{1}{x}$  and  $T^2$  in your table.


[9]
-----

(d)	(i)	Plot a graph of $T^2$ on the y-axis against $\frac{1}{x}$ on the x-axis.	[3]
	(ii)	Draw the straight line of best fit.	[1]

(iii) Determine the gradient and *y*-intercept of this line.

gradient =	
gradient –	•••••••••••••••••••••••••••••••••••••••

*y*-intercept = .....



(e) It is suggested that the quantities *T* and *x* are related by the equation

$$T^2 = \frac{a}{x} + b$$

where *a* and *b* are constants.

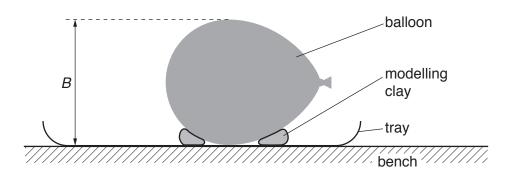
Use your answers in (d)(iii) to determine the values of *a* and *b*. Give appropriate units.

a =	 	 	 	 
b =	 	 	 	 [2]
				[4]

[Total: 20]

## You may not need to use all of the materials provided.

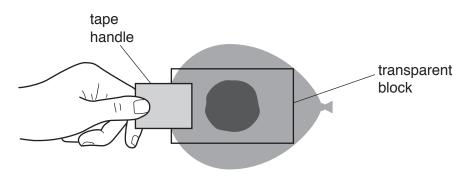
- 2 In this experiment, you will investigate the relationship between the pressure in a balloon and its diameter.
  - (a) You are provided with two partially inflated balloons. Place the larger balloon on the bench with its neck at the side, as shown in Fig. 2.1.
    - Put pieces of modelling clay around the balloon to stop it rolling, as shown in Fig. 2.1.





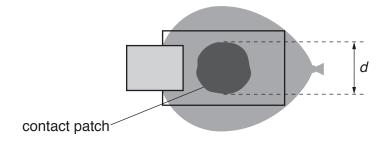
• The diameter of the balloon is *B*, as shown in Fig. 2.1. Measure and record *B*.

• Balance the transparent block on the top of the balloon, as shown viewed from above in Fig. 2.2.





• The contact patch will be visible, as shown in Fig. 2.3.





• The diameter of the contact patch is *d*, as shown in Fig. 2.3. Measure and record *d*.

(c) Estimate the percentage uncertainty in your value of *d*.

percentage uncertainty = ..... [1]

(d) Calculate the pressure *P* in the balloon using the relationship

$$P = \frac{4mg}{\pi d^2}$$

where  $g = 9.81 \text{ N kg}^{-1}$  and *m* is the mass of the transparent block written on the card.

# $P = \dots Nm^{-2}$ [2]

(e) Justify the number of significant figures you have given for your value of P.

[1]

(f) Repeat (a), (b) and (d) using the smaller partially inflated balloon.

*B* = .....

*d* = .....

 $P = \dots Nm^{-2}$ [3]

(g) It is suggested that the relationship between *B* and *P* is

$$P = \frac{k}{B}$$

where *k* is a constant.

(i) Using your data, calculate two values of *k*.

first value of <i>k</i> =	
second value of $k =$	
	[1]

(ii) Explain whether your results support the suggested relationship.

[1]

(h)	(i)	Describe four sources of uncertainty or limitations of the procedure for this experiment.
		1
		2
		3
		4
		[4]
	(ii)	Describe four improvements that could be made to this experiment. You may suggest the use of other apparatus or different procedures.
	(ii)	
	(ii)	the use of other apparatus or different procedures.
	(ii)	the use of other apparatus or different procedures.
	(ii)	the use of other apparatus or different procedures.
	(ii)	the use of other apparatus or different procedures.
	(ii)	<ul> <li>the use of other apparatus or different procedures.</li> <li>1.</li> <li>2.</li> </ul>
	(ii)	<ul> <li>the use of other apparatus or different procedures.</li> <li>1.</li> <li>2.</li> </ul>

[Total: 20]

#### **BLANK PAGE**

Permission to reproduce items where third-party owned material protected by copyright is included has been sought and cleared where possible. Every reasonable effort has been made by the publisher (UCLES) to trace copyright holders, but if any items requiring clearance have unwittingly been included, the publisher will be pleased to make amends at the earliest possible opportunity.

To avoid the issue of disclosure of answer-related information to candidates, all copyright acknowledgements are reproduced online in the Cambridge Assessment International Education Copyright Acknowledgements Booklet. This is produced for each series of examinations and is freely available to download at www.cambridgeinternational.org after the live examination series.

Cambridge Assessment International Education is part of the Cambridge Assessment Group. Cambridge Assessment is the brand name of the University of Cambridge Local Examinations Syndicate (UCLES), which itself is a department of the University of Cambridge.