Surname	
Other Names	
Centre Number	
Candidate Number	
Candidate Signature _	

AS ECONOMICS

Paper 1 The operation of markets and market failure

7135/1

Monday 14 May 2018 Morning

Time allowed: 1 hour 30 minutes

For this paper you must have:

- the insert
- a calculator.

At the top of the page, write your surname and other names, your centre number, your candidate number and add your signature.



BLANK PAGE



INSTRUCTIONS

- Use black ink or black ball-point pen. Pencil should only be used for drawing.
- Answer ALL questions in SECTION A.
- Answer EITHER Context 1 OR Context 2 in SECTION B.
- You will need to refer to the insert provided to answer SECTION B.
- You must answer the questions in the spaces provided.
 Do not write on blank pages.
- Do all rough work in this book. Cross through any work you do not want to be marked.

INFORMATION

- The maximum mark for this paper is 70.
- The marks for questions are shown in brackets.
- No deductions will be made for wrong answers.

DO NOT TURN OVER UNTIL TOLD TO DO SO



SECTION A

Answer ALL questions in this section.

Only ONE answer per question is allowed.

For each answer completely fill in the circle alongside the appropriate answer.

CORRECT METHOD



WRONG METHODS





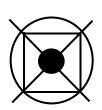




If you want to change your answer you must cross out your original answer as shown.



If you wish to return to an answer previously crossed out, ring the answer you now wish to select as shown.





0 1	The central purpose of the production of and services is to [1 mark]		
	0	A	achieve more technological innovation.
	0	В	maximise exports.
	0	С	maximise profits.
	0	D	satisfy consumer wants.



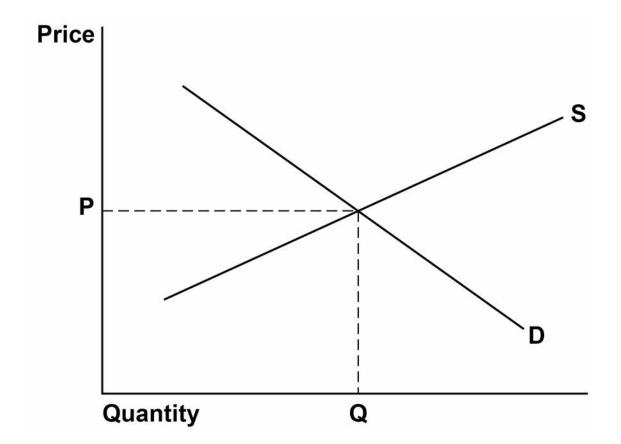
0 2	In an economy, competitive firms supply electricity that is generated using coal-fired power stations.			
		sing	vernment tries to reduce pollution by an indirect tax on the firms, this would	
	0	A	shift the market demand curve to the left.	
	0	В	shift the market demand curve to the right.	
	0	С	shift the market supply curve to the left.	
		D	shift the market supply curve to the right.	



[0 3]	used by car drivers in an economy is estimated to be -0.2.	
	Which one of the following is the most likely reason for the low PED? [1 mark]	
	A A tax on petrol	
	B Cycle lanes on many roads	
	C Few bus and rail services	
	D Low household incomes	



0 4 The diagram below shows the demand curve (D) and the supply curve (S) in the market for tomatoes.





Which one of the following would result in a higher quantity consumed and a lower price charged for tomatoes? [1 mark]

0	A	A fall in the price of the fertiliser used to grow tomatoes
0	В	A hot summer causes consumers to eat more tomato salad
0	С	The minimum wage for farm workers is increased
0	D	The price of cucumbers falls



0 5	Ben owns a small business that makes
	hand-made guitars.

One year he sells 160 guitars, his total revenue is £78 400, and his total costs are £59 200.

The average profit that Ben earns on each guitar is

[1 mark]

\bigcirc	A	£120
	•	

() C £490





0 6	Which one of the following is most likely to reduce the benefits of specialisation? [1 mark]		
	0	Α	A reduction in government regulations
	0	В	An increase in competition
	0	С	Taxes on pollution
	0	D	Trade conducted by bartering



0 7	Smoking cigarettes generates negative consumption externalities.			
	This r [1 ma		ns that	
	0	A	the private benefit from smoking includes the consumption externalities.	
	0	В	the social benefit from smoking is less than the private benefit.	
	0	С	the social benefit from smoking is negative.	
		D	the social optimum level of smoking is zero.	



8 0	Which one of the following is an example of the economic resource capital? [1 mark]		
		A	A bank loan to a small business
	0	В	A scientific research laboratory
	0	С	Government subsidies for wind power
	0	D	Money in a savings account



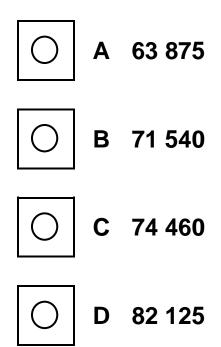
0 9	Training provided by firms in a free market economy may be underprovided because sor of the benefits from training may be captured other firms when the workers change jobs. Which one of the following best describes this situation? [1 mark]		
	0	A	A negative production externality and a missing market
	0	В	A negative production externality and partial market failure
	0	С	A positive production externality and a missing market
		D	A positive production externality and



1 0	The income elasticity of demand for baked beans
	is -0.4.

Weekly sales of baked beans are 73 000 tins.

If household incomes fall by 5%, then the new weekly sales of baked bean tins would be [1 mark]





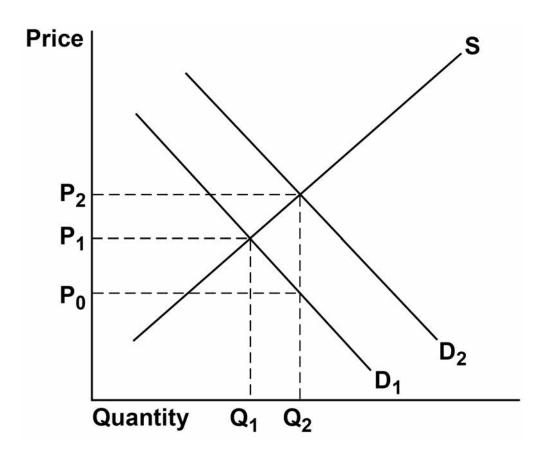
1 1	differ	There is a large increase in the number of different models of bicycles produced by the bicycle industry.		
		The most likely impact of this would be [1 mark]		
	0	A	a decrease in advertising expenditure by bicycle firms.	
	0	В	a fall in the price elasticity of demand for any one model of bicycle.	
	0	С	an increase in barriers to entry to the bicycle industry.	
		D	an increase in productivity of	



BLANK PAGE

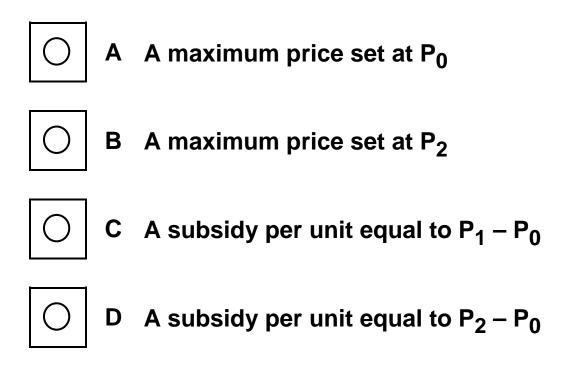


1 2 In the following diagram D₁ shows the market demand for smoke alarms when consumers have imperfect information about the benefits of installing a smoke alarm. If consumers had full information, the market demand for smoke alarms would be D₂.





Which one of the following policies is most likely to ensure that consumption and production of smoke alarms are at the social optimum level? [1 mark]





1 3	In an economy hit by a recession, the owner of a small firm decides to continue to operate despite making losses.			
	This decision suggests that [1 mark]			
	0	A	firms may have objectives other than profit maximisation.	
	0	В	monopoly power is widespread in the economy.	
	0	С	some small firms produce merit goods.	
		D	the firm's average revenue is greater than its average cost.	



1 4 The table below shows the relationship between a firm's output and its production costs.

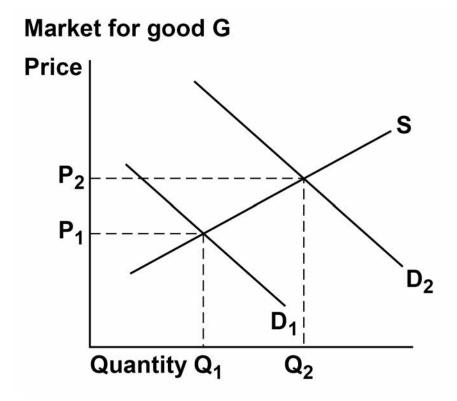
Output	Average variable costs (£)	Average total costs (£)
10	50	80
20	40	55
30	35	45

When the firm increases its output from [1 mark]

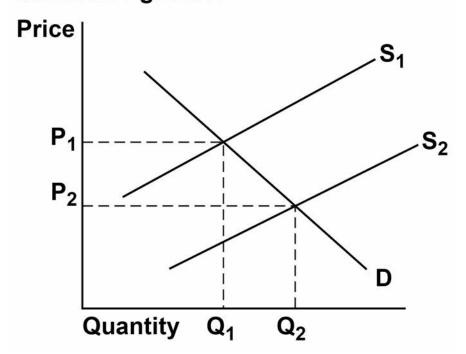
0	Α	10 to 20 units, average fixed costs do not change.
0	В	10 to 20 units, average fixed costs fall by £15.
0	С	20 to 30 units, average fixed costs fall by £10.
0	D	20 to 30 units, average fixed costs fall



1 5 The diagrams below show the impact of an increase in demand for good G and the resulting change in the related market for good H.

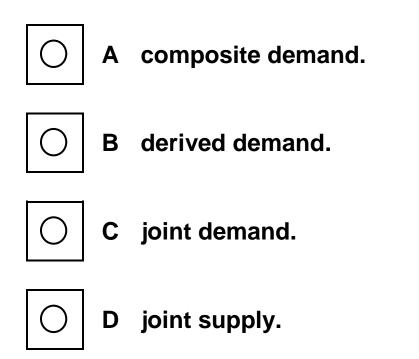


Market for good H





These changes imply that goods G and H are in [1 mark]





1 6			ne of the following statements about the on of income must be correct? [1 mark]
	0	A	An unequal distribution of income has to be inequitable
	0	В	'The distribution of income is equitable' is a positive statement
	0	С	The distribution of income is equitable when everyone has the same income
	0	D	Whether the distribution of income is equitable is a value judgement



1 7	Which one of the following would generate a short-run disequilibrium with excess supply in the market for Cornish pasties? [1 mark]		
	0	A	A minimum price for Cornish pasties is set above the current market price
	0	В	Higher meat prices increase the cost of producing Cornish pasties
	0	С	More advertising increases the demand for Cornish pasties
		D	The government levies a new indirect tax on Cornish pasties



One way to allocate road space in a congested city would be to charge drivers to use the roads.

One reason why this policy is likely to result in a more efficient allocation of resources is because [1 mark]

A incentives to build new roads would be higher.

B only higher income drivers would choose to use the roads.

C road use would be rationed to drivers who benefit from it the most.

D the government would raise a large

amount of revenue from drivers.



1 9	Firms in an industry with a high concentration ratio will typically experience [1 mark]
	A a large amount of competition.
	B a large degree of monopoly power.
	C few economies of scale.
	D low prices and profits.



20	wareł	Online clothes retailers invest in new warehouses to enable them to hold larger stocks of clothes.		
	Other things remaining the same, this is most likely to result in [1 mark]			
	0	A	a higher price elasticity of supply of clothes sold online.	
		В	an increase in demand for clothes sold online.	
	0	С	diseconomies of scale in the online clothes industry.	
		D	lower barriers to entry to the online clothes industry.	20



BLANK PAGE



SECTION B

Look at the insert and choose to answer EITHER Context 1 OR Context 2.

Answer EITHER Questions 21 to 26 on pages 31 to 53 of this answer booklet.

OR

Questions 27 to 32 on pages 54 to 75 of this answer booklet.

There is a total of 50 marks for either Context.

Shade the circle below to indicate which context you have answered.





CORRECT METHOD



WRONG METHODS











F	П	ΓĿ	41	D
ᆮ		Г	11	◥

CONTEXT 1

Total for this Context: 50 marks

LIBRARIES

Use the insert provided to study QUESTIONS 21 to 26 and EXTRACTS A, B and C, and then answer the questions in the spaces which follow.

2 1	Define 'public good' EXTRACT C (line 30). [3 marks]



2 2	EXTRACT C (lines 19–21) states: 'A relatively small amount was spent on libraries in England in 2014/15.'
	If the population of England in 2014/15 was 54.5 million, calculate, to the nearest pound, the amount spent on libraries per person. [4 marks]



-		
-		



2 3	Use EXTRACT A to identify TWO significant points of comparison between the percentage of people aged 16–24 and those aged 75+ who visited a library in England over the period shown. [4 marks]			
	Comparison 1			




Comparison 2						
-						



A local authority has a limited sum of money to spend on two services, libraries and other local government services.

Draw a production possibility diagram showing the potential provision of these two services AND assuming resources are fully employed, label a point X where no resources are used for libraries. [4 marks]





BLANK PAGE



2 5	EXTRACT B (lines 3–5) states: 'a recent survey found that only a third of adults had used a library in the previous year, a significant fall since data collection began in 2005.'
	Explain TWO reasons why the demand for library services has fallen. [10 marks]



_	



î-		





-	
-	
-	
-	



2 6	EXTRACT C (lines 16–17) states: 'Faced with funding cuts, local authorities have to make difficult choices'.
	Use the extracts and your knowledge of economics to assess whether local authorities should continue to provide public libraries. [25 marks]



î-		





·		
-		
-		



_	



î-		



_	



·		
-		
-		



-	





_
_
_
_
_
_
_
_
_
_
_
_
_
_
_
50



Do NOT	answer CONTEXT 2 if you have answered
CONTEX	-
OR	
CONTEX	(T 2
Total for	this context: 50 marks
AGRICU	LTURE
and EXT	insert provided to study QUESTIONS 27 to 32 RACTS D, E and F, and then answer the in the spaces which follow.
2 7	Define 'minimum price' EXTRACT E (line 10). [3 marks]



2 8	EXTRACT E (lines 14–15) states: 'One prediction was that 20% of dairy farms would close in 2016.'
	If there were 9633 dairy farms in England and Wales in January 2016, calculate, to the nearest whole number, how many dairy farms there would be in January 2017 if the prediction for the percentage of dairy farms closing in 2016 is correct. [4 marks]



2 9	Use EXTRACT D to identify TWO significant points of comparison between the changes in employment and output in agriculture, forestry and fishing in the UK over the period shown. [4 marks]
	Comparison 1



Comparison 2			




3 0

Agricultural production can be divided into genetically modified (GM) food and non-GM food.

On the opposite page, draw a production possibility diagram showing the production of genetically modified (GM) food and non-GM food AND, on the same diagram, draw a new production possibility curve to show the effect of increased productivity in GM food but no change in non-GM food. [4 marks]







3 1	EXTRACT F (line 4) states: 'Dairy prices are expected to rise in 2017'.
	Explain TWO factors that could increase the price of milk. [10 marks]





•		





î-		



3 2	Extract F (lines 31–33) states: 'Should the UK government take an active role in agriculture, and if so, what policies should it implement?'
	Use the extracts and your knowledge of economics to assess to what extent, if at all, the UK government should intervene in the agricultural sector. [25 marks]



-		
-		



-	
-	
-	
-	





-	
-	
-	
-	



-		
-		





-		







	_
	_
	_
	_
	_
-	_
	_
	_
	_
	_
	_
	_
	-
	50

END OF QUESTIONS



There are no questions printed on this page

For Examiner's Use	
Question	Mark
Section A	
Section B	
TOTAL	

Copyright information

For confidentiality purposes, from the November 2015 examination series, acknowledgements of third party copyright material will be published in a separate booklet rather than including them on the examination paper or support materials. This booklet is published after each examination series and is available for free download from www.aqa.org.uk after the live examination series.

Permission to reproduce all copyright material has been applied for. In some cases, efforts to contact copyright-holders may have been unsuccessful and AQA will be happy to rectify any omissions of acknowledgements. If you have any queries please contact the Copyright Team, AQA, Stag Hill House, Guildford, GU2 7XJ.

Copyright © 2018 AQA and its licensors. All rights reserved.

IB/M/Jun18/IK/7135/1/E2

