



Cambridge Assessment International Education

Cambridge International General Certificate of Secondary Education (9–1)

CANDIDATE NAME			
CENTRE NUMBER		CANDIDATE NUMBER	
CHEMISTRY			0971/61
Paper 6 Alternative to Practical			May/June 2019
			1 hour
Candidates ans	wer on the Question Paper.		

READ THESE INSTRUCTIONS FIRST

No Additional Materials are required.

Write your centre number, candidate number and name on all the work you hand in.

Write in dark blue or black pen.

You may use an HB pencil for any diagrams or graphs.

Do not use staples, paper clips, glue or correction fluid.

DO **NOT** WRITE IN ANY BARCODES.

Answer all questions.

Electronic calculators may be used.

You may lose marks if you do not show your working or if you do not use appropriate units.

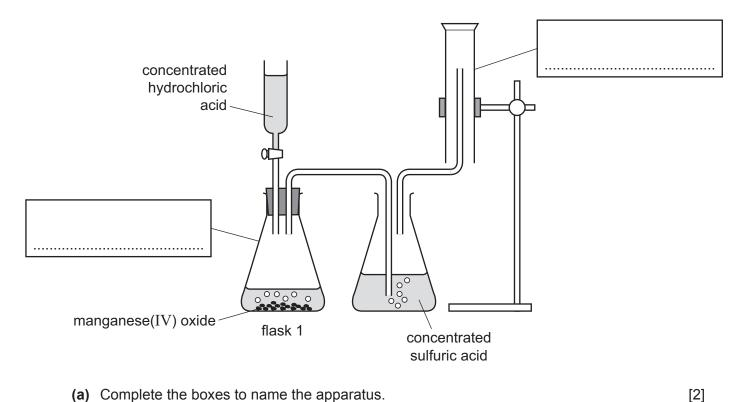
At the end of the examination, fasten all your work securely together.

The number of marks is given in brackets [] at the end of each question or part question.





The diagram shows the apparatus a student used to prepare a dry sample of chlorine gas. Chlorine 1 is more dense than air.



(a) Complete the boxes to name the apparatus.

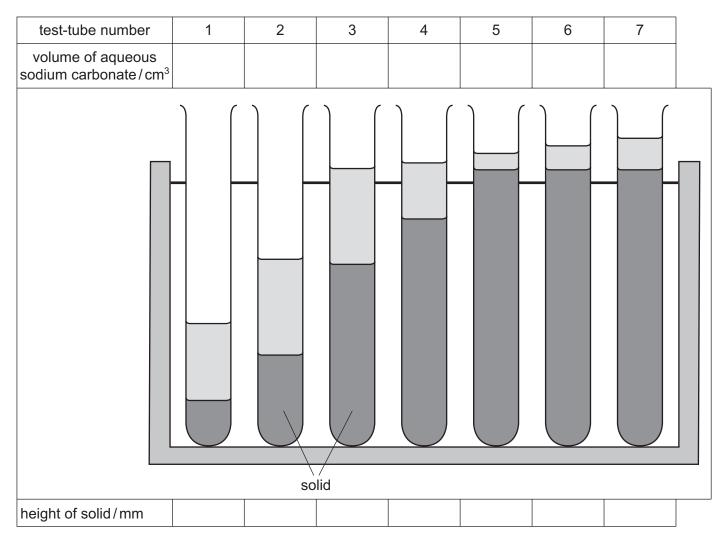
(b)	Use the diagram to identify two mistakes the student made.
	1
	2
	[2]
(c)	Suggest one reason why the gas produced in flask 1 is passed through concentrated sulfuric acid.
	[1]
(d)	Describe a test for chlorine.
	test
	observations[2]
(e)	Suggest why this experiment is done in a fume cupboard.
	[1]

[Total: 8]

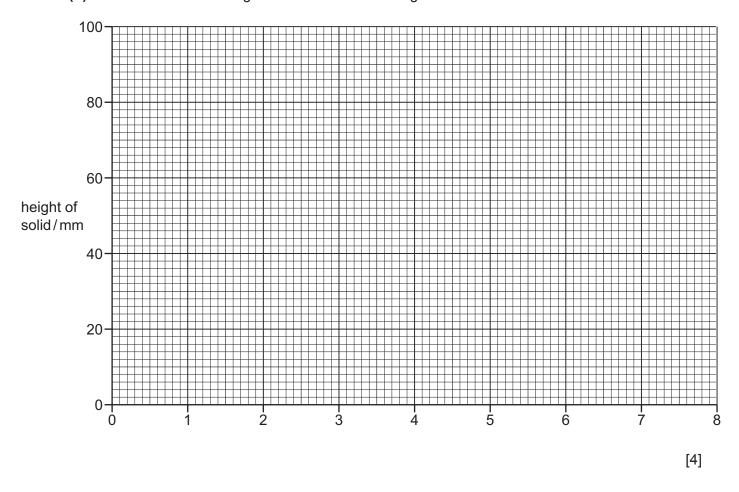
- 2 A student investigated the reaction between aqueous sodium carbonate and aqueous barium nitrate.
 - A burette was filled with aqueous sodium carbonate.
 - Seven test-tubes were labelled 1, 2, 3, 4, 5, 6 and 7.
 - A measuring cylinder was used to pour 6 cm³ of aqueous barium nitrate into each of the seven test-tubes in a test-tube rack.
 - 1.0 cm³ of aqueous sodium carbonate was added from the burette to test-tube 1.
 - 2.0 cm³ of aqueous sodium carbonate was added from the burette to test-tube 2.
 - 4.0 cm³ of aqueous sodium carbonate was added from the burette to test-tube 3.
 - 5.0 cm³ of aqueous sodium carbonate was added from the burette to test-tube 4.
 - 6.0 cm³ of aqueous sodium carbonate was added from the burette to test-tube 5.
 - 7.0 cm³ of aqueous sodium carbonate was added from the burette to test-tube 6.
 - 8.0 cm³ of aqueous sodium carbonate was added from the burette to test-tube 7.

A glass rod was used to stir the contents of each of the test-tubes. The contents of the test-tubes were left to stand until the solid formed had settled. A ruler was used to measure the height of the solid formed in each test-tube.

(a) Use a ruler to measure the heights of the solid formed in each test-tube shown in the diagram. Record the heights of the solid formed in the table and complete the table.



(b) Plot the results on the grid. Draw **two** intersecting lines of best fit. Label the *x*-axis.



(c) From your graph, deduce the height of the solid formed when 3.0 cm³ of aqueous sodium carbonate is added to 6 cm³ of aqueous barium nitrate.

Show clearly on the grid how you worked out your answer.

m	nm [2]

(d) Describe the trend in the heights of the solids formed in test-tubes 1–7.

.....

(e)	Predict what would happen if the experiment were continued using three further test-tubes each containing 6 cm³ of aqueous barium nitrate and separately adding 9.0 cm³, 10.0 cm³ and 11.0 cm³ of aqueous sodium carbonate to each one. Explain your answer.
	[2]
(f)	Suggest one change to the apparatus used which could be made to obtain more accurate results.
	[1]
(g)	Suggest a different method to measure the amount of solid formed during the experiment.
	[3]
(h)	Suggest how the reliability of the results could be checked.
	[1]
	[Total: 18]

3		substances, solution F and solid G , were analysed. Solution F was dilute hydrochloric acid. ts were done on solution F and solid G .
	tes	ts on solution F
	Cor	mplete the expected observations.
	Sol	ution F was divided into four equal portions in four test-tubes.
	(a)	The pH of the first portion of solution F was tested.
		pH = [1]
	(b)	Magnesium ribbon was added to the second portion of solution ${\bf F}.$ The gas produced was tested.
		observations
		[3]
	(c)	Dilute nitric acid and aqueous silver nitrate were added to the third portion of solution F .
		observations[1]

(d) Dilute nitric acid and aqueous barium nitrate were added to the fourth portion of solution F.

tests on solid G

Some of the tests and observations are shown.

tests on solid G	observations	
The appearance of solid G was studied.	white solid	
test 1 Dilute hydrochloric acid was added to solid G . The gas produced was tested. The solution formed was divided into two portions for test 2.	rapid effervescence limewater turned milky	
An excess of aqueous sodium hydroxide was added to the first portion of the solution from test 1. An excess of aqueous ammonia was added to the second portion of the solution from test 1.	white precipitate formed which was insoluble in excess no precipitate formed	

(e)	Identify solid G .					
	[2]					
	[Total: 8]					

- 4 Steel nails rust in the presence of air and water. Plan an investigation to:
 - show that coating steel nails with paint helps to protect the nails from rusting
 - show that coating steel nails with zinc helps to protect the nails from rusting
 - determine which coating is more effective at protecting steel nails from rusting.

You are provided with:

	uncoated	-41	!! -
•	IIDCOSTOC	CTAAL	กวแต
•	uncoarea	31551	110115

- steel nails coated with paint
- steel nails coated with zinc
- common laboratory apparatus.

 	 	 	[6]

Permission to reproduce items where third-party owned material protected by copyright is included has been sought and cleared where possible. Every reasonable effort has been made by the publisher (UCLES) to trace copyright holders, but if any items requiring clearance have unwittingly been included, the publisher will be pleased to make amends at the earliest possible opportunity.

To avoid the issue of disclosure of answer-related information to candidates, all copyright acknowledgements are reproduced online in the Cambridge Assessment International Education Copyright Acknowledgements Booklet. This is produced for each series of examinations and is freely available to download at www.cambridgeinternational.org after the live examination series.

Cambridge Assessment International Education is part of the Cambridge Assessment Group. Cambridge Assessment is the brand name of the University of Cambridge Local Examinations Syndicate (UCLES), which itself is a department of the University of Cambridge.